



Eurex Clearing C7

C7 User Entitlement Guide

Document Version C7 Release 9.1

- Simulation: valid from 29 March 2023
- Production: valid from 22 May 2023





Change History

| Date | Release | Change |
|------------------|---------|--|
| 07 December 2020 | 7.0 | Updates for C7 Release 7.0 |
| | 7.0.1 | No update for C7 Release 7.0.1 |
| 25 January 2021 | 7.1 | No update for C7 Release 7.1 |
| 31 May 2021 | 8.0 | Privilege B003MOD supports Four-Eye processing |
| 10 August 2021 | 8.0 | Privilege G025INQ Collateral Security Inquire is added into roles Collateral Manager and Collateral Manager View Only |
| 02 February 2022 | 8.1 | No update for C7 Release 8.1 |
| 17 April 2022 | 9.0 | Introduction of privileges for Value Based Average Pricing and description change for privilege B006INQ. |
| 05 December 2022 | 9.1 | No update for C7 Release 9.1, only changes on introduction of privileges for Value Based Average Pricing are still valid |

EUREX



© Eurex 2022

Deutsche Börse AG ("DBAG"), Clearstream Banking AG ("Clearstream"), Eurex Frankfurt AG ("Eurex"), Eurex Clearing AG ("Eurex Clearing"), Eurex Securities Transactions Services GmbH ("Eurex STS") and Eurex Repo GmbH ("Eurex Repo") are corporate entities and are registered under German law. Eurex Global Derivatives AG is a corporate entity and is registered under Swiss law. Clearstream Banking S.A. is a corporate entity and is registered under Luxembourg law. Eurex Frankfurt AG is the administrating and operating institution of Eurex Deutschland. Eurex Deutschland is in the following also referred to as the "Eurex Exchange".

All intellectual property, proprietary and other rights and interests in this publication and the subject matter hereof (other than certain trademarks and service marks listed below) are owned by DBAG or its affiliates and subsidiaries or used under authorization by their respective owners, including, without limitation, all patent, registered design, copyright, trademark and service mark rights. While reasonable care has been taken in the preparation of this publication to provide details that are accurate and not misleading at the time of publication DBAG, Clearstream, Eurex, Eurex Clearing, Eurex Repo as well as the Eurex Exchange and their respective subsidiaries, servants and agents (a) do not make any representations or warranties regarding the information contained herein, whether express or implied, including without limitation any implied warranty of merchantability or fitness for a particular purpose or any warranty with respect to the accuracy, correctness, quality, completeness or timeliness of such information, and (b) shall not be responsible or liable for any third party's use of any information contained herein under any circumstances, including, without limitation, in connection with actual trading or otherwise or for any errors or omissions contained in this publication.

This publication is published for information purposes only and shall not constitute investment advice respectively does not constitute an offer, solicitation or recommendation to acquire or dispose of any investment or to engage in any other transaction. This publication is not intended for solicitation purposes but only for use as general information. All descriptions, examples and calculations contained in this publication are for illustrative purposes only.

Eurex and Eurex Clearing offer services directly to members of the Eurex Exchange respectively to clearing members of Eurex Clearing. Those who desire to trade any products available on the Eurex market or who desire to offer and sell any such products to others or who desire to possess a clearing license of Eurex Clearing in order to participate in the clearing process provided by Eurex Clearing, should consider legal and regulatory requirements of those jurisdictions relevant to them, as well as the risks associated with such products, before doing so.

Only Eurex derivatives that are CFTC-approved may be traded via direct access in the United States or by United States persons. A complete, up-to-date list of Eurex derivatives that are CFTC-approved is available at: https://www.eurex.com/ex-en/rules-regs/eurex-derivatives-us/direct-market-access-from-the-us.

In addition, Eurex representatives and participants may familiarize U.S. Qualified Institutional Buyers (QIBs) and broker-dealers with certain eligible Eurex equity options and equity index options pursuant to the terms of the SEC's July 1, 2013 Class No-Action Relief. A complete, up-to-date list of Eurex options that are eligible under the SEC Class No-Action Relief is available at: https://www.eurex.com/ex-en/rules-regs/eurex-derivatives-us/eurex-options-in-the-us-for-eligible-customers. Lastly, U.S. QIBs and broker-dealers trading on behalf of QIBs may trade certain

single-security futures and narrow-based security index futures subject to terms and conditions of the SEC's Exchange Act Release No. 60,194 (June 30, 2009), 74 Fed. Reg. 32,200 (July 7, 2009) and the CFTC's Division of Clearing and Intermediary Oversight Advisory Concerning the Offer and Sale of Foreign Security Futures Products to Customers Located in the United States (June 8, 2010).

Trademarks and Service Marks

Buxl®, DAX®, DivDAX®, eb.rexx®, Eurex®, Eurex Repo®, Strategy Wizard, Euro GC®, FDAX®, FTSE 100, FWB®, GC Pooling®,,GCPI®, MDAX®, ODAX®, SDAX®, TecDAX®, USD GC Pooling®, VDAX®, VDAX-NEW® and Xetra® are registered trademarks of DBAG or its affiliates and subsidiaries. All MSCI indexes are service marks and the exclusive property of MSCI Barra. ATX®, ATX® five, CECE® and RDX® are registered trademarks of Vienna Stock Exchange AG. IPD® UK Quarterly Indexes are registered trademarks of Investment Property Databank Ltd. IPD and have been licensed for the use by Eurex for derivatives. SLI®, SMI® and SMIM® are registered trademarks of SIX Swiss Exchange AG. The STOXX® indexes, the data included therein and the trademarks used in the index names are the intellectual property of STOXX Limited and/or its licensors. Eurex derivatives based on the STOXX® indexes are in no way sponsored, endorsed, sold or promoted by STOXX and its licensors and neither STOXX nor its licensors shall have any liability with respect thereto. PCS® and Property Claim Services® are registered trademarks of ISO Services, Inc. Korea Exchange, KRX, KOSPI and KOSPI 200 are registered trademarks of Korea Exchange Inc. The names of other companies and third-party products may be trademarks or service marks of their respective owners.

FTSE® is a trade mark of the London Stock Exchange Group companies and is used by FTSE International Limited ("FTSE") under license. All rights in the FTSE®100 Index (the "Index") vest in FTSE or its licensors. Neither FTSE nor any of their affiliates or licensors (a) assumes any liability, losses, damages, expenses or obligations in connection with any derivative product based on the Index; or (b) accepts any liability for any errors or omissions, fitness for a particular purpose or the results to be obtained from the use of the Index or related data. No party may rely on the Index or related data contained in this communication which Index and data is owned by FTSE or their affiliates. No use or distribution of the Index is permitted without FTSE's express written consent. FTSE does not promote, sponsor or endorse the content of this communication nor any financial or derivative product that it relates to.

PRIIPs: Eurex Deutschland qualifies as manufacturer of packaged retail and insurance-based investment products (PRIIPs) under Regulation (EU) No 1286/2014 on key information documents for packaged retail and insurance-based investment products (PRIIPs Regulation), and provides key information documents (KIDs) covering PRIIPs traded on Eurex Deutschland on its website under the following link: https://www.eurex.com/ex-en/rules-regs/priips-kids.

In addition, according to Art. 14(1) PRIIPs Regulation the person advising on, or selling, a PRIIP shall provide the KID to retail investors free of charge.

Table of Contents

| 1. | Introduction | 5 |
|-----|------------------------------------|---|
| 2. | User Maintenance | 6 |
| 2.1 | User Creation | 6 |
| 2.2 | User Deletion | 6 |
| 3. | Entitlement | 7 |
| 3.1 | Basic Components | 7 |
| 3.2 | General Processing and Maintenance | |
| 3.3 | Privilege Description | |
| 3.4 | Privilege Role Assignment | |

Introduction

1. Introduction

This document provides detailed description of the C7 Entitlement system. In case you need support with any of the topics described in this document, please get in contact with your Key Account Manager.

In context of this document Market Participant is used to cover DC Market Participant and Indirect Client Market Participant. Basic DC with System Access is referenced as Basic DC with System Access and Basic DC is used for Basic DC with Member ID.

User Maintenance

2. User Maintenance

Clearing Members, Market Participants and Basic DCs with System Access are allowed to create and delete their own users directly via the C7 Clearing GUI in C7 Entitlement system.

User assigned with privilege A002UPD is allowed to create new users and delete already existing users.

2.1 User Creation

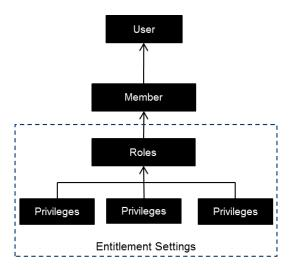
Newly created user is immediately available for entitlement maintenance (e.g. role assignment). The only mandatory attribute for user creation is a user login name. The user login name of newly created user must be unique and have exactly 11 characters. Member is not allowed to have two active users with the same user login name. User creation supports Four-Eye principle.

2.2 User Deletion

User deletion has immediate impact. After deletion, user will not be able to perform any activities anymore. User login name of deleted user is not blocked and can be used again for newly created user. User deletion supports Four-Eye principle.

3. Entitlement

Entitlement is a mechanism to grant access to Members and their users to use functionalities such as transaction and position management or collateral management in the C7 system. The entitlement model uses roles as a basis. The roles will be assigned to a Member; the Member's Service Administrator can then assign the roles to the respective users. The roles contain privileges. Every privilege defines access to a specific activity (e.g., 'Add Give-Up'). A request entered by a user can only be processed if the corresponding privilege is assigned for the user.



The following sections provide an overview entitlement:

- the basic entitlement components (see section 3.1)
- the general processing (see section 3.2)
- the privilege description (see section 3.3)
- the privilege to role assignment (see section 3.4)

3.1 Basic Components

3.1.1 Roles

Roles contain a set of privileges, each defined with an entitlement level. Roles can be defined by Eurex Clearing only. Roles have been introduced to allow an easier way to assign a group of activities (Privileges) to a certain Member or user. Roles are assigned to Members by Eurex Clearing. Service Administrators of the Member can then assign them to their users. During the assignment to users those pre-defined entitlement settings can be modified.

The following rules apply with regards to roles:

- Roles are independent of each other.
- Roles are not mutually exclusive. Multiple roles can contain the same privilege.
- Single privileges cannot be assigned to users, but only as part of a role. Roles cannot be assigned to a user if they are not assigned to its Member.
- Roles containing common privilege(s) can be assigned to a Member. When roles containing common privileges are assigned to a Member the higher entitlement level determines the maximum rights at the Member level.
- All roles assigned to a user have to be mutually exclusive. It means no two roles being assigned to a user should contain a common privilege between them. If assigning of role doesn't fulfill the above condition the action will be rejected by the system.

3.1.1.1 List of Roles

Following roles are defined in the system.

Position and Transaction Manager - PTM

| Role Description | Role Details |
|-------------------------------------|--|
| Position and Transaction Manager | The role enables a user to perform position and transaction management related activities. For Position and Transaction manager this role reflects the maximum entitlement settings which can be assigned. |
| | 'Position and Transaction Manager' role can be assigned to users of Clearing Members, Market Participants and DCs with System Access. This role cannot be assigned together with 'Position and Transaction Manager View Only' role because of conflicting privileges. |

Position and Transaction Manager View Only – View PTM

| Role Description | Role Details |
|---|---|
| Position and Transaction Manager View Only | The role provides read only access to Position and Transaction Management (e.g., 'Clearing Transaction Inquire') related activities. A user given this role will have only inquiry privileges. |
| | 'Position and Transaction Manager View Only' role can be assigned to users of Clearing Members, Market Participants and DCs with System Access. This role cannot be assigned together with 'Position and Transaction Manager' role because of conflicting privileges |

Clearing Manager - CMA

| Role Description | Role Details |
|------------------|--|
| Clearing Manager | This role enables a user to perform clearing related activities (e.g., 'Notification Manage'). |
| | 'Clearing Manager' role can only be assigned to users of Clearing Members. This role cannot be assigned together with 'Clearing Manager View Only' role because of conflicting privileges |

Clearing Manager View Only – View CMA

| Role Description | Role Details |
|------------------|--------------|
|------------------|--------------|

| Clearing Manager View Only | This role provides read only access to clearing member exclusive activities (e.g., 'Notification Inquire'). A user given this role will have only inquiry privileges. |
|-------------------------------|--|
| | 'Clearing Manager View Only' role can only be assigned to users of Clearing Members. This role cannot be assigned together with 'Clearing Manager' role because of conflicting privileges |

Service Administrator - ADM

| Role Description | Role Details |
|-----------------------|---|
| Service Administrator | This role enables a user to perform administration activities (e.g., 'Internal User Entitlement Update'). |
| | 'Service Administrator' role can be assigned to users of Clearing Members, Market Participants and DCs with System Access. This role cannot be assigned together with 'Service Administrator View Only'' role because of conflicting privileges |

Service Administrator View Only - View ADM

| Role Description | Role Details |
|------------------------------------|---|
| Service Administrator View Only | This role provides read only access to administration activities (e.g., 'Internal User Entitlement Inquire'). |
| | 'Service Administrator View Only' role can be assigned to users of Clearing Members, Market Participants and DCs with System Access. This role cannot be assigned together with 'Service Administrator' role because of conflicting privileges. |

Collateral Manager - CMS

| Role Description | Role Details |
|--------------------|--|
| Collateral Manager | This role enables a user to perform collateral management activities (e.g., 'Cash Deposit') |
| | 'Collateral Manager' role can be assigned to users of collateral pool owners and sponsors. This role cannot be assigned together with 'Collateral Manager View' role because of conflicting privileges. |

Collateral Manager View Only – View CMS

| Role Description | Role Details |
|---------------------------------|---|
| Collateral Manager View Only | This role provides read only access to collateral management activities (e.g., 'Collateral Position and Transaction Inquire') |
| | 'Collateral Manager View Only' role can be assigned to users of collateral pool owners and sponsors. This role cannot be assigned together with 'Collateral Manager' role because of conflicting privileges. |

Collateral Approval Manager - CAM

| Role Description | Role Details |
|--------------------------------|--|
| Collateral Approval Manager | This role enables a user to perform collateral management activities exclusive for collateral pool sponsors (e.g., 'Cash Deposit Approve') |
| | 'Collateral Approval Manager' role can be assigned to users of collateral pool sponsors. It is recommended to assign this role together with 'Collateral Manager' role. This role cannot be assigned together with 'Permanent Cash Balance Manager' role because of conflicting privileges. |

Permanent Cash Balance Manager - PCBM

| Role Description | Role Details |
|-----------------------------------|--|
| Permanent Cash Balance Manager | This role enables a user to perform maintenance of permanent cash balance. |
| | 'Permanent Cash Balance Manager' role can be assigned to users of collateral pool sponsors. This role is conflicting with 'Collateral Approval Manager' role because of conflicting privileges. |
| | It is recommended to assign this role together with 'Collateral Manager View Only' role or with 'Collateral Manager' role. |

LSOC Collateral Transfer Manager - LCTM

| Role Description | Role Details |
|-------------------------------------|---|
| LSOC Collateral Transfer Manager | This role enables a user to perform collateral transfers between collateral master pool and collateral sub-pools. |

'LSOC Collateral Manager' role can be assigned to users of collateral pool sponsors.

It is recommended to assign this role together with 'Collateral Manager View Only' role or with 'Collateral Manager' role.

Risk Protection Manager - RPM

| Role Description | Role Details |
|-------------------------|--|
| Risk Protection Manager | This role enables a user to perform maintenance of net position limits. |
| | 'Risk Protection Manager' role can be assigned to users of Clearing Members, Market Participants and DCs with System Access. This role can be assigned together with all roles, because there are no conflicting privileges. |

Risk Manager - RM

| Role Description | Role Details |
|------------------|---|
| Risk Manager | This role enables a user to perform maintenance of risk limits and to use of stop/release button. |
| | 'Risk Manager' role can be assigned to users of Clearing Members. This role cannot be assigned together with 'Risk Limit Manager' and 'Risk Manager View Only' roles because of conflicting privileges |

Risk Limit Manager - RLM

| Role Description | Role Details |
|--------------------|--|
| Risk Limit Manager | This role enables a user to perform maintenance of risk limits. |
| | 'Risk Limit Manager' role can be assigned to users of Clearing Members, Market Participants and DCs with System Access. This role cannot be assigned together with 'Risk Manager' and 'Risk Manager View Only' roles because of conflicting privileges |

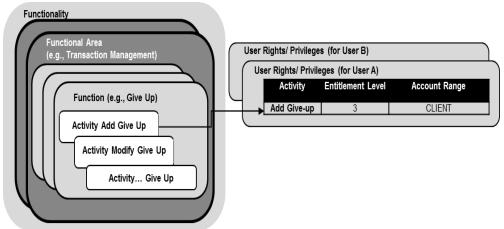
Risk Manager View Only – View RM

| Role Description | Role Details |
|--------------------|---|
| Risk Limit Manager | This role provides read only access to data related to risk protection e.g., risk limits. |

'Risk Manager View Only' role can be assigned to users of Clearing Members, Market Participants and DCs with System Access. This role cannot be assigned together with 'Risk Manager' and 'Risk Limit Manager' roles because of conflicting privileges

3.1.2 Privileges

Privileges correspond to activities (e.g., "Add Give-up") that can be performed in the system. They are assigned via roles to users. A user can only perform activities if corresponding privilege is assigned to him.



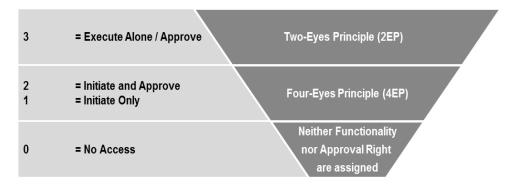
The below table and the following subsections describe some of important fields associated with each of the privileges.

| Privilege Id | Description | | Account Range | Туре |
|--------------|-------------|---|------------------|----------------------|
| D004ADD | Add Give-up | 3 | CLIENT | Account Dependent |

3.1.2.1 Entitlement Level

"Entitlement Level" field defines if a certain activity can be performed with or without the approval of a second user i.e., if a four-eye check is required or not. It also defines if the user has the right to approve any pending four-eye request.

The following four "Entitlement Levels" are available in the system.



| C7 | lleer | Entit | lemen | t Guide |
|----|-------|-------|-------|---------|

3.1.2.2 Types of privileges

Three types of privileges are defined in the system. These types are based on the various activities that can be performed.

- <u>Base Privileges</u>: This type of privilege represents the basic rights that are required for accessing the system. They are assigned automatically to a user and cannot be restricted. Examples for such "Base Privileges" are "Login/ Logoff".
- <u>Account Dependent Privileges</u>: This type of privilege allows the users to perform a certain activity (for e.g.: "Add Give-up") for a specific account such as "A42" or a set of accounts such as "ALL", "CLIENT" or "HOUSE".
- <u>Account Independent Privileges</u>: This type of privilege allows the users to perform a certain activity across the system and is not restricted to a certain account or set of accounts. Examples for such "Account Independent Privileges" are "Inquiry Give-up" or all privileges connected with collateral management.

3.1.2.3 Account Range

"Account Range" field specifies a single account or a list of accounts on which a user can perform a certain activity. This field is only applicable to account dependent privileges.

For the initial step the following pre-configured standard list of accounts with main accounts (CLIENT, HOUSE, ALL) as start account can be used.

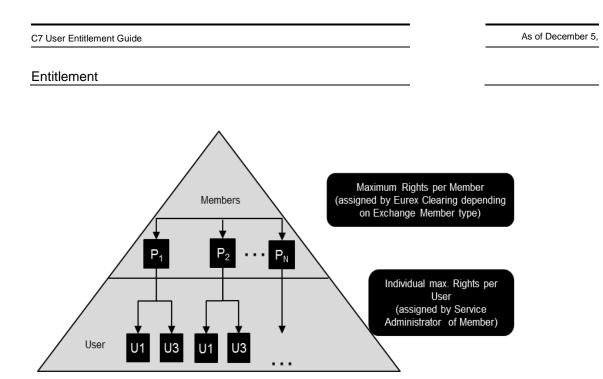
- ALL: All accounts beneath House and Client accounts.
- HOUSE: All accounts beneath the House account. The House account is the main account containing all the Proprietary (P) and Market Maker (M) accounts beneath it.
- CLIENT: All accounts beneath the Client account. The Client account is the main account containing all the Agency Accounts beneath it.

Apart from the above standard lists one can also configure privileges for individual accounts.

All entitlement settings defined for the account range HOUSE, CLIENT or for individual accounts are only valid for the current clearing relationship and will need to be reconfigured by Service Administrator in case of a clearer change.

3.2 General Processing and Maintenance

The C7 Entitlement Model follows a hierarchical approach. This approach follows top-down logic for dissemination of access rights.



To provide a user with a right, a role containing the required right must be initially assigned to the Member to whom the user belongs. Eurex Clearing defines the maximum entitlements of a Member (based on the Member type) and assigns the roles to the Members accordingly. Eurex Clearing also assigns the roles to the first user for any Member, preferably the Service Administrator who can then define and maintain the entitlements for the other users.

Members will be assigned role based on the Member type:

| | Clearing Member (Sponsor) | Market Participant (Owner) | DC with System Access (Owner) |
|----------|---------------------------------|----------------------------------|--|
| СМА | Y | | |
| View CMA | Y | | |
| PTM | Y | Y | Y |
| View PTM | Y | Y | Y |
| ADM | Y | Y | Y |
| View ADM | Y | Y | Y |
| CMS | Y | Y | Y |
| View CMS | Y | Y | Y |
| CAM | Y | | |
| PCBM | Y | | |
| RPM | Y | Y | Y |
| LCTM | Y | | |
| RM | Y | | |
| RLM | | Y | Y |
| View RM | Y | Y | Y |

As the entitlement concept follows a hierarchical approach, the entitlement of a user can never exceed the maximum entitlements of the Member. Consequently, reductions in Member's maximum entitlements are automatically applied to the entitlement settings of the affected users.

User is not allowed to maintain his own entitlement settings.

3.2.1 User Entitlement Maintenance activities

User entitlement maintenance functions are offered via the C7 Clearing GUI. Specific functions such as "Copy From", which allows users to replicate the entitlement settings of one source user to multiple target users, is supported to allow easy maintenance of entitlement settings. Also an upload/download function is supported, which allows the upload/download of user entitlement settings in order to re-use settings from different environments (e.g. Simulation to Production). These activities have been described in the following sub chapters.

3.2.1.1 User Role Assignment / De-Assignment

The basic maintenance activity that can be performed by any Service Administrator of any Member is role assignment or de-assignment for any of the user belonging to that Member. This activity can be performed by any user of the Member who has been assigned the "ADM" role. All the roles being assigned to any user should be mutually exclusive.

For each privilege contained in the role being assigned the following fields can be modified by the assigner:

- Entitlement Level: "Entitlement Level" can be increased or decreased for every privilege. The "Entitlement Level" assigned to the user cannot exceed the level assigned to the Member to which the user belongs.
- Account Range: "Account Range" can be changed for the privileges assigned to the user. The change cannot exceed the maximum rights of the Member. The valid values of 'ALL', 'CLIENT" and 'HOUSE' are available. All entitlement settings defined for the account range HOUSE, CLIENT or for individual accounts are only valid for the current clearing relationship and will need to be reconfigured by service administrator in case of a clearer change.

For assignment and de-assignment of roles four-eye approval can apply depending on the entitlement settings of the user. The role assignment is modified only after the change has been approved.

3.2.1.2 User Entitlement Maintenance

Users with the relevant entitlements can also modify the entitlement settings of privileges already assigned to any user belonging to the same Member.

For each privilege that is assigned to the user the following fields can be modified:

- Entitlement Level: "Entitlement Level" can be increased or decreased for every privilege. The "Entitlement Level" assigned to the user cannot exceed the level assigned to the Member to which the user belongs.
- Account Range: Account Range can be changed for the privileges assigned to the user. The change cannot exceed the maximum possible rights based on the assigned roles. The valid values of 'ALL', 'CLIENT' and 'HOUSE' are available.

Additionally, users will have the ability to assign any privilege for an individual account with a different setting as compared to the setting applied to the overall list of accounts. For e.g., if "Add Give-up" has been assigned for all 'CLIENT' accounts with an "Entitlement Level" of "3",

the user can additionally assign "Add Give-up" for account "A42" with an "Entitlement Level" of "0".

All entitlement settings defined for the account range HOUSE, CLIENT or for individual accounts are only valid for the current clearing relationship and will need to be reconfigured by service administrator in case of a clearer change.

For modification of entitlement settings four-eye approval can apply depending on the entitlement settings of the user. The entitlement setting is modified only after the change has been approved.

3.2.1.3 Replicate User Entitlement Settings

Users with the relevant entitlements can copy the entitlement settings of one of its users to multiple users. The source, target and the executing users should belong to the same Member.

This functionality is designed to reduce the operational effort for Members who wish to set up multiple users with identical entitlement setting. In case any of the target users already have some entitlement settings assigned, a final confirmation will be required from the executing user. If it is confirmed, then the original entitlement settings of the target users will be overwritten.

3.2.1.4 Upload/ Download User Entitlement Settings

Users will be provided with the ability to upload and download role and entitlement settings for users belonging to the same Member. The role and entitlement settings can be uploaded using a CSV file.

One of the main applications of this functionality will be transferring of entitlement settings for a user across different environments. For e.g.: The simulation environment will be used by the Members to set up the users for the first time. The final entitlement settings of the users from this environment can be downloaded and stored offline and used in the production environment.

3.2.2 Four-Eye Processing

Each privilege can be assigned to a user with a specific entitlement level. Entitlement Levels define if a certain activity can be performed with or without the approval of a second user i.e., if a four-eye check is required or not. It also defines if the user has the right to approve any pending four-eye request. With this configuration possibility, the Member can decide, which activity should be performed with a four-eye approval.

Four-eye principle will only be applicable for activities performed via the C7 Clearing GUI, for requests initiated via FIXML the maximum entitlement level is required.

| Privilege ID | Privilege Description |
|--------------|--|
| E003ADD | Position Transfer with Cash Add |
| E003DEL | Position Transfer with Cash Delete |
| E003REJ | Position Transfer with Cash Reject |
| E003APP | Position Transfer with Cash Approve / Deny |
| E003ACC | Position Transfer with Cash Accept |
| E013INC | In-the-money exercise Increase |
| E013DEC | In-the-money exercise Decrease |
| E014INC | Out-of-the-money exercise Increase |
| E014DEC | Out-of-the-money exercise Decrease |

The below list of privileges can be configured for four-eye approval:

| E015INC | Abandonment from Automatic Exercise Increase |
|---------|---|
| E015DEC | Abandonment from Automatic Exercise Decrease |
| A002UPD | Internal User Entitlement Update |
| A013REL | Participant Stop/Release |
| A014MAI | Risk Limit Maintenance |
| G001ADD | Collateral Cash Deposit Add |
| G001APP | Collateral Cash Deposit Approve |
| G001REJ | Collateral Cash Deposit Reject |
| G001DEL | Collateral Cash Deposit Delete |
| G002ADD | Collateral Cash Withdrawal Add |
| G002APP | Collateral Cash Withdrawal Approve |
| G002REJ | Collateral Cash Withdrawal Reject |
| G002DEL | Collateral Cash Withdrawal Delete |
| G004ADD | Collateral Security Withdrawal Add |
| G004APP | Collateral Security Withdrawal Approve |
| G004REJ | Collateral Security Withdrawal Reject |
| G004DEL | Collateral Security Withdrawal Delete |
| G006APP | Collateral Claim Decrease Approve |
| G006REJ | Collateral Claim Decrease Reject |
| G006DEL | Collateral Claim Decrease Delete |
| G007MOD | Permanent Cash Balance Modification |
| G018MOD | Collateral Transfer Add |
| B008MAI | Product Account Assignment Maintenance |
| B009MAI | Give Up/Take Up Auto Accept Maintenance |
| B003MOD | Automatic Processing Rules – Close Out Modify |

3.2.3 Outsourcing Processing

Eurex Clearing offers simplified outsourcing of back office functions via FIXML and via the C7 Clearing GUI. FIXML simplified outsourcing is already available since 2013. Simplified outsourcing is not offered for collateral management activities.

The simplified outsourcing mechanism is only available for CMs insourcing back-office functions of their Market Participants and DCs with System Access. Simplified outsourcing is not available to other insourcing firms or in case of CMs outsourcing to other CMs or their Market Participants and DCs with System Access. In this case outsourcing will only be available through the existing procedure of a Member providing his certificate (FIXML or GUI) to the insourcing firm.

In order to apply for simplified outsourcing, the outsourcing Market Participant/DC with System Access has to provide a dedicated technical user id prefixed with IOU. This can be done via the Announcement of Outsourcing of Back-Office Functions of Eurex Clearing DC Market Participants.

The technical user ID's entitlement is checked for every request. Irrespective of the interface used for sending requests (GUI or FIXML). The role "Position and Transaction Management –

PTM" assigned to the technical user ID entitles to perform back-office functions. If the outsourcing Market Participant/DC with System Access wants to limit the scope of outsourced back office functions, he can do so by limiting the privileges assigned to the technical user ID.

GUI

A user on the Clearing Member side can log into the GUI using his own Member ID and his own user ID. Position Accounts including all transactions and positions of Market Participants/DCs with System Access are visible to the Clearing Member already. If simplified outsourcing has been set up and if the privilege to perform insourcing activities has been assigned to the logged in user, he can initiate requests for transaction or position management out of the Market Participant/DC with System Access position account.

Four-Eye checks on the Market Participant/DC with System Access side are not supported for simplified outsourcing. For certain requests, Four-Eye checks can be established at the Clearing Member's side.

FIXML

The insourcing CM needs to send requests from his own queue. The technical user ID is submitted in the FIXML request and the layout of the FIXML messages will be identical to FIXML messages sent by the Market Participant/DC with System Access itself.

3.3 **Privilege Description**

The following chapter provides a brief description for each privilege available for the entitlement of users.

3.3.1 Naming Conventions

A privilege ID is used to identify a privilege following a naming convention based on Functional Area, Function and Activity.

| Functional Area | Function | Activity |
|---|---|---|
| A: User and Member Management B: Reference Data Maintenance D: Transaction Management E: Position Management G: Collateral Management I: Risk Protection Management Z: Basic Privileges | 001 – Clearing Transaction Inquire 004 – Give Up | ACC: Accept ADD: Add APP: Approve DEC: Decrease DEL: Delete INC: Increase INQ: Inquire MOD: Modify REJ: Reject REL: Release UPD: Update |
| | | |

Example: Privilege Id for 'Give Up Add' would be: D004ADD.

3.3.2 Description of Privileges – User and Member Management

This group of privileges contains all privileges needed to perform the management of user entitlement reference data. More privileges will be added in subsequent releases when more user management functions are supported in C7.

3.3.2.1 A001: Internal User Management

| Privilege ID | Privilege Type | Privilege Description |
|--------------|------------------------|--|
| A001INQ | Account Independent | Internal User Inquire A user is enabled to inquire about entitlement reference data of any user of its own Member. |
| A001UPD | Account Independent | User Password Reset A user is enabled to reset password of any user of its own Member. Please note, change in entitlement level of this privilege does not have immediate effect. It is effective only after next login of affected user into C7 Clearing GUI. |

3.3.2.2 A002: Internal User Entitlement Management

| Privilege ID | Privilege Type | Privilege Description |
|--------------|------------------------|---|
| A002UPD | Account Independent | Internal User Entitlement Update A user with this privilege assigned is enabled to manage entitlement settings of any user of its own Member which includes • Assignment of Roles • Modification of entitlement settings • De-assignment of Roles A user is not allowed to manage his own entitlement settings. A user with this privilege assigned is enabled to create and delete users for its own Member. |
| A002INQ | Account Independent | Internal User Entitlement Inquire A user is enabled to inquire the entitlement settings of any User of its own Member. It is recommended to have this privilege assigned in order to perform functionalities offered by assignment of A002UPD privilege. |

3.3.2.3 A010: Simplified Outsourcing Capability (Clearing Member only)

| Privilege ID | Privilege Type | Privilege Description |
|--------------|------------------------|---|
| A010MOD | Account Independent | Simplified Outsourcing Capability This privilege allows an initiating user of a Clearing Member to perform all position and transaction management functions on accounts of its Market Participants and DCs with System Access as defined on a corresponding Market Participant/DC with System Access user ID. ¹ |

¹ An improved and simplified outsourcing functionality is supported by providing a technical user ID for which the entitlement to privileges being part of the "outsourcing agreement" is given thus allowing Market Participant/DC with System Access to outsource functionality to their CM.

3.3.2.4 A011: Internal Pending Four-Eye Inquire – Service Administrator

| Privilege ID | Privilege Type | Privilege Description |
|--------------|------------------------|--|
| A011INQ | Account Independent | Internal Pending Four-Eye Inquire – Service Administrator |
| | | A user is enabled to inquire about the details of user and Member maintenance related pending Four-Eye requests initiated either by an authorized clearing house user or by any user of its own Member. |

3.3.2.5 A013: Risk Protection Inquire

| Privilege ID | Privilege Type | Privilege Description |
|--------------|------------------------|---|
| A013INQ | Account Independent | Risk Protection Inquire |
| | | A user is enabled to inquire about the data related to risk protection e.g., Risk Limits. |

3.3.2.6 A013: Participant Stop/Release

| Privilege ID | Privilege Type | Privilege Description |
|--------------|-------------------|--|
| A013REL | Account | Participant Stop/Release |
| | Independent | This privilege allows an initiating user of a Clearing Member to stop or release its Market Participant, DC with System Access and Basic DC. |

3.3.2.7 A014: Risk Limit Maintenance

| Privilege ID | Privilege Type | Privilege Description |
|--------------|-------------------|--|
| A014MAI | Account | Risk Limit Maintenance |
| | Independent | A user is enabled to maintain Risk Limits of its own Member or related Market Participant, DC with System Access and Basic DC. |

3.3.2.8 A015: Risk Protection Four-Eye Inquire

| Privilege ID | Privilege Type | Privilege Description |
|--------------|------------------------|---|
| A015INQ | Account Independent | Risk Protection Four-Eye Inquire A user is enabled to inquire about the details of pending Four-Eye requests related to risk protection initiated by any user of its own Member. |

| C7 User | Entitlement | Guide |
|---------|-------------|-------|
| | | |

This group of privileges contains all privileges needed to perform the maintenance of reference data.

3.3.3.1 B002: Account Inquire

| Privilege ID | Privilege Type | Privilege Description |
|--------------|------------------------|--|
| B002INQ | Account Independent | Account Inquire A user is allowed to inquire information about the accounts of its Member. |

3.3.3.2 B003: Automatic Processing Rule Management – Close Out

| Privilege ID | Privilege Type | Privilege Description |
|--------------|----------------------|--|
| B003MOD | Account dependent | Automatic Processing Rules - Close Out Modify A user is enabled to modify an automation rule of Close Out on any account the user has this privilege for. |

3.3.3.3 B004: Participant Inquire

| Privilege ID | Privilege Type | Privilege Description |
|--------------|------------------------|--|
| B004INQ | Account Independent | Participant Inquire A user is enabled to inquire detailed information about its own Member and general information about other Members. |

3.3.3.4 B005 Capacity Definition Inquire

| Privilege ID | Privilege Type | Privilege Description |
|--------------|------------------------|---|
| B005INQ | Account Independent | Capacity Definition Inquire A user is enabled to inquire information about clearing capacities. It is recommended to have this privilege assigned in |
| | | order to perform any activity related to Product Assignment maintenance. |

3.3.3.5 B006: Product Inquire

| Privilege ID | Privilege Type | Privilege Description |
|--------------|------------------------|---|
| B006INQ | Account Independent | Product Inquire A user is enabled to inquire information about products and their assignment to clearing capacities. It is recommended to have this privilege assigned in order to perform any activity related to Product Assignment maintenance. |

3.3.3.6 B007: Capacity Account Assignment Inquire

| Privilege ID | Privilege Type | Privilege Description |
|-------------------------------|-------------------|--|
| B007INQ Account Independer | Account | Capacity Account Assignment Inquire |
| | Independent | A user is enabled to inquire information about clearing capacities assigned to accounts of its own Member and related Market Participant, DC with System Access and Basic DC. |
| | | It is recommended to have this privilege assigned in order to perform any activity related to Product Assignment maintenance. |

3.3.3.7 B008: Product Account Assignment Maintenance

| Privilege ID | Privilege Type | Privilege Description |
|--------------|------------------------|--|
| B008INQ | Account Independent | Product Account Assignment Inquire A user is enabled to inquire information about products assigned to accounts of its own Member and related Market Participant, DC with System Access and Basic DC. It is recommended to have this privilege assigned in order to perform any activity related to Product Assignment maintenance. |
| B008MAI | Account Independent | Product Account Assignment Maintenance (Clearing Member only) A user is enabled to assign or de-assign products to/from accounts of its own Member and related Market Participant, DC with System Access and Basic DC. |

3.3.3.8 B009: Clearing Relationship Maintenance

| Privilege ID | Privilege Type | Privilege Description |
|--------------|------------------------|--|
| B009INQ | Account Independent | <u>Clearing Relation Inquire</u> A user is enabled to inquire information about clearing relations related to its own Member and related Market Participant, DC with System Access and Basic DC. It is recommended to have this privilege assigned in order to perform any activity related to Product |
| | | Assignment maintenance and Give Up/Take Up Automatic Accept parameters maintenance. |
| B009MAI | Account Independent | Give Up/Take Up Auto Accept Maintenance (Clearing Member only) |
| | | A user is enabled to maintain Give Up/Take Up Automatic Accept parameters for its own Member's clearing relationships. |

3.3.3.9 B010: Reference Data Pending Four-Eye Inquire

| Privilege ID | Privilege Type | Privilege Description |
|--------------|------------------------|--|
| B010INQ | Account Independent | Reference Data Pending Four-Eye Inquire |
| | | A user is enabled to inquire pending Four-Eye requests related to reference data maintenance (e.g. Give Up/Take Up Auto Accept parameters maintenance). |
| | | It is recommended to have this privilege assigned in order to perform any activity in area of Reference Data Maintenance. |

3.3.3.10 B012: Outsourcing Relationship Inquire

| Privilege ID | Privilege Type | Privilege Description |
|--------------|-------------------|---|
| B012INQ | Account | Outsourcing Relationship Inquire |
| Independen | Independent | A user is enabled to inquire information about all outsourcing relationships related to its own Member. |

3.3.4 Description of Privileges - Transaction Management

This group of privileges contains all privileges needed to perform the management of clearing transactions. More privileges will be added in subsequent releases when additional transaction management functions are supported in C7.

3.3.4.1 D001: Clearing Transaction Inquire

| Privilege ID | Privilege Type | Privilege Description |
|--------------|------------------------|---|
| D001INQ | Account Independent | <u>Clearing Transaction Inquire</u> A user is enabled to inquire about clearing transactions. |
| | | It is recommended to have this privilege assigned in order to perform any activity on clearing transactions (Functional Area Transaction Management). |

3.3.4.2 D002: Transaction Account Transfer

| Privilege ID | Privilege Type | Privilege Description |
|--------------|----------------------|---|
| D002ADD | Account dependent | Transaction Account Transfer Add Having this privilege assigned, the user is enabled to transfer a clearing transaction from and into any applicable account of the member the user belongs to (including accounts of its registered customers). Consequently, the user needs to have this privilege for source and target account to perform a |
| | | Transaction Account Transfer successfully. |

3.3.4.3 D003: Transaction Separation

| Privilege ID | Privilege Type | Privilege Description |
|--------------|----------------------|--|
| D003ADD | Account dependent | Transaction Separation Add A user is enabled to enter a Transaction Separation for any clearing transaction in any account the user has this privilege for. |

3.3.4.4 D004: Give-up

-

| Privilege ID | Privilege Type | Privilege Description |
|--------------|----------------------|--|
| D004ADD | Account dependent | Give-up Add A user is enabled to enter a Give-up (initiator) for any clearing transaction in any applicable account the user has this privilege for. |
| D004DEL | Account dependent | Give-up Delete As long as not all involved Members agreed on the Give-up by accepting (receiving Member) or approving (Clearing Member Level) the user of the initiating Member is enabled to delete a pending |

| Privilege ID | Privilege Type | Privilege Description |
|--------------|------------------------|--|
| | | Give-up for any clearing transaction in any applicable account the user has this privilege for. |
| D004APP | Account Independent | Give-up Approve / Deny (Clearing Member only) A user is enabled to approve or deny a Give-up in its role as Clearing Member. |
| D004INQ | Account Independent | Give-up Inquire A user is enabled to inquire about pending Give-up transactions. It is recommended to have this privilege assigned in order to perform functionalities offered by assignment of other privileges out of this group (D004). |

3.3.4.5 D005: Take-up

| Privilege ID | Privilege Type | Privilege Description |
|--------------|------------------------|---|
| D005APP | Account Independent | Take-up Approve / Deny (Clearing Member only) A user is enabled to approve or deny a Take-up in its role as Clearing Member. |
| D005ACC | Account dependent | Take-up Accept A user is enabled to accept a Take-up to any applicable account the user has this privilege for. |
| | | The privilege also entitles the user to perform all possible adjustments (e.g., O/C adjustment, target account or text adjustment etc.) while accepting a Take-up independent on whether the user has the dedicated privilege (e.g., D006 'Transaction Open/Close Adjustment') for the particular modification event assigned or not. |
| 2000.14 | Account Independent | <u>Take-up Inquire</u> A User is enabled to inquire about pending Take-up transactions. |
| | | It is recommended to have this privilege assigned in order to perform functionalities offered by assignment of other privileges out of this group (D005). |
| D005REJ | Account Independent | <u>Take-up Reject</u> A user is enabled to reject a Take Up sent to its participant. |

3.3.4.6 D006: Transaction Open/ Close Adjustment

| Privilege ID | Privilege Type | Privilege Description |
|--------------|----------------------|--|
| D006ADD | Account dependent | Transaction Open / Close Adjustment Add A User is enabled to change the open/ close indicator on every clearing transaction in any account the user has this privilege for. |

3.3.4.7 D007: Transaction Adjustment

| Privilege ID | Privilege Type | Privilege Description |
|--------------|----------------------|---|
| D007ADD | Account dependent | Transaction Adjustment Add A User is enabled to modify available transaction text fields for any clearing transaction in any account the user has this privilege for. (Adjustable fields include KRX and TAIFEX specific fields as well as the rate identifier.) This includes the initial entry of text field information as well as the modification and deletion of previously entered information. |

3.3.4.8 D008: Average Pricing

| Privilege ID | Privilege Type | Privilege Description |
|--------------|-----------------------------|--|
| D008ADD | 008ADD Account dependent | Average Pricing Add A User is enabled to merge certain transactions into one transaction with a resulting average price in any account the user has this privilege for. |
| | | Please note: Privilege D008ADD Average Pricing Add is not available for ECC clearing house. |

3.3.4.9 D009: Average Pricing – Demerge

| Privilege ID | Privilege Type | Privilege Description |
|------------------------------|--|---|
| D009ADD Account dependent | Average Pricing - Demerge Add A User is enabled to undo a processed merge of transactions (for purpose of average pricing D008) in any account the user has this privilege for. | |
| | | Please note: Privilege D009ADD Average Pricing – Demerge Add is not available for ECC clearing house. |

3.3.4.10 D010 – D11: Value Based Average Pricing

| Privilege ID | <u>Privilege</u> <u>Type</u> | Privilege Description |
|----------------|---------------------------------|--|
| D010ADD | Account Independent | Value Based Average Pricing Add A User is enabled to create value based average priced transactions. |
| | | It is recommended to have this privilege assigned together with privileges D010MAI and D011ADD. |
| | | Please note: Privilege D010ADD Value Based Average Pricing Add is not available for ECC clearing house. |
| <u>D010MAI</u> | Account Independent | Value Based Average Pricing Group MaintenanceA User is enabled to create groups, assign/add transactions to a group, de-assign/remove transactions from a group.It is recommended to have this privilege assigned together with privileges D010ADD and D011ADD.Please note: Privilege D010MAI Value Based |
| | | Average Pricing Group Maintenance is not available for ECC clearing house. |
| D011ADD | Account Independent | Value Based Average Pricing Cancel A User is enabled to cancel value based average priced transactions. |
| | | It is recommended to have this privilege assigned together with privileges D010ADD and D010MAI. |
| | | Please note: Privilege D011ADD Value Based Average Pricing Cancel is not available for ECC clearing house. |

This group of privileges contains all privileges needed to perform the management of positions. More privileges will be added in subsequent releases when additional position management functions are supported in C7.

3.3.5.1 E001: Position Inquire

| Privilege ID | Privilege Type | Privilege Description |
|--------------|------------------------------|--|
| E001INQ | 01INQ Account Independent | Position Inquire A User is allowed to inquire about all positions independent of the account. |
| | | It is recommended to have this privilege assigned in order to perform activities on positions (Functional Area Position Management.) |

3.3.5.2 E002: Position Transfer

| Privilege ID | Privilege Type | Privilege Description |
|--------------|------------------------|--|
| E002ADD | Account dependent | Position Transfer Add A User is enabled to initiate a Position Transfer to an account owned by another Member for every position in any applicable account the user has this privilege for. |
| E002DEL | Account dependent | Position Transfer Delete As long as not all involved Members agreed on the Position Transfer by accepting (receiving Member) or approving (Clearing Member Level) the user of the initiating Member is enabled to delete a Position Transfer for any positions in any applicable account the user has this privilege for. |
| E002APP | Account Independent | Position Transfer Approve / Deny (Clearing Member only) A User is enabled to approve or deny a Position Transfer in its role as Clearing Member. |
| E002ACC | Account dependent | Position Transfer Accept A user is enabled to accept a Position Transfer to any applicable account the user has this privilege for. The privilege also entitles the user to perform all possible adjustments on the 'positions to be transferred' while accepting a Position Transfer independent on whether the user has the dedicated privilege for the particular modification event assigned or not. |

| Privilege ID | Privilege Type | Privilege Description |
|--------------|------------------------|---|
| E002REJ | Account Independent | Position Transfer Reject A user is enabled to reject a Position Transfer sent to its participant. |
| E002INQ | Account Independent | Position Transfer InquireA user is enabled to inquire about all details of requests for pending Position Transfers with and without Cash.It is recommended to have this privilege assigned in order to perform functionality offered by assignment of other privileges out of the groups 'Position Transfer' (E002) and 'Position Transfer with Cash' (E003). |

3.3.5.3 E003: Position Transfer with Cash

| Privilege ID | Privilege Type | Privilege Description |
|--------------|------------------------|---|
| E003ADD | Account dependent | Position Transfer with Cash Add A User is enabled to initiate a Position Transfer with Cash (for one or multiple positions) to an account owned by another Member for every position in any applicable account the user has this privilege for. |
| E003DEL | Account dependent | Position Transfer with Cash Delete As long as not all involved Members agreed on the Position Transfer with Cash by accepting (receiving Member) or approving (Clearing Member Level) the user of the initiating Member is enabled to delete a Position Transfer with Cash for any positions in any applicable account the user has this privilege for. |
| E003APP | Account Independent | Position Transfer with Cash Approve / Deny (Clearing Member only) A user is allowed to approve or deny a Position Transfer with Cash in its role as Clearing Member. |
| E003ACC | Account dependent | Position Transfer with Cash Accept A user is enabled to accept a Position Transfer with Cash to any account the user has this privilege for. The privilege also entitles the user to perform all possible adjustments on the 'positions to be transferred' while accepting a Position Transfer with Cash independent on whether the user has the dedicated privilege for the particular modification event assigned or not. |

| Privilege ID | Privilege Type | Privilege Description |
|--------------|-------------------|--|
| E003REJ | Account | Position Transfer with Cash Reject |
| | Independent | A user is enabled to reject a Position Transfer sent to its participant. |

3.3.5.4 E008: Internal Position Transfer

| Privilege ID | Privilege Type | Privilege Description |
|--------------|----------------------|---|
| E008ADD | Account dependent | Internal Position Transfer Add The user is enabled to initiate a Position Transfer (full or partial) from and into any applicable account the user has this privilege for. Consequently, the user needs to have this privilege for source and target account to perform an Internal Position Transfer successfully. |

3.3.5.5 E009: Position Close-out

| Privilege ID | Privilege Type | Privilege Description |
|--------------|----------------------|--|
| E009ADD | Account dependent | Position Close-out Add A user is enabled to perform a close-out on positions in any account the user has this privilege for. |

3.3.5.6 E010: Position Re-open – restricted

| Privilege ID | Privilege Type | Privilege Description |
|--------------|----------------------|---|
| E010ADD | Account dependent | Position Re-open - restricted Add A user is enabled to initiate a re-opening of positions in any account the user has this privilege for. |

3.3.5.7 E012: Exercise & Assignment Inquire

| Privilege ID | Privilege Type | Privilege Description |
|--------------|------------------------|--|
| | Account Independent | Exercise / Assignment Delivery Inquire A user is enabled to inquire about all positions with regard to exercise and assignment information (e.g.: exercised, unexercised, pending, etc.). |
| | | It is recommended to have this privilege assigned in order to perform functionality offered by assignment of other privileges out of the groups 'In-the-money |

Exercise (E013) and 'Out-of-the-money Exercise' (E014).

3.3.5.8 E013: In-the-money Exercise

| Privilege ID | Privilege Type | Privilege Description |
|--------------|----------------------|--|
| E013INC | Account dependent | In-the-money Exercise Increase A user is enabled to increase the exercise quantity for all 'in-the-money' option positions on any account the user has this privilege for |
| E013DEC | Account dependent | In-the-money Exercise Decrease A user is enabled to reduce the exercise quantity for all 'in-the-money' option positions on any account the user has this privilege for |

3.3.5.9 E014: Out-of-the-money Exercise

| Privilege ID | Privilege Type | Privilege Description |
|--------------|----------------------|---|
| E014INC | Account dependent | Out-of-the-money Exercise Increase A user is enabled to increase the exercise quantity for all 'out-of-the-money' and 'at-the-money' option positions on any account the user has this privilege for. |
| E014DEC | Account dependent | Out-of-the-money Exercise Decrease A user is enabled to reduce the exercise quantity for all 'out-of-the-money' and 'at-the-money' option positions on any account the user has this privilege for. |

3.3.5.10 E015: Abandonment from Automatic Exercise

| Privilege ID | Privilege Type | Privilege Description |
|--------------|----------------------|---|
| E015INC | Account dependent | Abandonment from Automatic Exercise Increase A user is enabled to increase specific quantity of a cleared instrument to be excluded from automatic exercise processing for any position in any account the user has this privilege for. |
| E015DEC | Account dependent | Abandonment from Automatic Exercise Decrease A user is enabled to decrease specific quantity of a cleared instrument to be excluded from automatic exercise processing for any position in any account the user has this privilege for. |

| Privilege ID Privilege Type | Privilege Description |
|--------------------------------|-----------------------|
|--------------------------------|-----------------------|

3.3.5.11 E016: Notification (Clearing Member only)

| Privilege ID | Privilege Type | Privilege Description |
|--------------|------------------------|---|
| E016INC | Account Independent | Notification Increase A user is enabled to increase the notified quantity. |
| E016DEC | Account Independent | Notification Decrease A user is enabled to decrease the notified quantity. |
| E016INQ | Account Independent | Notification Inquire A user is enabled to inquire about notification details of all future positions. |
| | | It is recommended to have this privilege assigned in order to perform functionality offered by assignment of other privileges out of this group (E016). |

3.3.5.12 E017: In the Money (ITM) Configuration Management

| Privilege ID | Privilege Type | Privilege Description |
|--------------|------------------------|--|
| E017ADD | Account dependent | ITM Parameter Add A user is enabled to add ITM parameter (ITM configuration) for automatic exercise on any account the user has this privilege for. |
| E017MOD | Account dependent | ITM Parameter Modify A user is enabled to modify ITM parameter (ITM configuration) for automatic exercise on any account the user has this privilege for. |
| E017DEL | Account dependent | ITM Parameter Delete A user is enabled to delete ITM parameter (ITM configuration) for automatic exercise on any account the user has this privilege for. |
| E017INQ | Account Independent | ITM Parameter Inquire A user is enabled to inquire about ITM configuration details. It is recommended to have this privilege assigned in order to perform functionality offered by assignment of privileges out of this group (E017). |

3.3.5.13 E018: Pending Four-Eye Inquire

| Privilege ID | Privilege Type | Privilege Description |
|--------------|------------------------|---|
| E018INQ | Account Independent | Pending Four-Eye Inquire A user is enabled to inquire about the details of pending Four-Eye requests related to the management of positions and transactions of its own Member. |

3.3.5.14 E022: Delivery Inquire (Clearing Member only)

| Privilege ID | Privilege Type | Privilege Description |
|--------------|------------------------|---|
| E022INQ | Account Independent | Notification/ Allocation Delivery Inquire A user is enabled to inquire settlement details concerning the physical delivery for notified and allocated positions. |

3.3.5.15 E023: Product Phase Inquire

| Privilege ID | Privilege Type | Privilege Description |
|--------------|------------------------|---|
| E023INQ | Account Independent | Product Phase Inquire A user is enabled to inquire current product phases. |

3.3.5.16 E025: Settlement Price Inquire

| Privilege ID | Privilege Type | Privilege Description |
|--------------|------------------------|--|
| E025INQ | Account Independent | Settlement Price Inquire A user is enabled to inquire information about settlement prices. |

3.3.5.17 E026: Deliverable Overview Inquire

| Privilege ID | Privilege Type | Privilege Description |
|--------------|-------------------|---|
| E026INQ | Account | Deliverable Overview Inquire |
| | Independent | A user is enabled to inquire information about available deliverable bonds. |

| ~7 | Llcor | Entitlement | Guida |
|------------|-------|-------------|-------|
| <i>_</i> / | USEI | | Guiue |

3.3.6 Description of Privileges – Collateral Management

3.3.6.1 G001: Collateral Position and Transaction Inquire

| Privilege ID | Privilege Type | Privilege Description |
|--------------|------------------------|--|
| G001INQ | Account Independent | Collateral Position and Transaction Inquire A user is enabled to inquire about all collateral positions and transactions for all collaterals pools owned and sponsored by its own Member. |
| | | It is recommended to have this privilege assigned in order to perform collateral transaction entries and collateral maintenance. |

3.3.6.2 G001: Collateral Cash Deposit

| Privilege ID | Privilege Type | Privilege Description |
|--------------|------------------------|--|
| G001ADD | Account Independent | Collateral Cash Deposit Add A user is enabled to initiate a cash deposit collateral transaction with amount below or equal to 250 000 000 in all currencies. Cash deposit entries with amount between 250 000 000.01 and 500 000 000 in all currencies are always subject of four eyes approval. Cash deposit entries with amount higher than 500 000 000 in all currencies are not allowed and must be separated into multiple cash deposit entries. |
| G001DEL | Account Independent | Collateral Cash Deposit Delete A user is enabled to delete a cash deposit collateral transaction. |
| G001APP | Account Independent | Collateral Cash Deposit Approve A user is enabled to approve pending cash deposit collateral transaction. |
| G001REJ | Account Independent | Collateral Cash Deposit Reject A user is enabled to reject pending cash deposit collateral transaction. |

3.3.6.3 G002: Collateral Cash Withdrawal

| Privilege ID | Privilege Type | Privilege Description |
|--------------|------------------------|--------------------------------|
| G002ADD | Account Independent | Collateral Cash Withdrawal Add |

| | | A user is enabled to initiate a cash withdrawal collateral transaction. |
|---------|------------------------|---|
| G002DEL | Account Independent | Collateral Cash Withdrawal Delete A user is enabled to delete a cash withdrawal collateral transaction. |
| G002APP | Account Independent | Collateral Cash Withdrawal Approve A user is enabled to approve pending cash withdrawal collateral transaction. |
| G002REJ | Account Independent | Collateral Cash Withdrawal Reject A user is enabled to reject pending cash withdrawal collateral transaction. |

3.3.6.4 G004: Collateral Security Withdrawal

| Privilege ID | Privilege Type | Privilege Description |
|--------------|------------------------|---|
| G004ADD | Account Independent | Collateral Security Withdrawal Add A user is enabled to initiate a security withdrawal collateral transaction. |
| G004DEL | Account Independent | <u>Collateral Security Withdrawal Delete</u> A user is enabled to delete a security withdrawal collateral transaction. |
| G004APP | Account Independent | Collateral Security Withdrawal Approve A user is enabled to approve pending security withdrawal collateral transaction. |
| G004REJ | Account Independent | Collateral Security Withdrawal Reject A user is enabled to reject pending security withdrawal collateral transaction. |

3.3.6.5 G006: Collateral Claim Decrease

| Privilege ID | Privilege Type | Privilege Description |
|--------------|------------------------|---|
| G006DEL | Account Independent | Collateral Claim Decrease Delete A user is enabled to delete a claim decrease collateral transaction. |
| G006APP | Account Independent | Collateral Claim Decrease Approve A user is enabled to approve pending claim decrease collateral transaction. |
| G006REJ | Account Independent | Collateral Claim Decrease Reject A user is enabled to reject pending claim decrease collateral transaction. |

3.3.6.6 G007: Permanent Cash Balance

| Privilege ID | Privilege Type | Privilege Description |
|--------------|------------------------|--|
| G007INQ | Account Independent | Permanent Cash Balance Inquire A user is enabled to inquire about the details of permanent cash balance for all collaterals pool owned and sponsored by his registered participant. |
| | | It is recommended to have this privilege assigned in order to perform actions regarding permanent cash balance (e.g., permanent cash balance modification). |
| G007MOD | Account Independent | Permanent Cash Balance Modification A user is enabled to modify permanent cash balance for collateral pool. |

3.3.6.7 G011: Collateral Pending Four Eyes Inquire

| Privilege ID | Privilege Type | Privilege Description |
|--------------|--------------------------------|---|
| G011INQ | G011INQ Account Independent | <u>Collateral Pending Four Eyes Inquire</u> A user is enabled to inquire about the details of pending Four-Eye requests related to the collateral management of positions, transactions of its own Member. |
| | | It is recommended to have this privilege assigned in order to perform actions under four eyes principle protection (e.g. collateral maintenance). |

3.3.6.8 G016: Collateral Account Inquire

| Privilege ID | Privilege Type | Privilege Description |
|--------------|-------------------|---|
| G016INQ | Account | Collateral Account Inquire |
| | Independent | A user is enabled to inquire about the collateral accounts. |

3.3.6.9 G017: Collateral Pool Inquire

| Privilege ID | Privilege Type | Privilege Description |
|--------------|-------------------|--|
| G017INQ | Account | Collateral Pool Inquire |
| | Independent | A user is enabled to inquire the structure of collateral master pool and related collateral sub-pools. |

| C7 | User | Entitlement | Guide |
|----|------|-------------|-------|

3.3.6.10 G018: Collateral Transfer Add

| Privilege ID | Privilege Type | Privilege Description |
|--------------|------------------------|--|
| G018ADD | Account Independent | <u>Collateral Transfer Add</u> A user is enabled to transfer collateral between collateral master pool and collateral sub-pools via GUI or by uploading CVR (Collateral Value Report) file. |

3.3.6.11 G019: Margin Requirement Inquire

| Privilege ID | Privilege Type | Privilege Description |
|--------------|------------------------|--|
| G019INQ | Account Independent | Margin Requirement Inquire A user is enabled to inquire information about margin requirements. |

3.3.6.12 G025: Collateral Security Inquire

| Privilege ID | Privilege Type | Privilege Description |
|--------------|------------------------|---|
| G025INQ | Account Independent | Collateral Security Inquire A user is enabled to inquire information about collateral securities. |

3.3.7 Description of Privileges – Risk Protection Management

3.3.7.1 I001: Risk Protection Management

| Privilege ID | Privilege Type | Privilege Description |
|--------------|------------------------|--|
| 1001INQ | Account Independent | Net Position Limit Inquire A user is enabled to inquire about net position limits settings. |
| I001MOD | Account Independent | Net Position Limit Modification (Clearing Member Only) A user of a Clearing Member is enabled to modify net position limits for its participants (Market Participant, DC with System Access and Basic DC). |

3.3.7.2 I002: FX Member Release (Clearing Member only)

| Privilege ID | Privilege Type | Privilege Description |
|--------------|------------------------|---|
| I002REL | Account Independent | <u>FX Member Release</u> A user of a Clearing Member is enabled to release its own participants halted due to Net Position Limit violation allowing the participant to trade 23 hours eligible FX products again. |

3.3.8 Description of Privileges - Basic Privileges

The following privileges are assigned automatically to each user and cannot be restricted.

3.3.8.1 Z001: Login/Logoff

| Privilege ID | Privilege Type | Privilege Description |
|--------------|-------------------|-------------------------------------|
| Z001BAS | BASIC | Login / Logoff |
| | | A user is able to login and logoff. |

3.3.8.2 Z003: Inquire own Entitlements

| Privilege ID | Privilege Type | Privilege Description |
|--------------|-------------------|---|
| Z003BAS | BASIC | Inquire own Entitlements A user is enabled to inquire about all own entitlements. |

3.3.8.3 Z004: Inquire News

| Privilege ID | Privilege Type | Privilege Description |
|--------------|-------------------|---|
| Z004BAS | BASIC | Inquire News A user is enabled to inquire news once available with future releases. |

3.3.8.4 Z005: Inquire Own Initiated Pending Four-Eye

| Privilege ID | Privilege Type | Privilege Description |
|--------------|-------------------|--|
| Z005BAS | BASIC | Inquire Own initiated Pending Four-Eye A user is enabled to inquire about the details of pending Four-Eye requests initiated by him during user and member maintenance. |

3.4 Privilege Role Assignment

In the following chapters the assignment of privileges to roles is given. The assignment specifies which privileges are given to users with which default entitlements when a certain role is assigned to the user.

The structure of the tables is as follows:

- <u>Privilege ID</u>: unique identifier of the privilege, displayed on the GUI
- <u>Privilege Description</u>: descriptive name of the privilege, displayed on the GUI
- <u>Privilege Type</u>: specifies whether the privilege can be assigned with different entitlement levels on different accounts ('Account dependent') or whether it is always applied with the same entitlement level on all applicable accounts for the Member ('Account Independent')
- <u>Four-Eye Applicability</u>: specifies whether for the privilege a Four-Eye processing is supported allowing for a higher granularity with regard to entitlement levels when assigning roles to users.

3.4.1 Position and Transaction Manager

Privileges contained in this role have the following characteristics in common:

- Default account range for all "Account dependent" Privileges in the Role Definition is set to "all accounts the Member is account owner for".
- Default Entitlement Level for all Privileges in the Role Definition is set to "3".

Please note: Privileges D008ADD Average Pricing Add and D009ADD Average Pricing – Demerge Add and related functionalities are not available for ECC clearing house.

| Privilege ID | Privilege Description | Privilege Type | Four-Eye Applicability |
|----------------|--|-------------------------------|---------------------------|
| A010MOD | Simplified Outsourcing Capability | Account independent | NO |
| B002INQ | Account Inquire | Account independent | NO |
| B003MOD | Automatic Processing Rules - Close Out Modify | Account dependent | YES |
| D001INQ | Clearing Transaction Inquire | Account independent | NO |
| D002ADD | Transaction Account Transfer Add | Account dependent | NO |
| D003ADD | Transaction Separation Add | Account dependent | NO |
| D004ADD | Give-up Add | Account dependent | NO |
| D004DEL | Give-up Delete | Account dependent | NO |
| D004INQ | Give-up Inquire | Account independent | NO |
| D005ACC | Take-up Accept | Account dependent | NO |
| D005INQ | Take-up Inquire | Account independent | NO |
| D005REJ | Take-up Reject | Account independent | NO |
| D006ADD | Transaction Open / Close Adjustment Add | Account dependent | NO |
| D007ADD | Transaction Adjustment Add | Account dependent | NO |
| D008ADD | Average Pricing Add | Account dependent | NO |
| D009ADD | Average Pricing - Demerge Add | Account dependent | NO |
| <u>D010ADD</u> | Value Based Average Pricing Add | Account independent | <u>NO</u> |
| <u>D010MAI</u> | Value Based Average Pricing Group Maintenance | <u>Account</u> independent | <u>NO</u> |
| D011ADD | Value Based Average Pricing Cancel | Account independent | NO |
| E001INQ | Position Inquire | Account independent | NO |

| Privilege ID | Privilege Description | Privilege Type | Four-Eye Applicability |
|--------------|--|------------------------|---------------------------|
| E002ADD | Position Transfer Add | Account dependent | NO |
| E002DEL | Position Transfer Delete | Account dependent | NO |
| E002REJ | Position Transfer Reject | Account independent | NO |
| E002ACC | Position Transfer Accept | Account dependent | NO |
| E002INQ | Position Transfer Inquire | Account independent | NO |
| E003ADD | Position Transfer with Cash Add | Account dependent | YES |
| E003DEL | Position Transfer with Cash Delete | Account dependent | YES |
| E003REJ | Position Transfer with Cash Reject | Account independent | YES |
| E003ACC | Position Transfer with Cash Accept | Account dependent | YES |
| E008ADD | Internal Position Transfer Add | Account dependent | NO |
| E009ADD | Position Close-out Add | Account dependent | NO |
| E010ADD | Position Re-open - restricted Add | Account dependent | NO |
| E012INQ | Exercise / Assignment Delivery Inquire | Account independent | NO |
| E013INC | In-the-money exercise Increase | Account dependent | YES |
| E013DEC | In-the-money exercise Decrease | Account dependent | YES |
| E014INC | Out-of-the-money exercise Increase | Account dependent | YES |
| E014DEC | Out-of-the-money exercise Decrease | Account dependent | YES |
| E015INC | Abandonment from Automatic Exercise Increase | Account dependent | YES |
| E015DEC | Abandonment from Automatic Exercise Decrease | Account dependent | YES |

| Privilege ID | Privilege Description | Privilege Type | Four-Eye Applicability |
|--------------|-----------------------------------|------------------------|---------------------------|
| E017ADD | In-the-money Parameter Add | Account dependent | NO |
| E017MOD | In-the-money Parameter Modify | Account dependent | NO |
| E017DEL | In-the-money Parameter Delete | Account dependent | NO |
| E017INQ | In-the-money Parameter Inquire | Account independent | NO |
| E018INQ | Pending Four-Eye Inquire | Account independent | NO |
| E023INQ | Product Phase Inquire | Account independent | NO |
| E025INQ | Settlement Price Inquire | Account independent | NO |
| E026INQ | Deliverable Overview Inquire | Account independent | NO |

3.4.2 Position and Transaction Manager View only

Privileges contained in this role have the following characteristics in common:

| Privilege ID | Privilege Description | Privilege Type | Four-Eye Applicability |
|--------------|---|------------------------|---------------------------|
| B002INQ | Account Inquire | Account independent | NO |
| D001INQ | Clearing Transaction Inquire | Account independent | NO |
| D004INQ | Give-up Inquire | Account independent | NO |
| D005INQ | Take-up Inquire | Account independent | NO |
| E001INQ | Position Inquire | Account independent | NO |
| E002INQ | Position Transfer Inquire | Account independent | NO |
| E012INQ | Exercise / Assignment Delivery Inquire | Account independent | NO |

| Privilege ID | Privilege Description | Privilege Type | Four-Eye Applicability |
|--------------|-----------------------------------|------------------------|---------------------------|
| E017INQ | In-the-money Parameter Inquire | Account independent | NO |
| E023INQ | Product Phase Inquire | Account independent | NO |
| E025INQ | Settlement Price Inquire | Account independent | NO |
| E026INQ | Deliverable Overview Inquire | Account independent | NO |

3.4.3 Clearing Manager

Privileges contained in this role have the following characteristics in common:

• Default Entitlement Level for all Privileges in the Role Definition is set to "3".

| Privilege Description | Privilege Type | Four-Eye Applicability |
|---|--|--|
| Give-up Approve / Deny | Account independent | NO |
| Take-up Approve / Deny | Account independent | NO |
| Position Transfer Approve / Deny | Account independent | NO |
| Position Transfer with Cash Approve / Deny | Account independent | YES |
| Notification Increase | Account independent | NO |
| Notification Decrease | Account independent | NO |
| Notification Inquire | Account independent | NO |
| Notification/ Allocation Delivery Inquire | Account independent | NO |
| | Take-up Approve / Deny Position Transfer Approve / Deny Position Transfer with Cash Approve / Deny Notification Increase Notification Decrease Notification Inquire Notification/ Allocation | independentTake-up Approve / DenyAccount independentPosition Transfer Approve / DenyAccount independentPosition Transfer with Cash Approve / DenyAccount independentNotification IncreaseAccount independentNotification DecreaseAccount independentNotification InquireAccount independentNotification/AllocationAccount independent |

3.4.4 Clearing Manager View only

Privileges contained in this role have the following characteristics in common:

• Default Entitlement Level for all Privileges in the Role Definition is set to "3".

| Privilege ID | Privilege Description | Privilege Type | Four-Eye Applicability |
|--------------|--|------------------------|---------------------------|
| E016INQ | Notification Inquire | Account independent | NO |
| E022INQ | Notification/ Allocation Delivery Inquire | Account independent | NO |

3.4.5 Service Administrator

Privileges contained in this role have the following characteristics in common:

| Privilege ID | Privilege Description | Privilege Type | Four-Eye Applicability |
|--------------|---|------------------------|---------------------------|
| A001INQ | Internal User Inquire | Account independent | NO |
| A001UPD | User Password Reset | Account independent | NO |
| A002UPD | Internal User Entitlement Update | Account independent | YES |
| A002INQ | Internal User Entitlement Inquire | Account independent | NO |
| A011INQ | Internal Pending Four-Eye Inquire – Service Administrator | Account independent | NO |
| B004INQ | Participant Inquire | Account independent | NO |
| B005INQ | Capacity Definition Inquire | Account independent | NO |
| B006INQ | Product Inquire | Account independent | NO |
| B007INQ | Capacity Account Assignment Inquire | Account independent | NO |
| B008INQ | Product Account Assignment Inquire | Account independent | NO |
| B008MAI | Product Account Assignment Maintenance | Account independent | YES |

| Privilege ID | Privilege Description | Privilege Type | Four-Eye Applicability |
|--------------|--|------------------------|---------------------------|
| B009INQ | Clearing Relation Inquire | Account independent | NO |
| B009MAI | Give Up/Take Up Auto Accept Maintenance | Account independent | YES |
| B010INQ | Reference Data Pending Four-Eye Inquire | Account independent | NO |
| B012INQ | Outsourcing Relationship Inquire | Account independent | NO |

3.4.6 Service Administrator View only

Privileges contained in this role have the following characteristics in common:

| Privilege ID | Privilege Description | Privilege Type | Four-Eye Applicability |
|--------------|---|------------------------|---------------------------|
| A001INQ | Internal User Inquire | Account independent | NO |
| A002INQ | Internal User Entitlement Inquire | Account independent | NO |
| A011INQ | Internal Pending Four-Eye Inquire – Service Administrator | Account independent | NO |
| B004INQ | Participant Inquire | Account independent | NO |
| B005INQ | Capacity Definition Inquire | Account independent | NO |
| B006INQ | Product Inquire | Account independent | NO |
| B007INQ | Capacity Account Assignment Inquire | Account independent | NO |
| B008INQ | Product Account Assignment Inquire | Account independent | NO |
| B009INQ | Clearing Relation Inquire | Account independent | NO |
| B010INQ | Reference Data Pending Four-Eye Inquire | Account independent | NO |
| B012INQ | Outsourcing Relationship Inquire | Account independent | NO |

3.4.7 Collateral Manager

Privileges contained in this role have the following characteristics in common:

| Privilege ID | Privilege Description | Privilege Type | Four-Eye Applicability |
|--------------|--|------------------------|---------------------------|
| G001ADD | Collateral Cash Deposit Add | Account independent | YES |
| G001DEL | Collateral Cash Deposit Delete | Account independent | YES |
| G002ADD | Collateral Cash Withdrawal Add | Account independent | YES |
| G002DEL | Collateral Cash Withdrawal Delete | Account independent | YES |
| G004ADD | Collateral Security Withdrawal Add | Account independent | YES |
| G004DEL | Collateral Security Withdrawal Delete | Account independent | YES |
| G006DEL | Collateral Claim Decrease Delete | Account independent | YES |
| G001INQ | Collateral Position and Transaction Inquire | Account independent | NO |
| G007INQ | Permanent Cash Balance Inquire | Account independent | NO |
| G011INQ | Collateral Pending Four Eyes Inquire | Account independent | NO |
| G016INQ | Collateral Account Inquire | Account independent | NO |
| G017INQ | Collateral Pool Inquire | Account independent | NO |
| G019INQ | Margin Requirement Inquire | Account independent | NO |
| G025INQ | Collateral Security Inquire | Account independent | NO |

3.4.8 Collateral Manager View Only

Privileges contained in this role have the following characteristics in common:

• Default Entitlement Level for all Privileges in the Role Definition is set to "3".

| Privilege ID | Privilege Description | Privilege Type | Four-Eye Applicability |
|--------------|--|------------------------|---------------------------|
| G001INQ | Collateral Position and Transaction Inquire | Account independent | NO |
| G007INQ | Permanent Cash Balance Inquire | Account independent | NO |
| G011INQ | Collateral Pending Four Eyes Inquire | Account independent | NO |
| G016INQ | Collateral Account Inquire | Account independent | NO |
| G017INQ | Collateral Pool Inquire | Account independent | NO |
| G019INQ | Margin Requirement Inquire | Account independent | NO |
| G025INQ | Collateral Security Inquire | Account independent | NO |

3.4.9 Collateral Approval Manager

Privileges contained in this role have the following characteristics in common:

| Privilege ID | Privilege Description | Privilege Type | Four-Eye Applicability |
|--------------|---|------------------------|---------------------------|
| G001APP | Collateral Cash Deposit Approve | Account independent | YES |
| G001REJ | Collateral Cash Deposit Reject | Account independent | YES |
| G002APP | Collateral Cash Withdrawal Approve | Account independent | YES |
| G002REJ | Collateral Cash Withdrawal Reject | Account independent | YES |
| G004APP | Collateral Security Withdrawal Approve | Account independent | YES |
| G004REJ | Collateral Security Withdrawal Reject | Account independent | YES |

| G006APP | Collateral Claim Decrease Approve | Account independent | YES |
|---------|--|------------------------|-----|
| G006REJ | Collateral Claim Decrease Reject | Account independent | YES |
| G007MOD | Permanent Cash Balance Modification | Account independent | YES |

3.4.10 Permanent Cash Balance Manager

Privileges contained in this role have the following characteristics in common:

• Default Entitlement Level for all Privileges in the Role Definition is set to "3".

| Privilege ID | Privilege Description | Privilege Type | Four-Eye Applicability |
|--------------|--|------------------------|---------------------------|
| G007MOD | Permanent Cash Balance Modification | Account independent | YES |

3.4.11 LSOC Collateral Transfer Manager

Privileges contained in this role have the following characteristics in common:

 Default Entitlement Level for all Privileges in the Role Definition is set to "3".

| Privilege ID | Privilege Description | Privilege Type | Four-Eye Applicability |
|--------------|-------------------------|------------------------|---------------------------|
| G018ADD | Collateral Transfer Add | Account independent | YES |

3.4.12 Risk Protection Manager

Privileges contained in this role have the following characteristics in common:

| Privilege ID | Privilege Description | Privilege Type | Four-Eye Applicability |
|--------------|----------------------------|---------------------|---------------------------|
| 1001INQ | Net Position Limit Inquire | Account independent | NO |

| 1001MOD | Net Position Limit Modification | Account independent | NO |
|---------|------------------------------------|------------------------|----|
| I002REL | FX Member Release | Account independent | NO |

3.4.13 Risk Manager

Privileges contained in this role have the following characteristics in common:

• Default Entitlement Level for all Privileges in the Role Definition is set to "3".

| Privilege ID | Privilege Description | Privilege Type | Four-Eye Applicability |
|--------------|-------------------------------------|------------------------|---------------------------|
| A013INQ | Risk Protection Inquire | Account independent | NO |
| A013REL | Participant Stop/Release | Account independent | YES |
| A014MAI | Risk Limit Maintenance | Account independent | YES |
| A015INQ | Risk Protection Four Eye Inquire | Account independent | NO |

3.4.14 Risk Limit Manager

Privileges contained in this role have the following characteristics in common:

| Privilege ID | Privilege Description | Privilege Type | Four-Eye Applicability |
|--------------|-------------------------------------|------------------------|---------------------------|
| A013INQ | Risk Protection Inquire | Account independent | NO |
| A014MAI | Risk Limit Maintenance | Account independent | YES |
| A015INQ | Risk Protection Four Eye Inquire | Account independent | NO |

| C7 | lleer | Entitlement | Guide |
|----|-------|-------------|-------|
| | | | |

3.4.15 Risk Manager View Only

Privileges contained in this role have the following characteristics in common:

| Privilege ID | Privilege Description | Privilege Type | Four-Eye Applicability |
|--------------|-------------------------------------|------------------------|---------------------------|
| A013INQ | Risk Protection Inquire | Account independent | NO |
| A015INQ | Risk Protection Four Eye Inquire | Account independent | NO |