

# **N7 Network Access Guide**

Network Configuration Guide

Version 2.1.9

Date 20. June 2022

Deutsche Börse Group	Deutsche Börse AG
N7 Network Access Guide	
	Version 2.1.9

© 2022 by Deutsche Börse AG ("DBAG"). All rights reserved.

All intellectual property, proprietary and other rights and interests in this publication and the subject matter of this publication are owned by DBAG, other entities of Deutsche Börse Group or used under license from their respective owner. This includes, but is not limited to, registered designs and copyrights as well as trademark and service mark rights. Methods and devices described in this publication may be subject to patents or patent applications by entities of Deutsche Börse Group.

Specifically, the following trademarks and service marks are owned by entities of Deutsche Börse Group: 1585®; A7®; Buxl®; C7®; CDAX®; CEF®; CEF alpha®; CEF ultra®; CFF®; Classic All Share®; Clearstream®; CX®; D7®; DAX®; DAXglobal®; DAXplus®; DB1 Ventures®; DBIX Deutsche Börse India Index®, Deutsche Börse Capital Markets Partner®, Deutsche Börse Commodities®; Deutsche Börse Venture Network®; Deutsches Eigenkapitalforum®; DivDAX®; eb.rexx®; eb.rexX Jumbo Pfandbriefe®; ERS®; eTriParty®; Eurex®; Eurex Bonds®; Eurex Clearing Prisma®; Eurex Improve®; Eurex Repo®; Euro GC®; ExServes®; EXTF®; F7®; FDAX®; FWB®; GC Pooling®; GCPI®; GEX®; Global Emission Markets Access – GEMA®; HDAX®; INAV®; L-DAX®; L-MDAX®; L-SDAX®; L-TecDAX®; M7®; MDAX®; N7®; ODAX®; ÖkoDAX®; PROPRIS®; REX®; RX REIT Index®; Scale®; SCHATZ-FUTURE®; SDAX®; ShortDAX®; StatistiX®; Strategy Wizard®; T7®; TecDAX®; Technology All Share®; TRICE®; USD GC Pooling®; VDAX®; VDAX-NEW®; Vestima®; Xcreen®, Xemac®; Xentric®, Xetra®; Xetra-Gold®; Xpect®; Xpider®; XTF®; XTF Exchange Traded Funds®; We make markets work®. The following trademarks and service marks are used under license and are property of their respective owners:

- All MSCI indexes are service marks and the exclusive property of MSCI Barra.
- ATX®, CECE® and RDX® are registered trademarks of Vienna Stock Exchange AG.
- SLI®, SMI® and SMIM® are registered trademarks of SIX Swiss Exchange AG.
- The STOXX® indexes, the data included therein, and the trademarks used in the index names are the intellectual property of STOXX Limited and/or its licensors. Eurex derivatives based on the STOXX® indexes are in no way sponsored, endorsed, sold or promoted by STOXX and its licensors and neither STOXX nor its licensors shall have any liability with respect thereto.
- STOXX iSTUDIO® is a registered trademark of STOXX Ltd., Zug, Switzerland.
- "Bloomberg®" and the respective Bloomberg Commodity Indexes are service marks of Bloomberg Finance L.P. and its affiliates, including Bloomberg Index Services Limited ("BISL"), the administrator of the index (collectively, "Bloomberg") and have been licensed for use for certain purposes by Eurex.
- PCS® and Property Claim Services® are registered trademarks of ISO Services, Inc.
- Korea Exchange, KRX, KOSPI and KOSPI 200 are registered trademarks of Korea Exchange Inc.
- TRADEGATE® is a registered trademark of Tradegate AG Wertpapierhandelsbank.
- EEX® is a registered trademark of European Energy Exchange AG.
- Flexible is better.® is a registered trademark of Axioma, Inc.

The trademarks listed above do not represent a complete list. Information contained in this publication may be erroneous and/or untimely. All descriptions, examples and calculations contained in this publication are for illustrative purposes only and may be changed without further notice. Neither DBAG nor any entity of Deutsche Börse Group makes any express or implied representations or warranties regarding the information contained herein. This includes without limitation any implied warranty of the information's merchantability or fitness for any particular purpose and any warranty with respect to the accuracy, correctness, quality, completeness or timeliness of the information.

Neither DBAG nor any entity of Deutsche Börse Group shall be responsible or liable for any third party's use of any information contained in this publication under any circumstances. The information contained in this publication is not offered as and does not constitute investment advice, legal or tax advice, an offer or solicitation to sell or purchase any type of financial instrument.

#### List of abbreviations

The following list is limited to terminology and abbreviations, which are specific to Eurex. Basic IT terminology, such as FTP, TCP etc., is not explained in this document, which is aimed at technical roles (administrators) at participant sites.

Abbreviation or term	Description
AP	Access Point: One of its functions is to route data transactions to and from the back ends of the Deutsche Börse Group's systems.
CIC	Clearing Interface Channel: A network configuration bundling Eurex

Deutsche Börse Group	Deutsche Börse AG
N7 Network Access Guide	
	Version 2.1.9

Abbreviation or term	Description
	Clearing interfaces.
Co-location	Co-location refers to a data center accommodating both, the T7 back end infrastructure and the trading installations of T7 participants.  Deutsche Börse is providing such services in cooperation with Equinix Germany GmbH as a partner. Participants can rent rack space from Equinix in specific co-location rooms close to the back ends of the Exchange.
Common Report Engine	The Common Report Engine (CRE) allows the centralized provision of reports. Participants can retrieve reports and files from this report server using SFTP. The Common Report Engine is the sole source for reports from T7, Eurex Classic and Eurex Clearing's C7.
Common Upload Engine	The Common Upload Engine (CUE) allows admitted DBAG Group participants to upload participant data for dedicated services provided by DBAG Group.
EMDI	T7 Enhanced Market Data Interface
EOBI	T7 Enhanced Order Book Interface
ETI	T7 Enhanced Trading Interface
MDI	T7 Market Data Interface
RDI	T7 Reference Data Interface
Exchange	Exchange refers to the respective Deutsche Börse Group's electronic trading or clearing system.
F7 API	Eurex Repo's F7 application programming interface
iAccess	iAccess is the Internet based access for Participants using an encryption tunnel. Please note, iAccess is not identical to the T7 Internet based GUI access.
ISP	Internet Service Provider
Participant	A participant is a clearing member or a non-clearing member that is connected to the one of the trading markets.
MIC	Multi Interface Channel: A network configuration bundling T7 interfaces.
NetOps	Deutsche Börse Group Network Operations
PEX	Partner Exchanges on the Eurex T7 (XEEE) and Xetra T7 (XVIE, XMAL, XBUL, XLJB, XPRA, XZAG, XBUD) instances
TKAM	Technical Key Account Manager of Deutsche Börse
User	A user is a trader that logs into a trading system. e.g. into T7.
XFRA	The MIC code of the trading venue Börse Frankfurt

Deutsche Börse Group	Deutsche Börse AG
N7 Network Access Guide	
	Version 2.1.9

# **Contact information**

Overview of contact information		
Website for Eurex T7	www.eurex.com > Trade	
Website for Eurex Clearing	www.eurex.com > Clear	
Website for Eurex Repo F7	www.eurex.com > Markets > Eurex Repo	
Website for Eurex Buy In Agent	www.eurex.com > Markets > Buy-in Agent	
Website Xetra	www.xetra.com	
Deutsche Börse customer technical support	Please contact your dedicated Technical Key Account Manager by using your VIP telephone number or via email: <a href="mailto:cts@deutsche-boerse.com">cts@deutsche-boerse.com</a>	

# **Sources of information**

For further information concerning the T7 please visit the Eurex website (<u>www.eurex.com</u> > *Trade*), the Eurex Clearing website (<u>www.eurex.com</u> > *Clear*) and the Xetra website (<u>www.xetra.com</u>.)

The websites provide documents, such as circulars, functional and technical descriptions with additional pieces of information regarding participant-specific system configuration details.

The following table contains a list of references in regard to functional and technical documents.

Chapter reference or topic	What it is about	Link
Documentation for Eurex T7	Multiple topics	<u>www.eurex.com</u> > Trade > Tech
Documentation for Eurex Clearing	Multiple topics	<u>www.eurex.com</u> > Clear > Tech
Documentation for Xetra T7	Multiple topics	<u>www.xetra.com</u> > Technology
Documentation for Eurex Repo's F7	Multiple topics	<u>www.eurex.com</u> > Markets > Eurex Repo

# Deutsche Börse Group N7 Network Access Guide Version 2.1.9

# **Table of contents**

1. Introduction	11
1.1 Derivatives Markets T7 - Interface Landscape	11
1.2 Eurex Clearing - Interface Landscape	12
1.3 Eurex Repo's F7 - Interface Landscape	12
1.4 Xetra T7 - Interface Landscape	13
1.5 Börse Frankfurt T7 – Interface Landscape	13
1.6 Network Overview	13
1.6.1 Network Security	14
1.6.2 Network Failover / Last Mile Redundancy	15
2. Procedures and Responsibilities	16
2.1 Getting Connected	16
2.2 Consulting Call	16
2.3 End-to-End Test	17
2.4 Connection Test	17
2.5 Network Administration and Responsibilities	18
3. Network Connectivity	19
3.1 Connection Types	19
3.1.1 Leased Lines	19
3.1.2 iAccess (VPN)	19
3.1.3 Native Internet	20
3.1.4 10 Gbit/s Connections within Co-location	20
3.2 Connection Options	21
3.2.1 Two Leased Lines as the Standard Connection	21
3.2.2 Combined Connection - One Leased Line plus iAccess	22
3.2.3 Single Leased Line Connection	22
3.2.4 iAccess Connection	23
3.2.5 Native Internet Connection	24

Deutsche Börse Group	Deutsche Börse AG
N7 Network Access Guide	
	Version 2.1.9
3.2.6 10 Gbit/s Connections within Co-location	n 24
3.3 Asymmetrical routing on dual leased line con	nections 26
4. Eurex T7 Service Availability and Con	nectivity 28
4.1 Eurex T7 Multi Interface Channel (MIC)	28
4.1.1 Eurex T7 Interfaces on a Eurex MIC	29
4.1.2 Bandwidth	30
4.1.3 Eurex T7 Broadcast Availability	31
4.2 Eurex Clearing Interface Channel (CIC)	31
4.2.1 Eurex Clearing Interfaces on a CIC	32
4.2.2 Bandwidth	32
4.3 Eurex GUI Channel	32
4.4 Eurex 10 Gbit/s Connectivity	33
4.5 Eurex Risk Data Channel	33
4.5.1 Eurex Clearing Interfaces on the Risk Da	ata Channel 33
4.5.2 Bandwidth	33
4.6 Eurex Repo's F7 Channel	34
4.6.1 Eurex Repo's F7 Interfaces on a Eurex I	Repo's F7 channel 34
4.6.2 Bandwidth	34
5. Cash Markets Service Availability and	Connectivity 35
5.1 Cash T7 Multi Interface Channel	35
5.1.1 Cash Market Interfaces on a Cash T7 M	IIC 36
5.1.2 Bandwidth	36
5.1.3 Cash Market T7 Broadcast Availability	37
5.2 Cash T7 GUI Channel	37
5.3 Cash T7 10 Gbit/s Connectivity	38
6. Eurex T7 Interfaces	39
6.1 Eurex Exchange's T7 Transaction Interfaces	40
6.1.1 Eurex T7 ETI (Enhanced Trading Interfa	ace) 40
6.1.1.1 FTI Details for Furex T7 and FEX	41

#### Deutsche Börse Group Deutsche Börse AG N7 Network Access Guide Version 2.1.9 6.1.2 Eurex T7 Admin GUI, Eurex T7 Trader GUI and Eurex T7 Clearer GUI 44 6.1.2.1 Access to the T7 GUI webpage EUREX T7 45 6.1.2.2 Access to the T7 GUI webpage EEX 47 6.1.3 Eurex T7 FIX Gateway 50 6.1.4 Eurex T7 FIX LF Interface 52 6.1.4.1 Eurex T7 FIX LF Interface - Transport Layer Security 53 6.1.4.2 Eurex T7 FIX LF Interface - Details for Eurex 53 Eurex T7 FIX LF Interface - Details for EEX 6.1.4.3 54 6.2 Eurex Exchange's T7 - Broadcast Interfaces 55 6.2.1 Eurex T7 MDI (Market Data Interface) 55 6.2.1.1 MDI Details Eurex T7 56 6.2.1.2 MDI Details EEX 56 6.2.2 Eurex T7 EMDI (Enhanced Market Data Interface) 57 6.2.2.1 **EMDI Details Eurex T7** 58 6.2.2.2 **EMDI Details EEX** 59 6.2.3 Eurex T7 EOBI (Enhanced Order Book Interface) 60 6.2.3.1 **EOBI Details Eurex T7** 60 6.2.3.2 **EOBI Details EEX** 61 6.2.4 Eurex T7 EMDS (Extended Market Data Service) 61 **EMDS Details Eurex T7** 61 6.2.5 Eurex T7 Market Signals 63 MS Details Eurex T7 6.2.5.1 63 6.2.6 Eurex T7 RDI (Reference Data Interface) 63 6.2.6.1 **RDI Details Eurex T7** 64 6.2.6.2 **RDI Details EEX** 65 6.3 Eurex Clearing Interfaces 66 6.3.1 Eurex Clearing FIXML Interface 66 6.3.2 Trade Entry API 67 6.3.3 Eurex Clearing FpML Interface 68

Deutsche Börse	Group Deu	ıtsche Börse AG
N7 Network Access Guide		
	Vers	sion 2.1.9
6.3.4 Eur	exOTC Clear Margin Calculator API	68
6.3.5 Eur	rex Clearing GUIs	68
6.3.5.1	C7 Derivatives Clearing GUI	69
6.3.5.2	EurexOTC Clear GUI	69
6.3.5.3	EurexOTC Clear Margin Calculator GUI	70
6.3.5.4	Securities Clearing GUI	70
7. Common	Report Engine	72
8. Common	Upload Engine	73
9. Eurex Re	po's F7 Interfaces	74
9.1 Eurex R	epo's F7 Trading GUI	74
9.2 Eurex R	epo's F7 API	74
9.3 Eurex R	epo's F7 FIX Interface	75
10.Buy-ln Aç	gent Interfaces	76
10.1 Buy-In <i>A</i>	Agent Trading GUI	76
10.2 Buy-In <i>A</i>	Agent API	76
11.Cash T7 I	nterfaces	77
11.1 Cash T7	7 Transaction Interfaces	77
11.1.1 Cas	sh T7 ETI (Enhanced Trading Interface)	77
11.1.1.1	Cash T7 ETI - Details for Xetra T7	79
11.1.1.2	Cash T7 ETI - Details for Partner Exchanges	81
11.1.1.3	Cash T7 ETI - Details for Börse Frankfurt T7	82
11.1.2 Ca	sh T7 Admin GUI, Cash T7 Trader GUI and Cash T7 C	Clearer GUI 83
11.1.3 Ca	sh T7 FIX Gateway	89
11.1.3.1	Cash T7 FIX Gateway - Details for Xetra T7	90
11.1.3.2	Cash T7 FIX Gateway - Details for Partner Exchan	ges 90
11.1.3.3	Cash T7 FIX Gateway - Details for Börse Frankfurt	177 90
11.1.4 Ca	sh T7 FIX LF Interface	91
11.1.4.1	Cash T7 FIX LF Interface – Transport Layer Secur	ity 92
11.1.4.2	Cash T7 FIX LF Interface - Details for Xetra	92

#### Deutsche Börse Group Deutsche Börse AG N7 Network Access Guide Version 2.1.9 Cash T7 FIX LF Interface - Details for Xetra Vienna (incl. Partner Exchanges) 93 11.1.4.3 Cash T7 FIX LF Interface - Details for Börse Frankfurt T7 11.1.4.4 94 11.2 Cash T7 Broadcast Interfaces 94 11.2.1 Cash T7 MDI (Market Data Interface) 95 11.2.1.1 Cash T7 MDI - Details for Xetra T7 96 11.2.1.2 Cash T7 MDI - Details for Partner Exchanges 96 11.2.1.3 Cash T7 MDI - Details for Börse Frankfurt T7 97 11.2.2 Cash T7 EMDI (Enhanced Market Data Interface) 97 11.2.2.1 Cash T7 EMDI - Details for Xetra T7 98 11.2.2.2 Cash T7 EMDI - Details Partner Exchanges 98 11.2.2.3 Cash T7 EMDI - Details for Börse Frankfurt T7 99 11.2.3 Cash T7 EOBI (Enhanced Order Book Interface) 99 11.2.3.1 Cash T7 EOBI - Details Xetra T7 99 Cash T7 EOBI - Details for Partner Exchanges 11.2.3.2 100 11.2.3.3 Cash T7 EOBI - Details for Börse Frankfurt T7 101 11.2.4 Cash T7 EMDS (Extended Market Data Service) 101 11.2.4.1 Cash T7 EMDS Details for Xetra T7 102 11.2.4.2 Cash T7 EMDS Details for Partner Exchanges 103 11.2.4.3 Cash T7 EMDS Details for Börse Frankfurt T7 103 11.2.5 Cash T7 RDI (Reference Data Interface) 104 11.2.5.1 Cash T7 RDI Details for Xetra 104 11.2.5.2 Cash T7 RDI Details for Partner Exchanges 105 Cash T7 RDI Details for Börse Frankfurt T7 105 11.2.5.3 12. Network Usage Guidelines and List of IP Prefixes 106 12.1 Network Usage Guidelines 106 12.1.1 General considerations 106 12.1.2 Guidelines related to transaction data channels/order entry lines 106 12.1.3 Guidelines related to market data 107 12.2 Market-data packet classification in the IP protocol layer 108

Deutsche Börse Group	Deutsche Börse AG
N7 Network Access Guide	
	Version 2.1.9
12.3 Discard IP addresses	109
12.4 List of IP prefixes	113
13.Change log	119

Deutsche Börse Group	Deutsche Börse AG
N7 Network Access Guide	
	Version 2.1.9

# 1. Introduction

This document is intended for participants' network administrators and provides an overview of the network access options to T7 for derivatives (Eurex T7), the separate instances of T7 for Xetra (Xetra T7) and T7 for Börse Frankfurt (Börse Frankfurt T7) and Eurex Repo F7. Xetra T7 refers to the trading venue Xetra (XETR) and the Partner Exchanges (PEX) unless otherwise stated. Eurex T7 refers to the T7 instances for Eurex T7 (+ EEX) unless otherwise stated. The document contains the required technical background information to gain network access, such as router equipment information and port numbers for the configuration of firewalls.

Please note that this document focuses exclusively on the connectivity options of the T7 trading system, Eurex Repo's F7 and the Eurex Clearing interfaces.

The network connectivity concept is designed to reflect the requirements of the differing interface landscapes with the following components:

- High-bandwidth participant lines, based on Ethernet technology to address the higher bandwidth requirements of Eurex T7, Xetra T7 and Börse Frankfurt T7.
- The Multi Interface Channel (MIC) for trading, clearing and market data interfaces and a Clearing Interface Channel (CIC) for clearing services.
- Introduction of the GUI Channel for the T7 generation of GUI solutions and for the Eurex Clearing GUIs.
- Eurex Repo's F7 channel to connect to the F7 trading GUI and the F7 API.

This document focusses on the aspects of establishing general connectivity to the trading systems and is primarily intended for use by the network engineer and system administrator.

For a more detailed description of aspects of latency optimization, please refer to the presentation "Insights into trading system dynamics", which is updated regularly. The presentation is available on the Eurex website (<a href="http://www.eurex.com">http://www.eurex.com</a>) by following this link:

Support > Technology > T7

Or on the Xetra website (<a href="http://www.xetra.com">http://www.xetra.com</a>) by following this link:

Technology > T7 Trading Architecture > Publications

## 1.1 Derivatives Markets T7 - Interface Landscape

The launch of Deutsche Börse Group's trading platform Eurex T7 in December 2012 introduced a new trading interface landscape, replacing the existing trading interfaces. Legacy concepts such as the MISS infrastructure and VALUES API ceased to exist for Eurex at the end of 2013.

The same interface landscape is available for T7 and EEX, even if some Exchanges only support a subset of the interfaces or shared services.

Deutsche Börse Group	Deutsche Börse AG
N7 Network Access Guide	
	Version 2.1.9

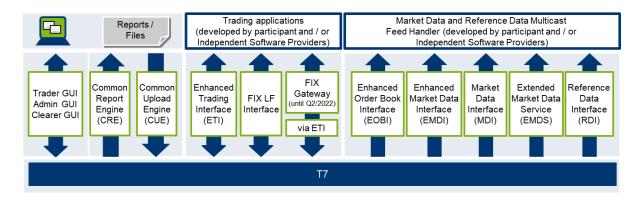


Figure 1: Eurex interface landscape

# 1.2 Eurex Clearing - Interface Landscape

In addition to the trading interface landscape, additional interfaces are available on the Eurex Clearing side, such as the Eurex Clearing FIXML Interface and the Eurex Clearing FpML Interface.

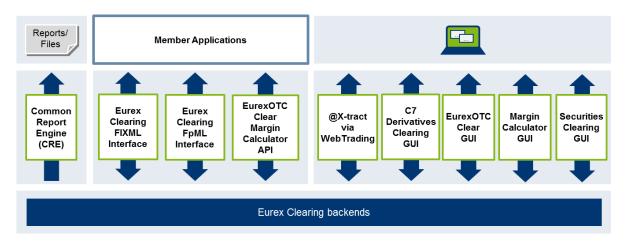


Figure 2: Eurex Clearing interface landscape

Over time, the new interface landscape will completely replace the legacy interfaces for clearing services (i.e .Eurex Clearing GUI @-extract)

# 1.3 Eurex Repo's F7 - Interface Landscape

Eurex Repo's F7 system contains a F7 trading GUI and an F7 API allowing third party software to connect to the new platform.

Deutsche Börse Group	Deutsche Börse AG
N7 Network Access Guide	
	Version 2.1.9

# 1.4 Xetra T7 - Interface Landscape

The following T7 interface landscape is available for Xetra T7 (XETR + PEX).

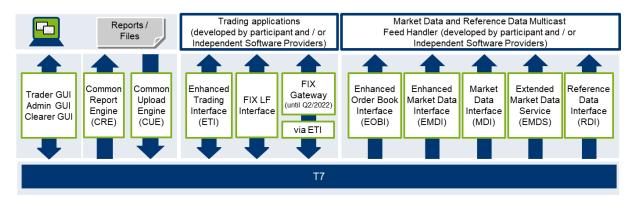


Figure 3: Xetra T7 interface landscape

# 1.5 Börse Frankfurt T7 – Interface Landscape

The following interface landscape is available for Börse Frankfurt T7 (MIC code: XFRA).

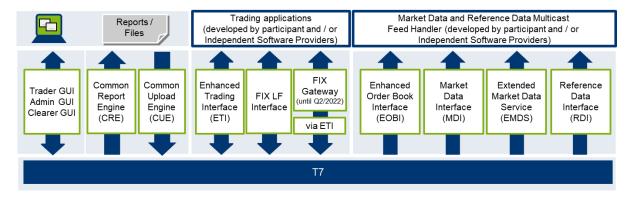


Figure 4: Börse Frankfurt T7 interface landscape

#### 1.6 Network Overview

To support the respective T7 services, Deutsche Börse Group has established an efficient infrastructure representing a dedicated global IP network. Access from a participant location to these services must always be established via the Deutsche Börse Group's IP network.

Any participant connection to the back end systems must be established via Access Points (AP). APs, to which leased lines connect are located throughout the world in major financial centers T7 participants are concentrated.

Alternatively, Deutsche Börse offers co-location services in our data center in Frankfurt.

Deutsche Börse Group	Deutsche Börse AG
N7 Network Access Guide	
	Version 2.1.9

This concept allows Deutsche Börse Group to extend its private network up to the demarcation point of the carrier at the participant's site. Each AP is connected to the respective hosts via redundant leased lines. Participants are connected to an AP via dedicated leased lines and/or via the Internet.

#### 1.6.1 Network Security

Security is achieved by executing several measures, one of which is the AP, which is the sole gateway between T7 back end hosts and participant installations. Several participant installations connect to the same AP. The functions and procedures implemented for an AP act as a firewall.

Typical IP services, such as Telnet, FTP, Finger, SMTP and RPC are not available via an AP. Passive and active security mechanisms are designed for all T7 routers to ensure that the individual participants systems cannot communicate with each other across the network. The AP acts as a shield between the participant device and the back end hosts of T7.

As shown in Figure , if Participant A tries to access the network of Participant B, then the AP will prevent any kind of communication in that direction.

In addition, the AP will stop any kind of unauthorized access to the back end. In the case of access via a VPN Internet connection, the participant is encouraged to use firewalls for additional security.

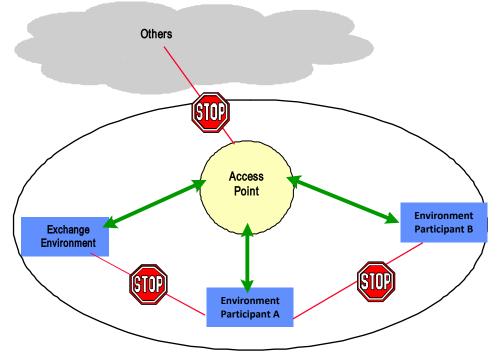


Figure 4: Access Point setup.

Two security features are established on all AP routers:

- Accessibility control feature: The IP networks belonging to installations of different participants are not reachable by others through the AP network.
- Transport control feature: The AP network only transports data belonging to the applicationspecific connection.

Deutsche Börse Group	Deutsche Börse AG
N7 Network Access Guide	
	Version 2.1.9

# 1.6.2 Network Failover / Last Mile Redundancy

T7 provides dual line options. Network failover is provided for the Layer 2 cross-site solution for leased line connectivity.

To enhance connectivity further, T7 offers redundant access to both sides for leased line connectivity.

The last mile redundancy enhancement facilitates a network routing failover in case a single circuit fails, while previously the client application was required to manage a failover to the other infrastructure side itself.

As a result of this improved last line redundancy IP prefixes are propagated via both T7 Ethernet WAN MIC/GUI connections in a dual connection setup. This also applies to redundant iAccess setups.

Please find a detailed list of IP prefixes in the Appendix.

This enhancement also enables T7 Participants to additionally increase their redundancy by using two instances of a redundant gateway protocol such as HSRP or VRRP in the T7 member LAN, thus avoiding impact of a member router failure.

Things to consider regarding last mile redundancy setup:

- When using a first hop gateway protocol such as HSRP or VRRP, the following should be considered.
  - Two HSRP/VRRP groups are recommended where each T7 facing router has one active group, so that static routes on servers/firewalls for side 1 prefixes point to the side 1 active group virtual IP, and for side 2 prefixes to the side 2 active group virtual IP.
  - Care should be taken to ensure that the active groups and static routes are aligned with the primary paths for side 1 or 2.
- If only one HSRP/VRRP group is used and the server static routes use this virtual IP address, then the use of the BGP local-preference feature should be considered, to give the A prefixes preference over the A circuit and B over the B circuit.
- If BGP routing filters are used on the routers facing T7 connectivity, the filters will need to be adapted to take advantage of the A/B failover via one circuit.
- If the new A/B failover is not desired, then BGP routing filters can be used to only enable the routes for the relevant side.

Deutsche Börse Group	Deutsche Börse AG
N7 Network Access Guide	
	Version 2.1.9

# 2. Procedures and Responsibilities

The following chapter deals with the procedures and responsibilities with regard to getting connected to the T7 back ends. Participants who would like to get connected are kindly asked for their cooperation in taking the necessary preparatory steps which are described below. The three major activities which are necessary for the participant to take part in are:

- consulting call
- end-to-end test
- connection test

Please contact your Technical Key Account Manager (TKAM) if you have any questions or comments with regard to the consulting call, the end-to-end test or the connection test (see Appendix for general contact information).

# 2.1 Getting Connected

The following aspects are essential for participants who would like to get access to the T7 and Eurex Clearing back ends. The participant is asked to:

- choose the desired access options and order the connection to the T7 trading systems by placing the connectivity order in the Member Section under <a href="https://membersection.deutsche-boerse.com/">https://membersection.deutsche-boerse.com/</a>
- acquire and configure the necessary hardware (router and switches)
- liaise with the dedicated TKAM of Deutsche Börse Group
- ensure that he has received and has access to the respective router configuration

#### 2.2 Consulting Call

All participants who wish to connect to T7, F7 and/or Eurex Clearing need to arrange a consulting call with their TKAM and take part in subsequent testing (end-to-end test and connection test).

The aim of a consulting call is to make ensure the following points:

- the participant is made aware of the relevant documentation
- the connection test is being properly prepared
- firewall and other restrictions and rules on the participant side are known and observed
- open questions from the participant are answered by the TKAM or a Deutsche Börse Network Operations (NetOps) staff member
- a final safety and sanity check before any changes are made

A consulting call is attended by:

- the respective TKAM in charge
- a Deutsche Börse Group NetOps staff member
- a participant's network engineer having access to hardware and configurations to be tested
- a project manager or assistant on the participant side (optional)

The TKAM will get in touch with his or her participant contact person to set up the date and time for the consulting call to take place.

Deutsche Börse Group	Deutsche Börse AG
N7 Network Access Guide	
	Version 2.1.9

#### 2.3 End-to-End Test

The goal of an end-to-end test is to make sure that:

- the participant line has been physically cabled
- data from one end can get through to the other end
- avoidable incidents or problems arising from malfunctioning physical connections can be prevented

The prerequisites for performing an end-to-end test are as follows:

- The participant line must have already been delivered
- The participant must have the line terminating on a device for which he may use temporary equipment, e.g. laptops
- The participant must take care of all necessary on-site planning for the end-to-end connection test, e.g. presence of remote hands in data centers
- Routers and trading services are excluded from the test

An end-to-end test is attended by:

- a Deutsche B\u00f6rse Group NetOps staff member and
- a participant's network engineer who is on-site.

The TKAM will get in touch with his or her participant contact person to set up the date and time for the end-to-end test to take place.

#### 2.4 Connection Test

The prerequisites for running a connection test are as follows:

- The consulting call must have been scheduled and must have taken place
- The end-to-end test must have been run

The goals of performing a connection test are:

- to check connectivity with regard to the new or changed infrastructure between the participant and the exchange
- to activate line monitoring

A connection test is attended by:

- a Deutsche Börse Group NetOps staff member
- a participant's network engineer who is on-site

The TKAM will get in touch with his or her participant contact person to agree upon the date and hour for the connection test to take place.

Deutsche Börse Group	Deutsche Börse AG
N7 Network Access Guide	
	Version 2.1.9

# 2.5 Network Administration and Responsibilities

The following table provides an overview of the respective responsibilities.

Role owner	Responsibilities	Definition
Deutsche Börse	Network administration and operation	Applies to network from back end to boundary of the carrier demarcation point at the participant's site
	All leased line connections	Procurement, installation and maintenance up to the demarcation point (includes cross connects in conjunction with co-location services)
Participant	Internet connection	Selection and provision of the Internet connection, selection of own Internet Service Provider (ISP)
	Internet connectivity and installation/configuration	Processing of Incidents and Problems
Ex	External hardware	Administration and operation of equipment beyond the connection to T7 (e.g. routers, workstations and other participant devices at participant sites)

Deutsche Börse Group	Deutsche Börse AG
N7 Network Access Guide	
	Version 2.1.9

# 3. Network Connectivity

This chapter provides an overview of the connectivity options enabling participants to gain access to T7 applications. In addition, it also provides technical background information regarding the available connection types and connection.

# 3.1 Connection Types

Three connection types are offered to participants: Leased line based connections, iAccess (VPN) connections and native Internet connections.

#### 3.1.1 Leased Lines

Connections with a service-specific dedicated bandwidth based on physical leased lines are provided. The type and the bandwidth of the underlying network connection is determined at the discretion of the Deutsche Börse deciding whether line sharing is to be applied.

#### Please note:

- 1 Gbit/s Ethernet connections in co-location are provided as Single-Mode-Fiber (SMF) without length normalization.
- 10 Gbit/s Ethernet connections in co-location are provided as Single-Mode-Fiber (SMF).
- Leased lines are always delivered in full duplex mode.

#### 3.1.2 iAccess (VPN)

The connection type iAccess is a point-to-point connection through the public Internet with an IPSecencrypted tunnel building a virtual private network (VPN) between the participant's network and a T7 Access Point. to use iAccess a participant is required to run a Cisco router at his own premises.

Please note that the GUI Channel is not offered on iAccess.

The VPN connection with a 256 bit AES¹ encryption ensures a secure data transfer over the Internet. T7 Exchange uses an authentication process with a Public Key Infrastructure (PKI) thus enabling communication in a closed user group.

The participant's infrastructure must meet the following connection requirements:

- An Internet connection is required from an ISP of the participant's choice. The bandwidth of the Internet connection should meet the bandwidth requirements of the iAccess connection.
- Internet access must be established by a router. The router for the Internet connection must meet the requirements of Deutsche Börse N7.

A static, registered public Internet IP address must be available at the participant's Internet connection (to be requested from the respective ISP). The encryption mechanism used for iAccess requires a static public IP address.

<sup>&</sup>lt;sup>1</sup> Existing connections are using a 168 bit 3DES encryption. The participant can continue to use this encryption.

Deutsche Börse Group	Deutsche Börse AG
N7 Network Access Guide	
	Version 2.1.9

#### 3.1.3 Native Internet

The native Internet connection type does not rely on an encrypted VPN through the Internet (see preceding chapter on iAccess), as these services (e.g. T7 Trader GUI, Common Report Engine) have a self-contained encryption mechanism for their traffic.

This type of connection is characterized by open internet traffic and does not have to be used exclusively for access to T7. Deutsche Börse recommends a dedicated Internet connection or a shared connection. Any connection to an ISP may be used. However, on the T7 side the usable bandwidth is limited to the bandwidth offered for the respective service.

#### 3.1.4 10 Gbit/s Connections within Co-location

Deutsche Börse offers 10 Gbit/s Ethernet dedicated cross connects in co-location to provide latency-sensitive applications with the fastest possible connection to T7. Two separate 10 Gbit/s connection options are available:

- Type 1 Market and reference data for T7 EMDI, T7 MDI, T7 EOBI, T7 Extended Market Data Service, and T7 RDI (Simulation and Production)
- Type 2 Transactions allowing access for T7 ETI, T7 FIX Gateway, Eurex Clearing FIXML Interface, Eurex Clearing FpML Interface, T7 Admin GUI and Common Report Engine (Simulation and Production)

Deutsche Börse Group	Deutsche Börse AG
N7 Network Access Guide	
	Version 2.1.9

# 3.2 Connection Options

Connection types are combined into connection options offered by Deutsche Börse and include the following combinations:

- Two leased lines as standard connection
- Combined connection one leased line plus iAccess
- Single leased line connection
- iAccess connection
- Native Internet connection
- 10 Gbit/s connections within co-location

#### 3.2.1 Two Leased Lines as the Standard Connection

The following setup of two leased lines offers the highest availability of all connection options outside co-location the participant can choose from.

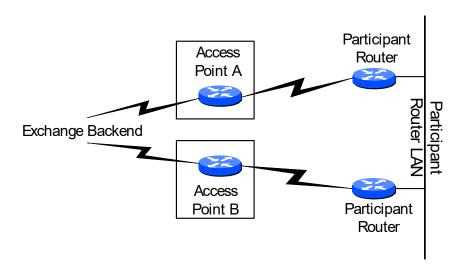


Figure 5: Connection via two leased lines

#### **Technical implementation:**

Deutsche Börse provides bandwidth on a leased line. If possible, two leased lines are ordered from different providers with separate infrastructure (separate cabling and technical components, i.e. dual rail concept). In geographic areas where multiple telecommunication providers are not available, measures ensuring the highest possible degree of redundancy are taken.

It is possible to terminate both connections in separate locations (split location). Deutsche Börse assigns the same private IP address range to both connections.

The provision, operation and administration of the interconnection between both participant locations (routers) are within the participant's responsibility.

Deutsche Börse Group	Deutsche Börse AG
N7 Network Access Guide	
	Version 2.1.9

#### 3.2.2 Combined Connection - One Leased Line plus iAccess

This solution offers high availability. The leased line is normally used as the primary connection and the iAccess connection is mostly used for backup purposes. However, both connections have equal rights connecting to Deutsche Börse.

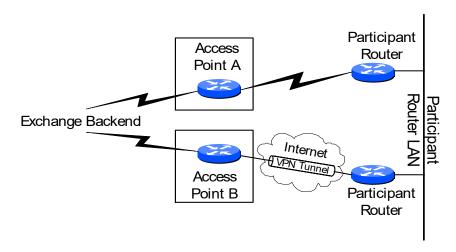


Figure 6: One leased line plus iAccess connection

#### **Technical implementation:**

Deutsche Börse provides bandwidth on a leased line whereas the participant is responsible for the provision and availability of the Internet connection. It is possible to terminate both connections in separate locations (split location). Deutsche Börse assigns the same private IP address range to both connections. The provision, operation and administration of the interconnection between both participant locations are the participant's responsibility.

The iAccess portion of the connection relies on an encrypted Internet VPN, which is why the participant router must be a Cisco model.

#### 3.2.3 Single Leased Line Connection

The single leased line connection provides a basic connection to the Deutsche Börse back end e.g. T7). As the single line option does not allow for a line failover, single leased line connections are normally not intended for trading installations but may be suitable for disaster recovery and participant's backup locations. A single line does not have full access to the infrastructure. In addition, participants are at a disadvantage if they only take a single line for market data.

Please note that Eurex Clearing members are required to have redundant connections, such as connections with two leased lines or combined connections (one leased line and one iAccess connection) or two iAccess connections.

Deutsche Börse Group	Deutsche Börse AG
N7 Network Access Guide	
	Version 2.1.9

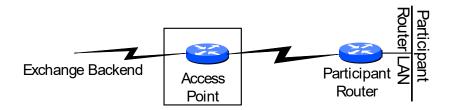


Figure 7: Single leased line connection

#### **Technical implementation:**

Deutsche Börse provides bandwidth on a leased line. The participant router is supposed to meet the Deutsche Börse router requirements.

#### 3.2.4 iAccess Connection

The connection option iAccess is a permanent point-to-point connection through the public Internet with an IPSec-encrypted tunnel building a virtual private network (VPN) between the participant's network and a Deutsche Börse Access Point.

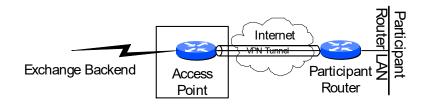


Figure 8: iAccess connection

#### **Technical implementation:**

For newly created iAccess connections the participant's infrastructure must meet the connection requirements listed below. Previously created iAccess connections using EIGRP instead of BGP WAN as GRE over IPSEC remain as they are.

- The Internet connection must be from an ISP of the participant's choice
- The Internet connection bandwidth must meet the iAccess bandwidth requirements
- A static, registered public Internet IP of the customers' Internet Service Provider (ISP) must be provided to Deutsche Börse (DBAG) during the connectivity process
- BGP WAN peering requires the participant to run a router at his premise (firewalls are not supported).
- GRE over IPSec (encrypted tunnel) with an AES 256 bit key is applied.
- DBAG uses an authentication process with a Public Key Infrastructure (PKI) and will provide the certificate (during the connection test the customer router would need to connect to

Deutsche Börse Group	Deutsche Börse AG
N7 Network Access Guide	
	Version 2.1.9

http://193.29.78.250:10081/cgi-bin/pkiclient.exe to download the certificate). Pre-shared keys are not in use.

#### 3.2.5 Native Internet Connection

The native Internet connection is suitable for Deutsche Börse applications with a self-contained encryption mechanism for the participant's traffic, which does not rely on an encrypted VPN through the Internet, such as the T7 Trader GUI, the C7 Derivatives Clearing GUI or the Common Report Engine.

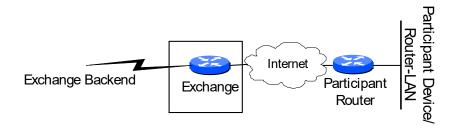


Figure 9: Native Internet connection

#### **Technical implementation:**

This connection option is based on open and unencrypted Internet traffic. The available bandwidth is primarily determined by the participant's individual Internet access. The respective Deutsche Börse service defines how much bandwidth is required (for instance, the bandwidth required per open T7 Trader GUI screen). The participant is responsible for the provisioning of his Internet connection.

#### 3.2.6 10 Gbit/s Connections within Co-location

Deutsche Börse offers 10 Gbit/s Ethernet dedicated cross connects in co-location to provide latency-sensitive applications with the fastest possible connection to T7.

Please note: One cross-connect option can serve only one type of data, either market and reference data or transaction data.

The 10 Gbit/s connection offering is coupled with co-location services provided by Equinix as the service provider in the co-location data center. Roles and responsibilities are defined as follows:

Role owner	Responsibilities	Definition
Deutsche Börse	Port in T7	One 10 Gbit/s port, provided at a patch field
Equinix as service provider	External co-location service	Rack and cabinet space for the participant's hardware components
Participant	Connection between patch field in participant rack and participant device	Providing and operating own hardware devices as well as the connection within the participant rack

Deutsche Börse Group	Deutsche Börse AG
N7 Network Access Guide	
	Version 2.1.9

#### **Technical implementation:**

T7 participants are able to operate dedicated 10 Gbit/s cross connects for each interface as a direct port (1) or switch port (2) connection, as indicated in the figure below.

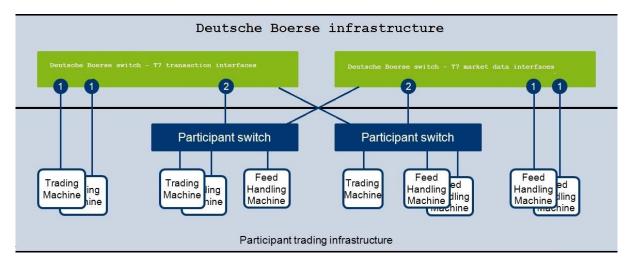


Figure 10: 10 Gbit/s peerless layer 2 connection to server or switch

The 10 Gbit/s connections are characterized as follows:

- 10 Gbit/s connections are always provided as Single-Mode-Fiber (SMF).
- A 10 Gbit/s connection is based on a peerless layer 2 connection with no support for routing or PIM protocols.
- 10 Gbit/s connections allow for a direct connection of a server or via an own layer 2 switch. In both options, a direct connection to the Deutsche Börse switch is established.
- Participants are free to use any hardware vendor. Deutsche B\u00f6rse does not make any restrictions.
- Each connection has a /25 subnet (participant LAN) assigned. Two connections form a redundant pair having two consecutive /25 subnets are assigned via different APs.
- Provision of only one service type per fiber, i.e. either T7 Enhanced Market Data Interface or T7 Enhanced Trading Interface.
- No Quality of Service (QoS<sup>2</sup>) mechanisms are supported by 10 Gbit/s connections.

The 10 Gbit/s connections allow connecting either a layer 2 switch or a server directly to the Deutsche Börse switch. If a server is connected, the following prerequisites apply:

- Provide access to both Simulation and Production environments.
- Connected servers need a logical interface, e.g. a physical Network Interface Card (NIC) or a virtual dot1Q interface.

<sup>&</sup>lt;sup>2</sup> The DSCP (Differentiated Services) field in the IP header may be used to signal that a market data packet contains potential trigger information.

Deutsche Börse Group	Deutsche Börse AG	
N7 Network Access Guide		
	Version 2.1.9	

 The logical interface must be configured in the subnet assigned by Deutsche Börse (participant LAN).

# 3.3 Asymmetrical routing on dual leased line connections

Several interfaces of Deutsche Börse AG, Eurex Repo, or Eurex Clearing have only one common source IP subnet for both data centers:

- Eurex Repo F7 API
- Eurex Repo F7 GUI
- Eurex Clearing FIXML Interface
- Eurex Clearing FpML Interface
- Enhanced Risk Solution
- EurexOTC Clear Margin Calculator API
- Eurex Clearing GUI

Participants with dual connectivity to Deutsche Börse (i.e. a pair of leased line, one leased line and an iAccess/Internet backup or a dual iAccess connection) should be aware that the use of Dynamic NATing on their Edge router towards Deutsche Börse may lead to connection difficulties resulting from asymmetrical routing.

Asymmetrical routing means, in a dual leased line setup packets sent via one line (i.e. "A") might see response packets on the other line (i.e. "B").

The line used for response packages might change at any time and without warning, i.e. in case of a hardware or line failure within DBAG N7 network or even during regular network maintenance on either side.

Also, with dual connectivity to Deutsche Börse, the use of a first-hop redundancy protocol (e.g. VRRP, HSRP) in the participant LAN for the IP gateway address to the new networks should be considered. This way, connectivity in the event of a participant router failure can be ensured.

Deutsche Börse Group	Deutscl	ne Börse	Group
----------------------	---------	----------	-------

#### N7 Network Access Guide

Deutsche Börse AG

Version 2.1.9

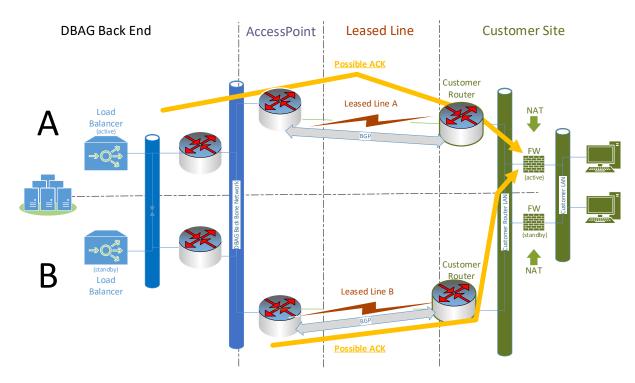


Figure: Asymmetrical routing

Deutsche Börse Group	Deutsche Börse AG
N7 Network Access Guide	
	Version 2.1.9

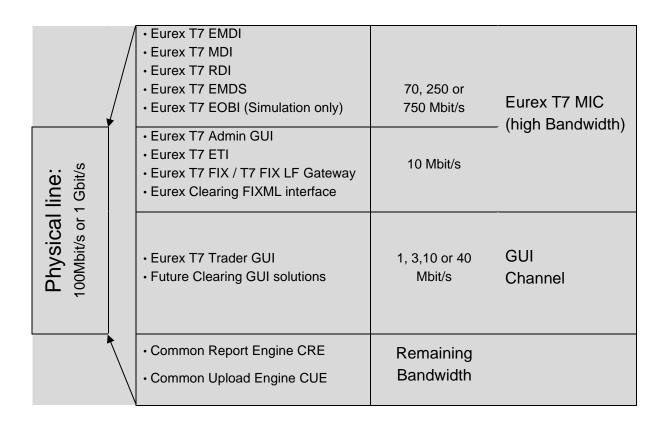
# 4. Eurex T7 Service Availability and Connectivity

To separate services and to support Quality of Service (QoS³) concepts for services running on a leased line or via an iAccess Internet VPN, Deutsche Börse uses a concept based on traffic shaping. This includes the configuration of a Multi Interface Channel, a Clearing Interface Channel, a GUI Channel, and Risk Data Channel.

## 4.1 Eurex T7 Multi Interface Channel (MIC)

The Eurex Multi Interface Channel (MIC) as a separation of bandwidth using traffic shaping mechanisms combines Eurex interfaces. To avoid any interference of multicast-based market/reference data and transactional data within a MIC, a traffic shaping mechanism is used to separate market/reference data from the transactional interfaces (from 5 Mbit/s MIC onwards).

In addition to the Eurex MIC a leased line can carry more channels, such as a GUI Channel or channels for Xetra T7, Börse Frankfurt T7 or other exchanges of Deutsche Börse Group, all separated by traffic shaping mechanisms. However, the MIC cannot be on the same leased line/iAccess connection as the Clearing Interface Channel. The following figure provides an exemplary overview of the channel configuration for high and low bandwidth lines.



\_

<sup>&</sup>lt;sup>3</sup> The DSCP (Differentiated Services) field in the IP header will be used to signal that a market data packet contains potential trigger information.

Deutsche Börse Group	Deutsche Börse AG
N7 Network Access Guide	
	Version 2.1.9

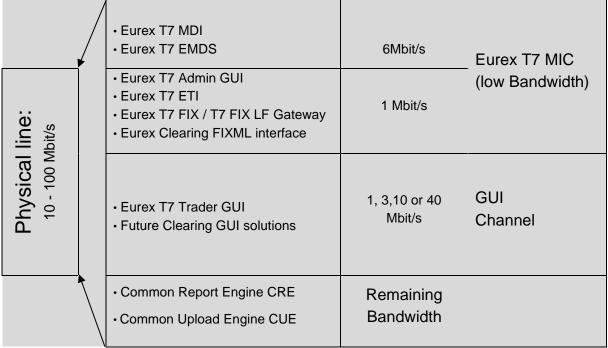


Figure 11: Configuration of Eurex MIC and additional channels on two types on leased lines

#### 4.1.1 Eurex T7 Interfaces on a Eurex MIC

Within a Eurex T7 MIC, access to the following Eurex interfaces is possible:

- Eurex T7 EMDI (Enhanced Market Data Interface, only on high bandwidth MICs)
- Eurex T7 RDI (Reference Data Interface, only on high bandwidth MICs)
- Eurex T7 MDI (Market Data Interface)
- Eurex T7 EOBI (Full orderbook information) Simulation access
- Eurex T7 EMDS (Extended Marked Data Service)
- Eurex T7 Admin GUI
- Eurex T7 ETI (Enhanced Trading Interface)
- Eurex T7 FIX Gateway / Eurex T7 FIX LF Interface
- Eurex Clearing FIXML Interface
- Eurex Clearing FpML Interface

Please note: To access the WebSphere MQ infrastructure for the Eurex Clearing FIXML Interface and Eurex Clearing FpML Interface, a z/OS channel is required. Please contact your TKAM for further details.

Additionally, Eurex T7 EOBI for production is available on 10 Gbit/s lines in co-location.

Deutsche Börse Group	Deutsche Börse AG	
N7 Network Access Guide		
	Version 2.1.9	

#### 4.1.2 Bandwidth

The availability of the Eurex market data interface for un-netted market data (Eurex EMDI) and reference data (Eurex RDI) within a Eurex T7 MIC depends on the bandwidth of the leased line the Eurex MIC is configured on.

Currently Eurex offers MICs are currently offered in various the following bandwidth options:

- 760 Mbit/s for un-netted market data via Eurex T7 EMDI is recommended to provide unnetted market data for a broad set of options (all market data) and futures products and for reference data via Eurex T7 RDI.
- 260 Mbit/s for un-netted market data via Eurex T7 EMDI is suitable for a subset of options and futures products and for reference data via Eurex T7 RDI.
- 80 Mbit/s for un-netted market data via Eurex T7 EMDI is suggested for futures products and only a small subset of options products (e.g. for users in the United States) and for reference data via Eurex RDI.
- 7 Mbit/s (2 or 1.5 Mbit/s in some regions) for netted market data via Eurex T7 MDI only.
   Un-netted market data via Eurex T7 EMDI and reference data via Eurex T7 RDI are not available in this configuration (reference data must be obtained from the reference data file).

Please note that Eurex T7 MDI and the Eurex T7 EMDS are available for all bandwidth options. Eurex T7 EOBI is available on 10 Gbit/s lines only.

Deutsche Börse Group	Deutsche Börse AG
N7 Network Access Guide	
	Version 2.1.9

# 4.1.3 Eurex T7 Broadcast Availability

The following table shows which services are available for which connectivity.

Simulation	Co-Location	760 Mbit/s	260 Mbit/s	80 Mbit/s	7 Mbit/s
Eurex EMDI	Х	Х	Х	Х	
Eurex EOBI	Х	Х	Х	Х	
Eurex RDI	Х	Х	Х	Х	
Eurex MDI	Х	Х	Х	Х	Х
Eurex EMDS	Х	Х	Х	Х	Х

Production	Co-Location	760 Mbit/s	260 Mbit/s	80 Mbit/s	7 Mbit/s
Eurex EMDI	Х	Х	Х	Х	
Eurex EOBI	Х				
Eurex RDI	Х	Х	Х	Х	
Eurex MDI	Х	Х	Х	Х	Х
Eurex EMDS	Х	Х	Х	Х	Х

# 4.2 Eurex Clearing Interface Channel (CIC)

The Eurex Clearing Interface Channel (CIC) uses exactly the same technology as the Eurex MIC. The Eurex CIC is available for customers of Eurex Clearing, which have no legal contract with Eurex Frankfurt to enable these customers access to the Eurex Clearing FIXML Interface and the Eurex Clearing FpML Interface. The Eurex CIC and the Eurex MIC cannot share the same leased line/iAccess connection.

Deutsche Börse Group	Deutsche Börse AG	
N7 Network Access Guide		
	Version 2.1.9	

The following figure provides an exemplary overview of the channel configuration:



Figure 12: Configuration of CIC and additional channels

# 4.2.1 Eurex Clearing Interfaces on a CIC

Within a Eurex Clearing CIC access to the following Eurex Clearing interfaces are possible:

- Eurex Clearing FIXML Interface
- Eurex Clearing FpML Interface

#### 4.2.2 Bandwidth

CICs are currently available in the following bandwidth options:

- Up to 1 Mbit/s
- 5 Mbit/s

## 4.3 Eurex GUI Channel

Access to the T7 GUIs for Eurex and Eurex Clearing GUI solutions (e.g. Eurex T7 Trader GUI, Eurex T7 Admin GUI and C7 Derivatives Clearing GUI) is available via the GUI Channel on leased lines or via Internet connections.

A GUI Channel can be ordered in the Member Section with various bandwidth options. Eurex currently offers 1 Mbit/s, 3 Mbit/s, 10 Mbit/s and 40 Mbit/s GUI Channels. The 40 Mbit/s GUI Channel is not offered for Eurex Clearing only members.

Deutsche Börse Group	Deutsche Börse AG	
N7 Network Access Guide		
	Version 2.1.9	

The maximum bandwidth requirement per open Eurex T7 GUIs is approximately 300 Kbit/s. Based on this assumption a maximum of three concurrently open Eurex T7 GUIs sessions can be used per 1 Mbit/s GUI Channel.

Technically, a GUI Channel on a leased line is configured using traffic shaping mechanisms, similar to the Multi Interface Channel.

Please note: A GUI Channel can be ordered in conjunction with a Eurex MIC or as a stand-alone product. Eurex currently offers the stand-alone GUI channel with 5 Mbit/s, 10 Mbit/s and 40 Mbit/s.

In addition to the GUI Channel configured on a leased line, access to the Eurex T7 Trader GUI, Eurex T7 Admin, C7 Derivatives Clearing GUI, EurexOTC Clear GUI, the EurexOTC Clear Margin Calculator GUI and the Securities Clearing GUI is also possible via Internet connections.

Eurex does not limit the number of open GUIs that can be used via Internet connections and the limitation depends on the bandwidth of the participant's Internet access.

## 4.4 Eurex 10 Gbit/s Connectivity

In addition to the Eurex MIC-based connectivity, Deutsche Börse will also offer 10 Gbit/s connections in co-location. Please note that this connectivity will be offered for either market data (Eurex T7 EMDI standalone, Eurex T7 EOBI standalone or a combined T7 EMDI/ T7 EOBI connection) or transactions (e.g. via Eurex T7 ETI and/or the Eurex T7 FIX / Eurex T7 FIX LF Gateway). Simulation access to the T7 trading architecture is also available on 10 Gbit/s connections.

#### 4.5 Eurex Risk Data Channel

The Risk Data Channel combines network traffic for the risk related systems of Eurex Clearing. Figure 12: Configuration of CIC and additional channels provides an exemplary overview of the channel configuration.

#### 4.5.1 Eurex Clearing Interfaces on the Risk Data Channel

Within a Risk Data Channel, access to the following Eurex Clearing interfaces is possible:

- Enhanced Risk Solution
- EurexOTC Clear Margin Calculator API

#### 4.5.2 Bandwidth

The Risk Data Channel is currently offered in various bandwidth options:

- 1 Mbit/s: This bandwidth is sufficient for the Enhanced Risk Solution or for low bandwidth requirements for the EurexOTC Clear Margin Calculator API.
- 5 Mbit/s: This bandwidth is recommended for a shared usage of the Enhanced Risk Solution and the EurexOTC Clear Margin Calculator API or for high bandwidth requirements for the EurexOTC Clear Margin Calculator API.

Please note: to access the WebSphere MQ infrastructure for the EurexOTC Clear Margin Calculator API, a z/OS channel is required. Please contact your TKAM for further details.

Deutsche Börse Group	Deutsche Börse AG	
N7 Network Access Guide		
	Version 2.1.9	

# 4.6 Eurex Repo's F7 Channel

A single dedicated channel for Eurex Repo's F7 can be placed on a leased line alone or together with an existing Multi Interface channel.

# 4.6.1 Eurex Repo's F7 Interfaces on a Eurex Repo's F7 channel

Within a Eurex Repo F7 channel, access to the following Eurex Repo F7 interfaces is possible:

- Eurex Repo F7 Trading GUI
- Eurex Repo F7 API

#### 4.6.2 Bandwidth

The Eurex Repo F7 channel is currently offered in various bandwidth options depending on the number of users running over the channel.

Number of active users	Bandwidth Option
1	0.5 Mbit/s
Up to 2	1.0 Mbit/s
Up to 6	3.0 Mbit/s
Up to 12	5.0 Mbit/s
Up to 25	10.0 Mbit/s

Deutsche Börse Group	Deutsche Börse AG	
N7 Network Access Guide		
	Version 2.1.9	

# 5. Cash Markets Service Availability and Connectivity

#### 5.1 Cash T7 Multi Interface Channel

The Cash T7 Multi Interface Channel (MIC) as a separation of bandwidth using traffic shaping mechanisms combines cash market interfaces. To avoid any interference of multicast-based market/reference data and transactional data within a MIC, a traffic shaping mechanism is used to separate market/reference data from the transactional interface.

In addition to the Cash T7 MIC, a leased line can carry more channels, such as a GUI Channel or channels for Eurex T7, Börse Frankfurt T7 or other Deutsche Börse Group markets/exchanges, all separated by traffic shaping mechanisms.

Please note, the services listed below and the term Cash T7 apply to both trading venues Xetra T7 (XETR + PEX) and Börse Frankfurt T7 (XFRA) unless otherwise stated.

		<ul> <li>Cash T7 EMDI (Xetra T7 only)</li> <li>Cash T7 MDI</li> <li>Cash T7 RDI</li> <li>Cash T7 EMDS</li> <li>Cash T7 EOBI (Simulation only)</li> </ul>	70 or 190 Mbit/s	Cash T7 MIC (high Bandwidth)
line:	Cash T7 ETI     Cash T7 FIX / T7 FIX LF Gateway     Cash T7 Admin GUI	10 Mbit/s	Cash (high Ba	
Physical line: 100Mbit/s or 1 Gbit/s		Cash T7 Trader GUI     Cash T7 Clearer GUI	1 Mbit/s, 3 Mbit/s, 10 Mbit/s or 40 Mbit/s	GUI Channel
		Other DBAG Services     (if necessary and possible)	Remaining Bandwidth	

Deutsche Börse Group	Deutsche Börse AG	
N7 Network Access Guide		
	Version 2.1.9	

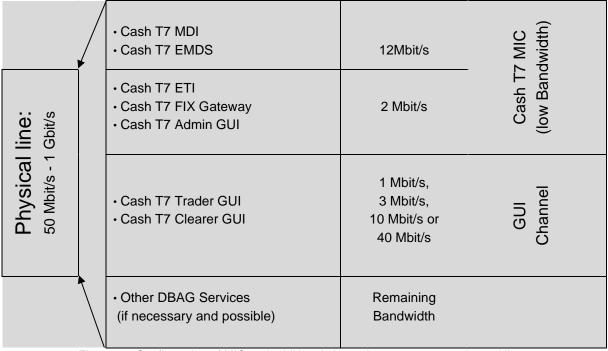


Figure 13: Configuration of MIC and additional channels on two types on leased lines

#### 5.1.1 Cash Market Interfaces on a Cash T7 MIC

Within a Cash T7 MIC, access to the following cash market interfaces is possible:

- Cash T7 EMDI (Enhanced Market Data Interface, unnetted market data on highbandwidth lines only). Available for Xetra T7 + PEX only
- Cash T7 EMDS (Extended Market Data Service)
- Cash T7 MDI (Market Data Interface, netted market data)
- Cash T7 EOBI (Full orderbook information, Simulation access only)
- Cash T7 RDI (Reference Data Interface)
- Cash T7 ETI (Enhanced Trading Interface)
- Cash T7 FIX Gateway / T7 FIX LF Interface
- Cash T7 Admin GUI

Additionally, Cash T7 EOBI for production is available on 10 Gbit/s lines in co-location.

#### 5.1.2 Bandwidth

The availability of the market data interface for un-netted market data from Xetra T7 (Cash T7 EMDI) and Cash T7 market reference data (Cash RDI) within a MIC depends on the bandwidth of the leased line the MIC is configured on.

Deutsche Börse Group	Deutsche Börse AG
N7 Network Access Guide	
	Version 2.1.9

The required bandwidth of the MIC particularly depends on the market and reference data interface, which will be required for T7:

- 200 Mbit/s the highest bandwidth option for a MIC is recommended if Cash T7 EMDI will be used to subscribe full un-netted market data (Xetra T7 only) or Cash T7 RDI is will be used for the receipt of reference data.
- **80 Mbit/s** this option should be chosen if un-netted market data via Cash T7 EMDI is required for a subset of instruments.
- 14 Mbit/s this option is suggested if netted market data via Cash T7 MDI is sufficient. Un-netted market data via Cash T7 EOBI/EMDI and reference data via Cash T7 RDI cannot be received via this connectivity option.

Please note that Cash T7 MDI and the Cash T7 EMDS services are available for all bandwidth options. Cash T7 EOBI market data for production is available on 10 Gbit/s lines only.

## 5.1.3 Cash Market T7 Broadcast Availability

The following table shows which services are available for which connectivity.

Simulation	Co-Location	200 Mbit/s	80 Mbit/s	14 Mbit/s
Cash T7 EMDI (Xetra T7 only)	Х	Х	Х	
Cash T7 EOBI	Х	Х	Х	
Cash T7 RDI	Х	Х	Х	
Cash T7 MDI	Х	Х	Х	Х
Cash T7 EMDS	x	х	x	x

Production	Co-Location	200 Mbit/s	80 Mbit/s	14 Mbit/s
Cash T7 EMDI (Xetra T7 only)	Х	Х	Х	
Cash T7 EOBI	Х			
Cash T7 RDI	Х	Х	Х	
Cash T7 MDI	Х	Х	Х	Х
Cash T7 EMDS	Х	Х	Х	х

## 5.2 Cash T7 GUI Channel

Access to the T7 GUI solutions for the cash markets will be available via a dedicated GUI-channel on leased lines or via internet.

Deutsche Börse Group	Deutsche Börse AG
N7 Network Access Guide	
	Version 2.1.9

GUI-channels can be ordered with various bandwidth options. Deutsche Börse will offer 1 Mbit/s, 3 Mbit/s, 10 Mbit/s and 40 Mbit/s GUI-channels (in conjunction with a Cash T7 MIC). A GUI-channel of 7 Mbit/s or 40 Mbit/s will also be offered separately without a Cash T7 MIC.

The maximum bandwidth requirement per open Cash T7 Trader GUI is estimated to be approximately 300 Kbit/s. Based on this assumption, a minimum of three concurrently open Cash T7 Trader GUIs can be used per 1 Mbit/s GUI-channel. Technically, a GUI Channel on a leased line is configured using traffic shaping mechanisms, similar to the Multi Interface Channel.

In addition to the GUI-channel, access to the Cash T7 Trader GUI is also possible via internet. The number of open Cash T7 Trader GUIs that can be used via the internet is not limited. However, the number of Cash T7 Trader GUIs is limited by the bandwidth of the participant's internet access.

## 5.3 Cash T7 10 Gbit/s Connectivity

In addition to the T7 Cash MIC-based connectivity, Deutsche Börse also offers 10 Gbit/s connections in co-location. Please note that this connectivity is offered for either market data (Cash T7 EMDI standalone for Xetra T7, Cash T7 EOBI standalone for Xetra T7 and/or Börse Frankfurt T7 or a combined Cash T7 EMDI/ Cash T7 EOBI connection) or transactions (e.g. via Cash T7 ETI and/or the Cash T7 FIX / Cash T7 FIX LF Gateway). Simulation access to the T7 trading architecture is also available via 10 Gbit/s connections.

Deutsche Börse Group	Deutsche Börse AG
N7 Network Access Guide	
	Version 2.1.9

## 6. Eurex T7 Interfaces

To use both Eurex trading and clearing services, participants require access to both systems:

- For order book trading of any Eurex products, access to T7 is necessary.
- For clearing purposes (trade maintenance, position management, etc.) access to the Eurex classic system must be maintained.
- For the usage of functionality offered by the new Eurex Clearing C7 system, access to the Eurex Clearing C7 system is required.

Access to Eurex trading and clearing interfaces is only possible using the connection options as described in chapter 3.2 with the configuration of a Multi Interface Channel or a Clearing Interface Channel and a GUI Channel respectively as described in chapter 4.1.

To gain access to the Eurex interfaces, connections to certain servers/gateways identified by certain IP addresses and ports and/or multicast IP addresses must be allowed from the participant's network. This chapter describes the Eurex Exchange's T7 trading and Eurex Clearing interfaces and lists IP addresses and ports necessary for access via these interfaces.

The following table contains an overview of the available interfaces of Eurex Exchange's T7, the Eurex Clearing interfaces and common interfaces:

Eurex Exchange's T7 interfaces	Eurex Clearing interfaces	Common Services
Eurex T7 ETI Eurex T7 FIX / T7 FIX LF Interface Eurex T7 EMDI Eurex T7 EOBI Eurex T7 MDI Eurex T7 EMDS Eurex T7 RDI Eurex T7 Trader GUI Eurex T7 Admin GUI	Eurex Clearing FIXML Interface Eurex Clearing FpML Interface Eurex Enhanced Risk Solution EurexOTC Clear Margin Calculator API C7 Derivatives Clearing GUI EurexOTC Clear GUI EurexOTC Clear Margin Calculator GUI Securities Clearing GUI	Common Report Engine

Eurex T7 refers to the T7 instance for Eurex T7 (including EEX) unless otherwise stated.

Deutsche Börse Group	Deutsche Börse AG
N7 Network Access Guide	
	Version 2.1.9

## 6.1 Eurex Exchange's T7 Transaction Interfaces

### 6.1.1 Eurex T7 ETI (Enhanced Trading Interface)

Eurex T7 ETI is an asynchronous message-based interface. A connection between participants and Eurex is established via a TCP/IP connection. The interface is session-oriented. A session is established between the participants' machine and a Eurex T7 ETI gateway. The gateways types available are partition specific (PS) and low frequency (LF).

The PS gateways allow routing only to a specific partition. Sessions may login to only one partition specific gateway at a time and have to specify the partition Id in their initial connection request. Low frequency gateways allow routing to all partitions. To ensure an optimal load balancing of the LF sessions to the LF trading gateways, recommended primary and backup trading gateways are assigned to LF sessions during the ordering process. The recommended LF trading gateways for a session can be found in the "ETI Session Details" window or the configuration printout which are available in the respective member section under the "Technical Connection > Current configuration" option. A full list of the IP addresses for the active/standby PS gateways and the LF trading gateways are provided below (see 6.1.1.1).

Please note that PS gateways are available only for the Eurex Market (MIC: XEUR). Access to the EEX market (MIX: XEEE) is provided via low-frequency gateways only.

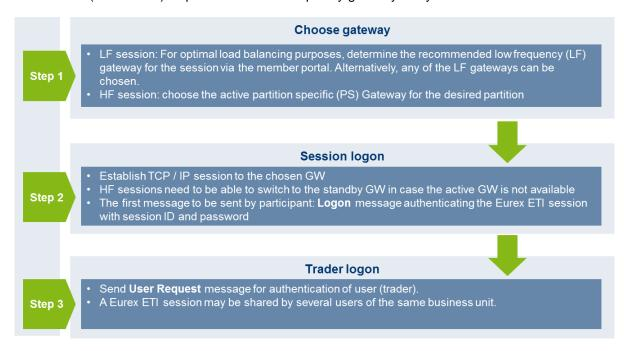


Figure 14: Eurex T7 ETI session logon process

The T7 gateway infrastructure is built redundantly, as indicated in the figure below. A set of gateways including the low frequency trading gateways for low frequency (LF) sessions and partition specific gateways for high frequency (HF) sessions primarily attached to one line connection of a participant.

A redundancy link between side A and side B exists to ensure network failover for redundant two leased line installations and guarantees that all gateways are reachable via a single line in case of a failure. The redundancy link introduces additional latency of more than 50  $\mu$ s and should therefore be actively used in emergency situations only.

Deutsche Börse Group	Deutsche Börse AG
N7 Network Access Guide	
	Version 2.1.9

For this reason, participants are advised to order a redundant leased line setup (connection option with two leased lines). If one leased line connection fails, the other connection gateway and the corresponding set of LF and PS gateways can still be accessed.

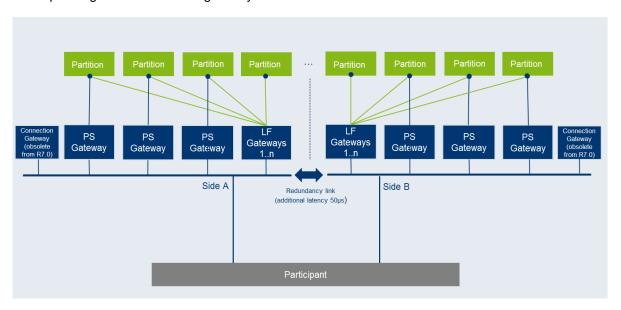


Figure 15: Eurex T7 ETI gateway infrastructure

## 6.1.1.1 ETI Details for Eurex T7 and EEX

Environ-	Gateway	IP subnets		Ports	Protocol
ment	type	Side A	Side B		
Production	LF trading gateways	193.29.91.64/27	193.29.91.96/27	19006	TCP/IP
Produ	PS trading gateways*1	193.29.91.128/27	193.29.91.160/27	19043	TCP/IP
Simulation	LF trading gateways	193.29.89.64/27	193.29.89.96/27	19506	TCP/IP
Simu	PS trading gateways*1	193.29.89.128/27	193.29.89.160/27	19543	TCP/IP

<sup>\*1 =</sup> only available for Eurex T7 (not for EEX)

Deutsche Börse Group	Deutsche Börse AG
N7 Network Access Guide	
	Version 2.1.9

IP addresses of the ETI gateways in production are listed in the table below:

Env.	Gateway #	Gateway type	Participant connection	IP address
	L02	LF trading gateway	Side A	193.29.91.65
	L04	LF trading gateway	Side A	193.29.91.66
	Partition 1 (standby)	PS trading gateway	Side A	193.29.91.141
	Partition 2 (active)	PS trading gateway	Side A	193.29.91.142
	Partition 3 (standby)	PS trading gateway	Side A	193.29.91.143
	Partition 4 (active)	PS trading gateway	Side A	193.29.91.144
	Partition 5 (standby)	PS trading gateway	Side A	193.29.91.145
	Partition 6 (active)	PS trading gateway	Side A	193.29.91.146
	Partition 7 (standby)	PS trading gateway	Side A	193.29.91.147
	Partition 8 (active)	PS trading gateway	Side A	193.29.91.148
	Partition 9 (standby)	PS trading gateway	Side A	193.29.91.149
	Partition 10 (active)	PS trading gateway	Side A	193.29.91.150
u C	Partition 11 (standby)	PS trading gateway	Side A	193.29.91.154
Production	Partition 12 (active)	PS trading gateway	Side A	193.29.91.153
.oqr	L01	LF trading gateway	Side B	193.29.91.97
<u>~</u>	L03	LF trading gateway	Side B	193.29.91.98
	Partition 1 (active)	PS trading gateway	Side B	193.29.91.171
	Partition 2 (standby)	PS trading gateway	Side B	193.29.91.172
	Partition 3 (active)	PS trading gateway	Side B	193.29.91.173
	Partition 4 (standby)	PS trading gateway	Side B	193.29.91.174
	Partition 5 (active)	PS trading gateway	Side B	193.29.91.175
	Partition 6 (standby)	PS trading gateway	Side B	193.29.91.176
	Partition 7 (active)	PS trading gateway	Side B	193.29.91.177
	Partition 8 (standby)	PS trading gateway	Side B	193.29.91.178
	Partition 9 (active)	PS trading gateway	Side B	193.29.91.179
	Partition 10 (standby)	PS trading gateway	Side B	193.29.91.180
	Partition 11 (active)	PS trading gateway	Side B	193.29.91.184
	Partition 12 (standby)	PS trading gateway	Side B	193.29.91.187

Please Note: "active" / "standby" represents the normal mode of operation for the individual partition specific gateways. In the case of a gateway failure, the operation mode of the individual gateways may change.

Deutsche Börse Group	Deutsche Börse AG
N7 Network Access Guide	
	Version 2.1.9

IP addresses of the ETI gateways in simulation are listed in the table below:

Env.	Gateway #	Gateway type	Participant connection	IP address
	Partition 1 (active)	PS trading gateway	Side A	193.29.89.129
	Partition 2 (active)	PS trading gateway	Side A	193.29.89.130
	Partition 3 (active)	PS trading gateway	Side A	193.29.89.154
	Partition 4 (active)	PS trading gateway	Side A	193.29.89.155
	Partition 5 (active)	PS trading gateway	Side A	193.29.89.153
<u> </u>	L01	LF trading gateway	Side A	193.29.89.65
Simulation	L03	LF trading gateway	Side A	193.29.89.66
E	Partition 1 (standby)	PS trading gateway	Side B	193.29.89.161
Si	Partition 2 (standby)	PS trading gateway	Side B	193.29.89.162
	Partition 3 (standby)	PS trading gateway	Side B	193.29.89.187
	Partition 4 (standby)	PS trading gateway	Side B	193.29.89.186
	Partition 5 (standby)	PS trading gateway	Side B	193.29.89.185
	L02	LF trading gateway	Side B	193.29.89.97
	L04	LF trading gateway	Side B	193.29.89.98

Please Note: "active" / "standby" represents the normal mode of operation for the individual partition specific gateways. In the case of a gateway failure, the operation mode of the individual gateways may change.

Deutsche Börse Group	Deutsche Börse AG		
N7 Network Access Guide			
	Version 2.1.9		

## 6.1.2 Eurex T7 Admin GUI, Eurex T7 Trader GUI and Eurex T7 Clearer GUI

There are three graphical user interfaces available for T7:

- The Eurex T7 Trader GUI for on-exchange trading and T7 entry service.
- The Eurex T7 Admin GUI for user maintenance, maintenance of entitlements and Transaction Size Limits (TSL) on user/trader level. The Eurex T7 Admin GUI is always provided within a MIC, even if GUI Channel is configured on the same line.
- The Eurex T7 Clearer GUI used by Clearing Members to monitor and to control trading activities of their customers.

All T7 GUIs can be accessed via leased line connections or alternatively through the Internet (Native Internet connection).

All T7 GUIs can be started via designated landing pages using a Java Web Start mechanism, which is included (only) in the Oracle Java Runtime.

Customers who decide to us a different implementation of the Java 8 Runtime Environment, i.e. the Azul Zulu JRE provided by Deutsche Börse, can start all T7 GUIs using a different mechanism: the T7 GUI Launcher. For further details on how to download and install the T7 GUI Launcher please refer to the document "T7 GUI Launcher – Installation manual for T7 Trader GUI, T7 Admin GUI and T7 Clearer GUI" which is available in the System Documentation areas of eurex.com and xetra.com.

The new T7 GUI Launcher uses the same servers used by the traditional Landing Page and Web Start mechanism.

Once launched by either one of the two mechanisms, the GUI applications encrypt the data sent over the Internet. Although port 80 is used, firewalls will not be able to read the content (payload) of the TCP/IP packets sent on this port.

For encryption and authentication, a SSH-2 key pair has to be created and the public key has to be uploaded to Eurex via the web portal in the Member Section under <a href="https://membersection.deutsche-boerse.com/">https://membersection.deutsche-boerse.com/</a>

Please consult the GUI manual for further details on SSH-2 key pair creation and upload.

If traffic of the participant is sent through local proxy servers, the proxy server's details need to be configured within the login screen of the GUI. Please consult the T7 GUI manual for further details on how to configure the GUI for Internet usage via local proxy servers.

For leased lines connections the local IP-address for GUI connections is expected to be within the assigned participant LAN.

Technical implementation can be done by placing a proxy server in the participant LAN, taking on one side the connections to the trading desks, and on the other side residing in the assigned participant LAN. Alternatively, Network Address Translation (NAT) protocols can be implemented in the trading participant's network to shield the in-house networks and translate them to addresses in the assigned participant LAN.

Access to the following servers is necessary to access the T7 GUI solution. This affects the setup of the network firewall from a customer point of view:

Deutsche Börse Group	Deutsche Börse AG
N7 Network Access Guide	
	Version 2.1.9

- 1. Access to the dedicated GUI webpage and the Java WebStart server behind is required to download the Java applet (JAR file).
- 2. Access to the T7 crypto proxy server (for Internet) or the T7 proxy server (for leased lines) is required to access Eurex via the Eurex Trader GUI and Eurex Admin GUI.

## 6.1.2.1 Access to the T7 GUI webpage EUREX T7

To initiate the Java Web Start process a state-of-the-art web browser needs to be started to access the dedicated GUI webpage, which can be reached by the URL addresses provided in the tables below.

Clicking on the link "Eurex Trader GUI" initiates the Java WebStart mechanism to download the GUI Java applet (JAR file) from the WebStart server. Java WebStart verifies if the current version of the GUI is already present in the local cache of the participant's client computer.

If the latest version has already been downloaded during a previous launch, the cached version is used with no download being necessary. If a newer version is available on the WebStart server, then it will be downloaded automatically and stored in the cache to be used in the future.

Browsing to the GUI webpage is based on TCP/IP on port 443 (80 still possible). The following addresses are used for Internet or leased line connections:

## **GUI webpage / T7 GUI Launcher**

Connection option	URL	IP addresses	Ports	Protocol
Internet	https://t7gui.production.eurex.com https://t7gui.simulation.eurex.com https://t7gui.emergency.eurex.com	193.29.90.182 193.29.90.183 193.29.90.181	443	TCP/IP
Leased line	https://t7gui.production.vpn.eurex.com https://t7gui.simulation.vpn.eurex.com https://t7gui.emergency.vpn.eurex.com	193.29.93.169 193.29.93.170 193.29.93.168	443	TCP/IP

Transferring the JAR file via Java Web Start is based on TCP/IP on port 80 or port 443 (SSL). To serve that purpose, two sets of servers are used: one for Internet and one for leased line connections.

The new T7 GUI Launcher uses the same servers to download the GUI JARs, but accesses these only via https (443) and by fully qualified domain names (fqdn).

### Java Web Start Server

Connection option	Server	IP Addresses	Ports	Protocol
Internet	t7gui.production.eurex.com/xeur t7gui.simulation.eurex.com/xeur t7gui.emergency.eurex.com/xeur	193.29.90.182 193.29.90.183 193.29.90.181	443	TCP/IP

Deutsche Börse Group	Deutsche Börse AG
N7 Network Access Guide	
	Version 2.1.9

Connection option	Server	IP Addresses	Ports	Protocol
Leased line	t7gui.production.vpn.eurex.com/xeur t7gui.simulation.vpn.eurex.com/xeur t7gui.emergency.vpn.eurex.com/xeur	193.29.93.169 193.29.93.170 193.29.93.168	443	TCP/IP

As the T7 Java Web Start server only has one common source IP subnet for both sides (lines), customers with dual connectivity to T7 should consider the use of a redundant gateway protocol such as Cisco's HSRP or VRRP functionality in the participant LAN for the IP gateway address to the above network, to ensure connectivity in the case of a participant router failure.

## Access to the T7 proxy servers

Once the GUI application has been started within the local Java Virtual Machine, the following network communication between the client computer and the receiving Eurex proxy servers will be used for further communication:

Env.	Connection option	IP addresses	IP subnets	Ports: Eurex Trader GUI	Ports: Eurex Admin GUI	Protocol
		193.29.90.203				
ction	Internet	193.29.90.204	193.29.90.192/27	80	80	TCP/IP
Production	Leased line - side A	193.29.91.225	193.29.91.224/28		80	TCP/IP
	Leased line - side B	193.29.93.225	193.29.93.224/28	8089		
		193.29.90.235	400 00 00 004/07	80		TCP/IP
ation	Internet	193.29.90.236	193.29.90.224/27		80	
Simulation	Leased line - side A	193.29.89.225	193.29.89.224/28	0000		TOD/ID
	Leased line - side B	193.29.95.225	193.29.95.224/28		80	TCP/IP

If a firewall is used, the ports above must be configured. For load balancing reasons the subnets with possible proxy IP addresses are listed. Potential firewalls should allow traffic to the specified subnets.

The following hostnames (fully qualified domain names, FQDN) must be resolvable to the IP addresses listed in the table:

Deutsche Börse Group	Deutsche Börse AG		
N7 Network Access Guide			
	Version 2.1.9		

Connection option	CryptoProxy FQDN	IP Addresses
Internet	guiproxyp1.eurexchange.com guiproxyp2.eurexchange.com guiproxys1.eurexchange.com guiproxys2.eurexchange.com	193.29.90.203 193.29.90.204 193.29.90.235 193.29.90.236
Leased line	guiproxyp1.vpn.eurexchange.com guiproxyp2.vpn.eurexchange.com guiproxys1.vpn.eurexchange.com guiproxys2.vpn.eurexchange.com	193.29.91.225 193.29.93.225 193.29.89.225 193.29.95.225

### 6.1.2.2 Access to the T7 GUI webpage EEX

To initiate the Java WebStart process a state-of-the-art web browser needs to be started to access the dedicated GUI webpage, which can be reached by the URL addresses provided in the tables below.

Clicking on the link "T7 Trader GUI" initiates the Java WebStart mechanism to download the GUI Java applet (JAR file) from the WebStart server. Java WebStart verifies if the current version of the GUI is already present in the local cache of the participant's client computer.

If the latest version has already been downloaded during a previous launch, the cached version is used with no download being necessary. If a newer version is available on the WebStart server, then it will be downloaded automatically and stored in the cache to be used in the future.

Browsing to the GUI webpage is based on TCP/IP on port 80. The following addresses are used for Internet or leased line connections:

## **GUI** webpage

Connection option	URL	IP addresses	Ports	Protocol
Internet	https://t7gui.production.eurex.com/xeee https://t7gui.simulation.eurex.com/xeee https://t7gui.emergency.eurex.com/xeee	193.29.90.182 193.29.90.183 193.29.90.181	443	TCP/IP
Leased line	https://t7gui.production.vpn.eurex.com/xeee https://t7gui.simulation.vpn.eurex.com/xeee https://t7gui.emergency.vpn.eurex.com/xeee	193.29.93.169 193.29.93.170 193.29.93.168	443	TCP/IP

Transferring the JAR file via Java Web Start is based on TCP/IP on port 80 or port 443 (SSL). To serve that purpose, two sets of Java Web Start servers are used: one for Internet and one for leased line connections.

### Java Web Start Server

Connection option	Server	IP addresses		Ports	Protocol
Internet	t7gui.production.eurex.com		193.29.90.182	443	TCP/IP

Deutsche Börse Group	Deutsche Börse AG
N7 Network Access Guide	
	Version 2.1.9

Connection option	Server	IP addre	esses	Ports	Protocol
	t7gui.simulation.eurex.com t7gui.emergency.eurex.com		193.29.90.183 193.29.90.181		
Leased line	t7gui.production.vpn.eurex.com t7gui.simulation.vpn.eurex.com t7gui.emergency.vpn.eurex.com		193.29.93.169 193.29.93.170 193.29.93.168	443	TCP/IP

As the T7 Java Web Start server only has one common source IP subnet for both sides (lines), customers with dual connectivity to T7 should consider the use of a redundant gateway protocol such as Cisco's HSRP or VRRP functionality in the participant LAN for the IP gateway address to the above network, to ensure connectivity in the case of a participant router failure.

Deutsche Börse Group	Deutsche Börse AG
N7 Network Access Guide	
	Version 2.1.9

# Access to the T7 proxy servers

Once the GUI application has been started within the local Java Virtual Machine, the following network communication between the client computer and the receiving Eurex proxy servers will be used for further communication:

Env.	Connection option	IP addresses	IP subnets	Ports: Eurex Trader GUI	Ports: Eurex Admin GUI	Protocol
u o	Internet	193.29.90.203	193.29.90.192/27	80	80	TCP/IP
Ē	memer	193.29.90.204	195.29.90.192/21	00	00	TOT/IF
Production	Leased line - side A	193.29.91.225	193.29.91.224/28	0000	00	TOD/ID
Ę	Leased line - side B	193.29.93.225	193.29.93.224/28	8089 80	80	TCP/IP
چ	Internet	193.29.90.235	193.29.90.224/27	80	80	TCP/IP
atio	o internet	193.29.90.236	193.29.90.224/27	80	00	TCP/IP
Simulation	Leased line - side A	193.29.89.225	193.29.89.224/28	0000	00	TOD/ID
S	Leased line - side B	193.29.95.225	193.29.95.224/28	8089	80	TCP/IP

If a firewall is used, the ports above must be configured. For load balancing reasons the subnets with possible proxy IP addresses are listed. Potential firewalls should allow traffic to the specified subnets.

The following hostnames (fully qualified domain names, FQDN) must be resolvable to the IP addresses listed in the table:

Connection option	CryptoProxy FQDN	IP Addresses
Internet	guiproxyp1.eurexchange.com guiproxyp2.eurexchange.com guiproxys1.eurexchange.com guiproxys2.eurexchange.com	193.29.90.203 193.29.90.204 193.29.90.235 193.29.90.236
Leased line	guiproxyp1.vpn.eurexchange.com guiproxyp2.vpn.eurexchange.com guiproxys1.vpn.eurexchange.com guiproxys2.vpn.eurexchange.com	193.29.91.225 193.29.93.225 193.29.89.225 193.29.95.225

Deutsche Börse Group	Deutsche Börse AG
N7 Network Access Guide	
	Version 2.1.9

# 6.1.3 Eurex T7 FIX Gateway

The FIX connection between a participant's infrastructure and the T7 Eurex FIX Gateway is established via a TCP/IP connection.

The FIX Gateway infrastructure is built redundantly, as indicated in the diagram below. One set of gateways is primarily attached to one line connection of a participant. A redundancy link between side A and side B ensures network failover for redundant two leased line installations.

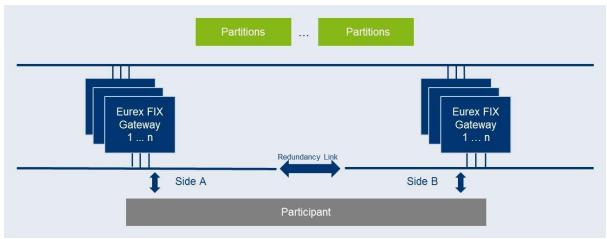


Figure 16: T7 Eurex & EEX /FIX Gateway infrastructure

For this reason, participants are advised to order a redundant leased line setup (connection option with two leased lines). If one leased line connection fails, the other FIX Gateway can still be accessed.

For each FIX session, two individual IP addresses and port numbers per environment (simulation and production) are assigned and provided during the ordering process of the FIX session, one for a primary gateway and another one for a secondary gateway. Only the assigned gateways accept connection requests from clients using a respective session ID.

Participants may choose any of the two assigned IP address and port number combinations. However, Eurex suggests using the primary gateway IP address as the primary connection and the secondary gateway IP address as the backup connection. The participant is free to use any source address from its assigned member LAN.

Please note that a simultaneous logon with the same SenderCompID (49) to both gateways is not possible.

Deutsche Börse Group	Deutsche Börse AG
N7 Network Access Guide	
	Version 2.1.9

The following IP addresses in the respective IP subnets are assigned for the FIX gateways which are used for Eurex and EEX:

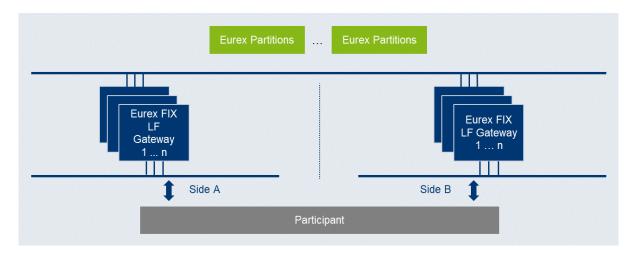
Env.	Connection option	IP addresses	IP subnets	Ports	Protocol
	Leased line - side A	90.150.253.31			
Prod.	Leased line - side A (for future use)	90.150.253.43	90.150.253.0/24		TCP/IP
P	Leased line - side B	90.151.253.31		assigned	TOP/IP
	Leased line - side B (for future use)	90.151.253.43	90.151.253.0/24		
Sim.	Leased line - side A	90.150.253.32	90.150.253.0/24	individually	TCD/ID
Si	Leased line - side B	90.151.253.32	90.151.253.0/24	assigned	TCP/IP

Deutsche Börse Group	Deutsche Börse AG
N7 Network Access Guide	
	Version 2.1.9

### 6.1.4 Eurex T7 FIX LF Interface

The network connection between a participant's infrastructure and the T7 Eurex FIX LF interface gateway is established via a TCP/IP connection.

The FIX LF interface gateway infrastructure is built redundantly, as indicated in the diagram below. One set of gateways is primarily attached to one line connection of a participant. A redundancy link between side A and side B ensures network failover for redundant two leased line installations.



Unlike the sessions for the FIX gateway, all FIX LF sessions use the same target FIX LF gateway IP address and port number per environment (simulation and production). At any one point of time only one of the FIX LF gateways will be active and accept requests. Under normal circumstances, the gateway labelled as "active" in the table below is the one to which participants should initially attempt their session logins. The standby gateway will only become active in the event of a gateway failover.

Both active and standby FIX LF gateways will undergo the same startup stage:

- At startup, listen ports will be created and activated. If a connection attempt to the listen port is refused, then the gateway is either not available or in an early phase of the startup process.
- Once the gateways have been completely started both gateways will accept TCP connections
  on the respective IP address and port but will drop the client after 25 seconds of inactivity or if
  the client sends a request (at least one byte).

Following the startup, only the active FIX LF gateway will recover the states of the individual markets (e.g.) XETR, XEUR. Active and standby FIX LF gateways are indistinguishable from customer perspective until the first market has been recovered by the active gateway:

- During the recovery process of the first market, the active gateway will terminate all existing TCP connections before new TCP connections will be accepted.
- Once the recovery process for a market has been completed, the active gateway will switch to the normal operation mode for the market which has been completely recovered and a session logon for that market will be possible.
- If a connection request is accepted but the logon to a specific market is still rejected (error text "login not yet enabled for market [MIC]"), this indicates that at least one market has been completely recovered but the market for which the logon request was sent is still in the recovery process.

Deutsche Börse Group	Deutsche Börse AG
N7 Network Access Guide	
	Version 2.1.9

- In the event of a gateway failover, the standby gateway will behave in exactly the same way as previously the active gateway during its transition phase to the normal operating mode.

The best practice for making a connecting to the currently active FIX LF gateway is as follows:

- 1. Attempt connection and login on the "active" FIX LF gateway ("active" as indicated in the table below).
- 2. If unsuccessful, attempt a connection and login to the "standby" FIX LF gateway.
- 3. If unsuccessful, revert to the "active" FIX LF gateway.
- 4. Repeat the process until a session login has become successful.
- 5. On connection loss restart at step 1) using the "standby" FIX LF gateway first.

The FIX LF interface neither supports load balancing nor any kind of failover triggered by FIX LF clients.

# 6.1.4.1 Eurex T7 FIX LF Interface - Transport Layer Security

From T7 Release 10.1 onwards, the FIX LF Gateways provide an additional connection option and provide transport layer security (payload encryption) via a separate listen port. The payload encryption is implemented via OpenSSL using TLS 1.2 (with restricted cipher-suites) ensuring that the non-fully controlled connections to the FIX LF Gateway cannot be compromised by a third party.

The following cypher suites are supported by the FIX LF Gateway:

- TLS\_ECDHE\_RSA\_WITH\_AES\_256\_GCM\_SHA384
- TLS\_ECDHE\_RSA\_WITH\_AES\_256\_CBC\_SHA384
- TLS\_ECDHE\_RSA\_WITH\_AES\_128\_GCM\_SHA256
- TLS\_ECDHE\_RSA\_WITH\_AES\_128\_CBC\_SHA256

### 6.1.4.2 Eurex T7 FIX LF Interface – Details for Eurex

The following IP addresses in the respective IP subnets are assigned for gateways which are used for the Eurex FIX LF interface. The FQDNs are to be used to access the gateways on encrypted ports. The designated active and standby gateways are also indicated.

Env.	Connection option	IP address / FQDN	IP subnet	Ports	Ports – encrypted
	Leased line – Side A (Standby)	193.29.91.65 / fixlf01a.production.vpn.eurex.com	193.29.91.64/27		
Prod.	Leased line –	193.29.91.97 /	pn.eurex.com 193.29.91.96/27		19017
	Side B (Active)	fixlf01d.production.vpn.eurex.com	195.29.91.90/27		
	Leased line –	193.29.89.65 /	193.29.89.64/27		
Sim.	Side A (Active)	fixlf01a.simulation.vpn.eurex.com	193.29.69.64/27	19524	19517
<u></u>	Leased line –	193.29.89.97 /	193.29.89.96/27	19024	19317
	Side B (Standby)	fixlf01b.simulation.vpn.eurex.com	193.29.69.96/27		

Deutsche Börse Group	Deutsche Börse AG
N7 Network Access Guide	
	Version 2.1.9

# 6.1.4.3 Eurex T7 FIX LF Interface - Details for EEX

The FIX LF interface gateways listed in the tables above are also the gateways that are to be used for the EEX exchange.

Deutsche Börse Group	Deutsche Börse AG
N7 Network Access Guide	
	Version 2.1.9

## 6.2 Eurex Exchange's T7 - Broadcast Interfaces

Due to the use of PIM Sparse Mode and any source multicast using IGMPv2 a rendezvous point for each multicast feed is required. The rendezvous points are as follows:

Environment	Rendezvous point Service A	Rendezvous point Service B
Production	193.29.91.252/32	193.29.91.253/32
Simulation	193.29.89.252/32	193.29.89.253/32

In addition to messages containing functional content, technical heartbeat messages (also called technical beacon messages) are sent out periodically on every multicast address. The purpose of the technical heartbeat message is to keep routing trees alive, i.e. this message prevents routers from dropping multicast packages. Eurex MDI sends the technical heartbeat messages on specific ports. The ports are listed in the table below.

Environment	Service A - technical heartbeat		Service B - technical heartbeat	
Production	Eurex T7, EEX	59086	Eurex T7, EEX	59087
Simulation	Eurex T7, EEX	59586	Eurex T7, EEX	59587

## 6.2.1 Eurex T7 MDI (Market Data Interface)

The Eurex MDI provides netted price-level aggregated market data. It is a flexible, transparent, UDP based interface that disseminates market data from Eurex Exchange's T7 to participants over a multicast network. The messaging protocol used by Eurex MDI is fully compliant to the FIX protocol version 5.0 SP2 and the interface conforms to the FAST (FIX Adapted for Streaming) protocol version 1.2 principles for efficient bandwidth utilization.

The interface provides participants with the information in form of data feeds. The data feeds match to multicast groups, participants can join to receive market data for certain product groups.

Eurex MDI data feeds are distributed in a "live-live" concept by disseminating two services, A and B. Both services are identical in terms of the information provided, but utilize different multicast groups. Only one service (A or B) is transmitted per leased line connection. Each service (A or B) is linked to the transmitting leased line. Service A is available on side A and service B is available on side B. An automatic failover of the respective service in case of a line failure is not possible.

Due to the inherent unreliable nature of the delivery mechanism of the UDP protocol, packets may be lost in transmission, arrive out of order or may be duplicated. Participants are advised to subscribe to both services simultaneously on different leased lines to reduce the possibility of data loss.

Deutsche Börse Group	Deutsche Börse AG	
N7 Network Access Guide		
	Version 2.1.9	

# 6.2.1.1 MDI Details Eurex T7

The following multicast group ranges and ports are used:

Env.	Description	Multicast groups Service A	Multicast groups Service B	Ports: US-allowed products	Ports: US-restricted products
Production	Multicast groups	224.0.50.64-65 224.0.50.67-74 224.0.29.72-76	224.0.50.192-193 224.0.50.195-202 224.0.30.72-76	59000	59032
Pro	Source networks	193.29.91.192/28	193.29.91.208/28	-	
Simulation	Multicast groups	224.0.50.80-81 224.0.50.83-90 224.0.29.88-92	224.0.50.208-209 224.0.50.211-218 224.0.30.88-92	59500	59532
Sim	Source networks	193.29.89.192/28	193.29.89.208/28	-	

# 6.2.1.2 MDI Details EEX

The following multicast groups and ports are used:

Env.	Description	Multicast groups Service A	Multicast groups Service B	Ports: US-allowed products	Ports: US-restricted products
Production	Multicast groups	224.0.50.66	224.0.50.194	59000	59032
Produ	Source networks	193.29.91.192/28	193.29.91.208/28	-	
ation	Multicast groups	224.0.50.82	224.0.50.210	59500	59532
Simulation	Source networks	193.29.89.192/28	193.29.89.208/28	-	

Deutsche Börse Group	Deutsche Börse AG
N7 Network Access Guide	
	Version 2.1.9

# 6.2.2 Eurex T7 EMDI (Enhanced Market Data Interface)

The Enhanced Market Data Interface provides un-netted price-level aggregated market data. Similar to the MDI, it is UDP based and disseminates market data from Exchange's T7 to participants over a multicast network.

As the un-netted market data consumes considerably more bandwidth, the bandwidth requirements for the EMDI are much higher than for the MDI. The required bandwidth depends primarily on the products market data must be delivered for.

Similar to the Eurex MDI, Eurex EMDI provides data feeds in a "live-live" concept by disseminating two services, A and B. Therefore, the same rules apply, as for MDI. Please note that in contrast to the MDI, the EMDI disseminates market data via service A for products configured on even partitions first and market data via service B for products on odd partitions first.

Deutsche Börse Group	Deutsche Börse AG
N7 Network Access Guide	
	Version 2.1.9

# 6.2.2.1 EMDI Details Eurex T7

The following multicast group ranges and ports are used:

Env.	Description	Multicast groups Service A	Multicast groups Service B	Ports: US-allowed products	Ports: US-restricted products
Production	Multicast groups	224.0.50.2-9 224.0.50.12-63 224.0.29.2-63	224.0.50.130-137 224.0.50.140-191 224.0.30.2-63	Snapshot: 59000 Incremental: 59001	Snapshot: 59032 Incremental: 59033
<b>₫</b>	Source networks	193.29.91.0/27	193.29.91.32/27	-	
Simulation	Multicast groups	224.0.50.96-105 224.0.50.108-127 224.0.29.96 - 127	224.0.50.224-233 224.0.50.236-255 224.0.30.96 - 127	Snapshot: 59500 Incremental: 59501	Snapshot: 59532 Incremental: 59533
<b></b>	Source networks	193.29.89.0/27	193.29.89.32/27	-	

Deutsche Börse Group	Deutsche Börse AG
N7 Network Access Guide	
	Version 2.1.9

## 6.2.2.2 EMDI Details EEX

The following multicast groups and ports are used:

Env.	Description	Multicast groups Service A	Multicast groups Service B	Ports: US-allowed products	Ports: US-restricted products
Production	Multicast groups	Snapshot: 224.0.50.10 Incremental: 224.0.50.11	Snapshot: 224.0.50.138 Incremental: 224.0.50.139	Snapshot: 59000 Incremental: 59001	Snapshot: 59032 Incremental: 59033
<u>a</u>	Source networks	193.29.91.0/27	193.29.91.32/27	-	
Simulation	Multicast groups	Snapshot: 224.0.50.106 Incremental: 224.0.50.107	Snapshot: 224.0.50.234 Incremental: 224.0.50.235	Snapshot: 59500 Incremental: 59501	Snapshot: 59532 Incremental: 59533
Sii	Source networks	193.29.89.0/27	193.29.89.32/27	-	

For the highest degree of flexibility in subscribing market data and to enable an optimal bandwidth utilization, snapshot and incremental data is disseminated via different multicast groups.

EMDI sends out technical heartbeat messages periodically on every multicast address to keep routing trees alive, similar to MDI. For details see there.

Please note that the rendezvous points for the EMDI multicast feeds are identical to those for the MDI, as listed there.

Deutsche Börse Group	Deutsche Börse AG
N7 Network Access Guide	
	Version 2.1.9

## 6.2.3 Eurex T7 EOBI (Enhanced Order Book Interface)

The Enhanced Order Book Interface (EOBI) provides the entire visible order book, by publishing information on each individual order and quote side, along with executions and state information in real-time and in an un-netted manner. The EOBI interface is available for a selected group of Eurex benchmark Futures products, and provides an additional alternative to recipients of the Eurex Enhanced Market Data Interface (EMDI). In production the EOBI interface is available exclusively via 10 Gbit/s connections. In simulation EOBI will be offered not only via 10 Gbit/s connections but additionally via 1 Gbit/s connections, which allow access from non-proximity sites.

Similar to the Eurex T7 MDI, Eurex T7 EOBI provides data feeds in a "live-live" concept by disseminating two services, A and B. Therefore, the same rules apply, as for Eurex T7 MDI. Please note that in contrast to the Eurex T7 MDI, the Eurex T7 EOBI disseminates market data via service A for products configured on even partitions first and market data via service B for products on odd partitions first.

### 6.2.3.1 EOBI Details Eurex T7

The following multicast group ranges and ports are used for the EOBI:

Env.	Description	Multicast groups Service A	Multicast groups Service B	Ports: US-allowed products	Ports: US-restricted products
Production	Multicast groups	224.0.114.32-63 224.0.114.144-159 224.0.29.128-191	224.0.114.64-95 224.0.114.160-175 224.0.30.128-191	Snapshot: 59000 Incremental: 59001	Snapshot 59032 Incremental: 59033
Pro	Source networks	193.29.88.64/27 193.29.91.0/27	193.29.88.96/27 193.29.91.32/27		
Simulation	Multicast groups	224.0.114.96-111 224.0.114.176-191	224.0.114.112-127 224.0.114.192-207	Snapshot: 59500 Incremental: 59501	Snapshot: 59532 Incremental: 59533
Sim	Source networks	193.29.89.0/27	193.29.89.32/27		

For the highest degree of flexibility in subscribing market data and to enable an optimal bandwidth utilization, snapshot and incremental data is disseminated via different multicast groups. EOBI sends out technical heartbeat messages periodically on every multicast address to keep routing trees alive, similar to MDI. For details see chapter 6.1.4.3.

Due to the internal configuration of EOBI, market data can originate from one of two source networks. The dissemination of EOBI market data for a particular product will only originate from one of the source networks and will remain constant throughout the trading day

Please note that the rendezvous points for the EOBI multicast feeds are identical to those for the MDI, as listed there.

Deutsche Börse Group	Deutsche Börse AG	
N7 Network Access Guide		
	Version 2.1.9	

### 6.2.3.2 EOBI Details EEX

Eurex T7 EOBI is available for a subset of the products in the EEX market. The multicast addresses used are contained in the multicast groups listed above for Eurex T7. For the EEX products which are enabled for EOBI, please refer to the reference data disseminated via RDI of via the RDF File on the Common Report Engine.

## 6.2.4 Eurex T7 EMDS (Extended Market Data Service)

The Extended Market Data Service provides Ticker data, settlement prices and intraday open interest information. Similar to the EMDI and MDI, it is UDP based and disseminates the respective data to participants over a multicast network.

The settlement price and open interest information is disseminated in three separate multicast groups whereby each stream receives a separate multicast address.

Similar to the MDI and EMDI, the Extended Market Data Service provides data feeds in a "live-live" concept by disseminating two services, A and B. Therefore, the same rules apply, as for MDI and EMDI.

### 6.2.4.1 EMDS Details Eurex T7

The following multicast groups and ports are used for the Extended Market Data Service:

Env.	Description	Multicast groups Service A	Multicast groups Service B	Ports: US-allowed products	Ports: US- restricted products
Production	Multicast group: Ticker Feed	224.0.50.75	224.0.50.203		59032
	Multicast group: Settlement prices	224.0.50.77	224.0.50.205	59000	
	Multicast group: Intraday open Interest data	224.0.50.78	224.0.50.206		
	Multicast group: Eurex T7 trades	224.0.50.79	224.0.50.207	Replay only: 59001	Replay only: 59033
	Source networks	193.29.91.192/28	193.29.91.208/28		

Eurex EMDS is not available for the EEX market

Deutsche Börse Group	Deutsche Börse AG	
N7 Network Access Guide		
	Version 2.1.9	

Env.	Description	Multicast groups Service A	Multicast groups Service B	Ports: US-allowed products	Ports: US- restricted products
	Multicast group: Ticker Feed	224.0.50.91	224.0.50.219		
	Multicast group: Settlement prices	224.0.50.93	224.0.50.221	59500	59532
Simulation	Multicast group: Intraday open Interest data	224.0.50.94	224.0.50.222		
<b>3,</b>	Multicast group: On-exchange trade prices	224.0.50.95	224.0.50.223	Replay: 59501	Replay: 59533
	Source networks	193.29.89.192/28	193.29.89.208/28		

Please note that the rendezvous points for the Extended Market Data Service multicast feeds are identical to those for the MDI, as listed in there.

Deutsche Börse Group	Deutsche Börse AG	
N7 Network Access Guide		
	Version 2.1.9	

# 6.2.5 Eurex T7 Market Signals

Market Signals (MS) are key figures calculated in real-time, which can optionally be received via a Multi Interface Channel (MIC) or 10Gbit/s market data connection in co-colocation. Market Signals are intended to support Exchange participants in their trading decisions. For more information, please refer to the separate Market Signals document, which is available on the website.

Similar to the MDI, EMDI and the Extended Market Data Service, Market Signals data is also disseminated via a "live-live" concept with two services, A and B. As a result, the same rules apply as for the other feeds.

#### 6.2.5.1 MS Details Eurex T7

The following multicast groups and ports are used for the Market Signals:

Env.	Description	Multicast groups Service A	Multicast groups Service B	Ports: US-allowed products	Ports: US-restricted products
	Reference Data	224.0.114.1	224.0.114.9	59000	-
Production	Eurex IOC Liquidity Indicator for Options	224.0.114.128	224.0.114.130	59001	59033
	Risk Alerts	224.0.114.134	224.0.114.138	59001	59033
	Reference Data	224.0.114.17	224.0.114.25	59500	
Simulation	Eurex IOC Liquidity Indicator for Options	224.0.114.129	224.0.114.131	59501	59533
	Risk Alerts	224.0.0.114.135	224.0.114.139	59501	59533

The Market Signals Multicast addresses use the same source networks and rendezvous points as for EMDI. Participants should however be aware that for existing installations, the multicast group to rendezvous point definitions (typically an Access Control List) will need to be expanded.

Eurex Market Signals are not available for the EEX market

### 6.2.6 Eurex T7 RDI (Reference Data Interface)

Eurex Exchange's T7 offers an interface dedicated to reference data, the Eurex RDI. The Eurex RDI provides reference data for instruments that are available for trading on T7 and delivers data on a product and instrument level. A unique identifier references every tradable object. In addition, the data delivered contains the technical configuration, e.g. multicast group and port combinations for both market data interfaces for all products and instruments.

Deutsche Börse Group	Deutsche Börse AG	
N7 Network Access Guide		
	Version 2.1.9	

Please note: The multicast group (address) and port combinations per product must be processed every day, as this assignment is subject to change on a daily basis.

The Eurex RDI delivers reference data in message format. Similar to the Eurex EMDI, the interface is multicast based. As the Eurex MDI and Eurex EMDI, the Eurex RDI provides data feeds in a "live-live" concept by disseminating two services, A and B. Therefore, the same rules apply, as for Eurex MDI and Eurex EMDI.

Multicast groups and ports for the reference data feeds do not change during trading hours.

RDI sends out technical heartbeat messages periodically on every multicast address to keep routing trees alive, similar to MDI. For details see there.

Please note that the rendezvous points for the RDI multicast feeds are identical to those for the MDI, as listed in there.

### 6.2.6.1 RDI Details Eurex T7

The following multicast groups and ports are used:

Env.	Description	Multicast groups Service A	Multicast groups Service B	Ports
ion	Multicast groups: Snapshot data	224.0.50.0	224.0.50.128	59098
Production	Multicast groups: Incremental data	224.0.50.1	224.0.50.129	59099
ш.	Source networks	193.29.91.192/28	193.29.91.208/28	-
ion	Multicast groups: Snapshot data	224.0.50.96	224.0.50.224	59598
Simulation	Multicast groups: Incremental data	224.0.50.97	224.0.50.225	59599
	Source networks	193.29.89.192/28	193.29.89.208/28	-

Deutsche Börse Group	Deutsche Börse AG	
N7 Network Access Guide		
	Version 2.1.9	

# 6.2.6.2 RDI Details EEX

The following multicast groups and ports are used:

Env.	Description	Multicast groups Service A	Multicast groups Service B	Ports
ion	Multicast groups: Snapshot data	224.0.29.0	224.0.30.0	59098
Production	Multicast groups: Incremental data	224.0.29.1	224.0.30.1	59099
ш.	Source networks	193.29.91.192/28	193.29.91.208/28	-
ion	Multicast groups: Snapshot data	224.0.29.96	224.0.30.96	59598
Simulation	Multicast groups: Incremental data	224.0.29.97	224.0.30.97	59599
	Source networks	193.29.89.192/28	193.29.89.208/28	-

Deutsche Börse Group	Deutsche Börse AG	
N7 Network Access Guide		
	Version 2.1.9	

# 6.3 Eurex Clearing Interfaces

The following chapter contains the relevant information regarding ports and IP addresses for the Eurex Clearing interfaces.

- The Eurex Clearing FIXML Interface provides a highly flexible, standards-compliant and cost-effective interface that allows Eurex participants to perform post-trade modifications and allows Eurex Clearing members to perform their clearing responsibilities.
- The **Eurex Clearing FpML Interface** provides EurexOTC Clear participants with a highly flexible way of entering and modifying their EurexOTC Clear trades.
- The EurexOTC Clear Margin Calculator API allows the members to assess the impact of simulated trades on their margin requirement for EurexOTC Clear.
- The C7 Derivatives Clearing GUI, the EurexOTC Clear GUI, the EurexOTC Clear Margin Calculator GUI and the Securities Clearing GUI allow access to the respective services offered by Eurex Clearing.
- The Trade Entry API allows OTC flow providers to connect to the OTC systems.

To access one of these interfaces, a certificate needs to be generated and its public key needs to be uploaded into the Member Section of Eurex Clearing at <a href="https://membersection.deutsche-boerse.com/">https://membersection.deutsche-boerse.com/</a>. Please refer to the documentation of the corresponding interface about instructions for the certificate generation procedure. The private key of the generated certificate needs then to be used by the corresponding application.

Participants with dual leased line connectivity to Deutsche Börse will experience asymmetrical routing on the Eurex Clearing interfaces. See chapter 3.3 for details.

Please note: to access the WebSphere MQ infrastructure of the Eurex Clearing FIXML Interface, or Eurex Clearing FpML Interface, a z/OS channel is required. Please contact your TKAM for further details.

## 6.3.1 Eurex Clearing FIXML Interface

The following IP addresses and ports must be used for the connection to the Eurex Clearing FIXML Interface:

Environment	IP addresses	IP subnets	Ports	Protocol
Production	90.162.253.100	90.162.253.0/24	10070	TCP/IP
Simulation	90.162.253.101	90.162.253.0/24	10170	TCP/IP

The Eurex Clearing FIXML Interface uses server certificates signed by a trusted Certificate Authority (CA). The public keys of the server certificates must be downloaded once from the Eurex website <a href="https://www.eurex.com/ec-en/support/initiatives/c7-releases">https://www.eurex.com/ec-en/support/initiatives/c7-releases</a>

Deutsche Börse Group	Deutsche Börse AG	
N7 Network Access Guide		
	Version 2.1.9	

The certificates will be signed by the Digicert certification authority (CA). The root and intermediate certificates of the CA are available for download on their official website <a href="www.digicert.com">www.digicert.com</a>

# 6.3.2 Trade Entry API

The following IP addresses and ports must be used for the connection to the Trade Entry API:

Environment	IP addresses	IP subnets	Ports	Protocol
Production	90.162.253.120	90.162.253.0/24	19091	TCP/IP
Simulation	90.162.253.121	90.162.253.0/24	19596	TCP/IP

The Trade Entry API uses server certificates signed by a trusted Certificate Authority (CA). The public keys of the server certificates must be downloaded once from the Eurex website:

https://www.eurex.com/ec-en/support/initiatives/otc-clear-releases

The certificates will be signed by the Digicert certification authority (CA). The root and intermediate certificates of the CA are available for download on their official website <a href="www.digicert.com">www.digicert.com</a>

Deutsche Börse Group	Deutsche Börse AG	
N7 Network Access Guide		
	Version 2.1.9	

## 6.3.3 Eurex Clearing FpML Interface

The following IP addresses and ports must be used for the connection to the Eurex Clearing FpML Interface:

Environment	IP addresses	IP subnets	Ports	Protocol
Production	90.162.253.110	90.162.253.0/24	18475	TCP/IP
Simulation	90.162.253.111	90.162.253.0/24	18575	TCP/IP

The Eurex Clearing FpML Interface uses server certificates signed by a trusted Certificate Authority (CA). The public keys of the server certificates must be downloaded once from the Member Section of the Eurex Clearing website <a href="https://membersection.deutsche-boerse.com/">https://membersection.deutsche-boerse.com/</a>

The certificates will be signed by the Digicert certification authority (CA). The root and intermediate certificates of the CA are available for download on their official website <a href="www.digicert.com">www.digicert.com</a>

## 6.3.4 EurexOTC Clear Margin Calculator API

The following IP addresses and ports must be used for the connection to the EurexOTC Clear Margin Calculator API:

Environment	IP addresses	IP subnets	Ports	Protocol
Production	90.164.253.110	90.164.253.0/24	18475	TCP/IP
Simulation	90.164.253.111	90.164.253.0/24	18575	TCP/IP

The OTC Clear Margin Calculator API uses server certificates signed by a trusted Certificate Authority (CA). The public keys of the server certificates must be downloaded once from the Member Section of the Eurex Clearing website <a href="https://membersection.deutsche-boerse.com/">https://membersection.deutsche-boerse.com/</a>

The certificates will be signed by the Digicert certification authority (CA). The root and intermediate certificates of the CA are available for download on their official website <a href="www.digicert.com">www.digicert.com</a>

### 6.3.5 Eurex Clearing GUIs

To access the Eurex Clearing GUIs, a state-of-the-art web-browser is needed.

Access to the Eurex Clearing GUIs is possible through an internet connection or through a leased line connection. Accessing the Eurex Clearing GUIs using leased line requires a GUI Channel. Please refer to chapter 4.3 for further details about a GUI Channel.

To access the C7 Derivatives Clearing GUI, EurexOTC Clear GUI, the EurexOTC Clear Margin Calculator GUI or the Securities Clearing GUI, a client certificate needs to be requested.

For full details on the certificate request process please see the Eurex Clearing document "Clearing Web GUI Access Guide", which is available for download on the Eurex Clearing website at:

Deutsche Börse Group	Deutsche Börse AG
N7 Network Access Guide	
	Version 2.1.9

https://www.eurex.com/ec-en/support/initiatives/c7-releases

## 6.3.5.1 C7 Derivatives Clearing GUI

To access the C7 Derivatives Clearing GUI a client certificate needs to be requested.

For full details on the certificate request process please see the Eurex Clearing document "Clearing Web GUI Access Guide", which is available for download on the Eurex Clearing website at:

https://www.eurex.com/ec-en/support/initiatives/c7-releases

The following table shows the connection details for connecting to the Derivatives Clearing GUI via internet:

Environment	URL	Ports
Production	https://production.eurexclearing.com:8443/C7_GUI/	8443/tcp
Simulation	https://simulation.eurexclearing.com:9443/C7_GUI/	9443/tcp

The following table shows the connection details for connecting to the Derivatives Clearing GUI via leased line:

Environment	URL	IP Address	Ports
Production	https://production.vpn.eurexclearing.com:8443/C7_GUI/	193.29.93.171	8443/tcp
Simulation	https://simulation.vpn.eurexclearing.com:9443/C7_GUI/	193.29.93.172	9443/tcp

### 6.3.5.2 EurexOTC Clear GUI

To access the EurexOTC Clear GUI a client certificate needs to be requested.

For full details on the certificate request process please see the Eurex Clearing document "Clearing Web GUI Access Guide", which is available for download on the Eurex Clearing website at:

https://www.eurex.com/ec-en/support/initiatives/otc-clear-releases

The following table shows the connection details for connecting to the EurexOTC Clear GUI via internet:

Environment	URL	Ports
Production	https://production.eurexclearing.com:8443/OTC GUI/	8443/tcp
Simulation	https://simulation.eurexclearing.com:9443/OTC_GUI/	9443/tcp

The following table shows the connection details for connecting to the EurexOTC Clear GUI via leased line:

Deutsche Börse Group	Deutsche Börse AG	
N7 Network Access Guide		
	Version 2.1.9	

Environment	URL	IP Address	Ports
Production	https://production.vpn.eurexclearing.com:8443/OTC_GUI/	193.29.93.171	8443/tcp
Simulation	https://simulation.vpn.eurexclearing.com:9443/OTC_GUI/	193.29.93.172	9443/tcp

## 6.3.5.3 EurexOTC Clear Margin Calculator GUI

To access the EurexOTC Clear Margin Calculator GUI a client certificate needs to be requested.

For full details on the certificate request process please see the Eurex Clearing document "Clearing Web GUI Access Guide", which is available for download on the Eurex Clearing website at:

https://www.eurex.com/ec-en/support/initiatives/otc-clear-releases

The following table shows the connection details for connecting to the EurexOTC Clear Margin Calculator GUI via internet:

Environment	URL	Ports
Production	https://production.eurexclearing.com:8443/Margin Calculator/	8443/tcp
Simulation	https://simulation.eurexclearing.com:9443/Margin_Calculator/	9443/tcp

The following table shows the connection details for connecting to the EurexOTC Clear Margin Calculator GUI via leased line:

Environment	URL	IP Address	Ports
Production	https://production.vpn.eurexclearing.com:8443/Margin_Calculator/	193.29.93.171	8443/tcp
Simulation	https://simulation.vpn.eurexclearing.com:9443/Margin_Calculator/	193.29.93.172	9443/tcp

### 6.3.5.4 Securities Clearing GUI

To access the Securities Clearing GUI, a client certificate needs to be requested.

For full details on the certificate request process please see the Eurex Clearing document "Clearing Web GUI Access Guide", which is available for download on the Eurex Clearing website at:

https://www.eurex.com/ec-en/support/initiatives/ccp-releases

The following table shows the connection details for connecting to the Securities Clearing GUI via internet:

Environment	URL	Ports
Production	https://production.eurexclearing.com:8443/LOGIN_GUI/	8443/tcp
Simulation	https://simulation.eurexclearing.com:9443/LOGIN_GUI/	9443/tcp

Deutsche Börse Group	Deutsche Börse AG	
N7 Network Access Guide	——————————————————————————————————————	
THE THE METHOD COLOR	Version 2.1.9	

The following table shows the connection details for connecting to the Securities Clearing GUI via leased line:

Environment	URL	IP Address	Ports
Production	https://production.vpn.eurexclearing.com:8443/LOGIN_GUI/	193.29.93.171	8443/tcp
Simulation	https://simulation.vpn.eurexclearing.com:9443/LOGIN_GUI/	193.29.93.172	9443/tcp

Deutsche Börse Group	Deutsche Börse AG	
N7 Network Access Guide		
	Version 2.1.9	

# 7. Common Report Engine

The Common Report Engine is the sole source for end-of day trading reports and files.

The Common Report Engine is an FTP server that can be accessed using the Secure File Transfer Protocol (SFTP) from the SSH-suite. Access to the Common Report Engine is either possible via leased lines or via the Internet (Native Internet Access).

A connection to the Common Report Engine can be established with the following parameters:

Area A: Eurex Clearing's C7

Eurex Clearing's PRISMA

**EurexOTC Clear** 

CCP

T7 cash markets including Xetra (XETR + Börse Frankfurt) and PEX

T7 derivatives markets including Eurex trading and EEX

Area B: Regulatory Hub

Eurex Repo

Buy-In Agent

Area	Leased Line IP	Internet IP	Port
А	193.29.90.67	193.29.90.132	Private: 2222, Public: 2221
В	193.29.90.99		Private: 2232, Public: 2231

Leased lines connecting to Access Points in Singapore and Hong Kong as well as iAccess connections do not provide connectivity to the Common Report Engine. Native Internet access should be used instead.

Please note that the bandwidth on a leased line available for the Common Report Engine is determined by the configured MIC itself.

Deutsche Börse Group	Deutsche Börse AG
N7 Network Access Guide	
	Version 2.1.9

# 8. Common Upload Engine

The Common Upload Engine (CUE) allows admitted participants of the DBAG Group to upload participant data for dedicated services provided by DBAG Group.

Participants can automate the upload of data files to the CUE via secure transfer protocol (SFTP) and must provide the public part of a SSH key pair via the DBAG Member Section to participate. The public key is provided to the CUE infrastructure after the key upload and validation.

Depending on the service used, participants must connect to the service in a given time window and upload files in a predefined format.

Communication with the CUE is based on OpenSSH. The OpenSSH server authenticates users using the standard methods supported by the SSH protocol (<a href="https://www.openssh.com/specs.html">https://www.openssh.com/specs.html</a>).

For more information on accessing the Common Upload Engine, please refer to the Common Upload Engine User Guide on the Xetra and Eurex websites

The CUE is divided into areas.

Area A gives upload access to files of the following service:

#### LSOC

Area	Leased Line IP	Internet IP	Port
Α	193.29.90.70	t.b.a.	2251
В	193.29.90.102	d.	

Area B gives upload access to files of the following service:

Regulatory Reporting Eurex and FWB (non-MIFIR reporting, short code and algoID upload)

• Area	Leased Line IP	Internet IP	Port
Α	193.29.90.88	193.29.90.158	2261
В	193.29.90.119	1001251001100	

Deutsche Börse Group	Deutsche Börse AG
N7 Network Access Guide	
	Version 2.1.9

# 9. Eurex Repo's F7 Interfaces

Both, the browser-based GUI and the F7 API can connect to Eurex Repo's F7 system either via leased line or via Internet.

In either case client authentication will be done by using x.509 certificates. The certificate will be used to encrypt all data transmitted between the browser-based GUI or any third-party application.

Certificates need to be created according to the "Eurex Repo F7 Connectivity Guide" manual. Once created the public key of the certificate needs to be uploaded to the DBAG member section at <a href="https://membersection.deutsche-boerse.com/">https://membersection.deutsche-boerse.com/</a>

Participants with dual leased line connectivity to Deutsche Börse will experience asymmetrical routing on the Eurex Repo interfaces. See chapter 3.3 for details.

# 9.1 Eurex Repo's F7 Trading GUI

Eurex Repo's F7 GUI can be accessed via links or URLs. These URLs differ based on the type of connection (Leased line vs. Internet) and based on the environment (Production vs. Simulation).

Any of these four URLs can be placed in the bookmarks of the user's browser or placed as links on the desktop.

Environment	Туре	URL	
Simulation	Leased Line	https://simulation.vpn.eurexrepo.com:9443/TRADING_GUI	
Simulation	Internet	https://simulation.eurexrepo.com:9443/TRADING_GUI	
Production	Leased Line	https://production.vpn.eurexrepo.com:8443/TRADING_GUI	
	Internet	https://production.eurexrepo.com:8443/TRADING_GUI	
Advanced	Leased Line	https://advsimulation.vpn.eurexrepo.com:8443/TRADING_GUI	
Simulation	Internet	https://advsimulation.eurexrepo.com:8443/TRADING_GUI	

## 9.2 Eurex Repo's F7 API

The F7 API connection gateways are accessed via URLs. These URLs addresses differ based on the type of connection (Leased line vs. Internet) and based on the environment (Production vs. Simulation).

Environment	Туре	IP Address	Port
Simulation	Leased Line	amqps://simu-f7-api.vpn.eurexrepo.com 193.29.95.217	11575
	Internet	amqps://simu-f7-api.eurexrepo.com	11575

Deutsche Börse Group	Deutsche Börse AG	
N7 Network Access Guide		
	Version 2.1.9	

Environment	Туре	IP Address	Port
		193.29.90.166	
Production	Leased Line	Leased Line amqps://prod-f7-api.vpn.eurexrepo.com 193.29.95.218	
	Internet	amqps://prod-f7-api.eurexrepo.com 193.29.90.167	11475
Advanced Simulation	Leased Line	amqps://advsimu-f7-api.vpn.eurexrepo.com 193.29.95.220	11975
	Internet	amqps://advsimu-f7-api.eurexrepo.com 193.29.90.169	11975

# 9.3 Eurex Repo's F7 FIX Interface

The F7 FIX gateways are accessed via URLs. These URLs addresses differ based on the type of connection (Leased line vs. Internet) and based on the environment (Production vs. Simulation).

Please note that the same IP address is used in multiple environments.

Environment	Туре	IP Address	Port
Simulation	Leased Line	simu-f7-fix.vpn.eurexrepo.com 193.29.95.222	11577
	Internet	simu-f7-fix.eurexrepo.com 193.29.90.177	11577
Production	Leased Line	prod-f7-fix.vpn.eurexrepo.com 193.29.95.222	11477
	Internet	prod-f7fix.eurexrepo.com 193.29.90.177	11477
Advanced	Leased Line	advsimu-f7-fix.vpn.eurexrepo.com 193.29.95.222	11977
Simulation	Internet	advsimu-f7-fix.eurexrepo.com 193.29.90.177	11977

Deutsche Börse Group	Deutsche Börse AG
N7 Network Access Guide	
	Version 2.1.9

# 10. Buy-In Agent Interfaces

To establish a secure connection to the Buy-In Agent system, SSL certificates (x.509) signed by Deutsche Börse's Certificate Authority (CA) are used. Certificate authentication is required for GUI and API and via Internet and Leased Line connections. Please see the manual "Buy-In Agent Connectivity Guide" when logged into the web portal in the Member Section under Technical Connection – "Buy-In agent Account" – in the support box (e.g. via <a href="https://membersection.deutsche-boerse.com/">https://membersection.deutsche-boerse.com/</a>

# 10.1 Buy-In Agent Trading GUI

The Buy-In Agent GUI can be accessed via URLs. These URLs differ based on the type of connection (Leased line vs. Internet) and based on the environment (Production vs. Simulation). Any of these four URLs can be placed in the bookmarks of the user's browser or placed as links on the desktop.

Environment	Туре	URL/IP	Port
	Leased Line	https://simulation.vpn.buyinagent.com:5443/BUYINAGENT_GUI 193.29.88.227	5443
Simulation	Internet	https://simulation.buyinagent.com:5443/BUYINAGENT_GUI 193.29.90.187	5443
Production	Leased Line	https://production.vpn.buyinagent.com:4443/BUYINAGENT_GUI 193.29.88.225	4443
Floudellon	Internet	https://production.buyinagent.com:4443/BUYINAGENT_GUI 193.29.90.185	4443

# 10.2 Buy-In Agent API

The Buy-In Agent API connection gateways are accessed via URLs. These URLs addresses differ based on the type of connection (Leased line vs. Internet) and based on the environment (Production vs. Simulation).

Environment	Туре	IP Address	Port
Simulation	Leased Line	amqps://simu-api.vpn.buyinagent.com 193.29.88.226	10575
	Internet	amqps://simu-api.buyinagent.com 193.29.90.186	10575
Production	Leased Line	amqps://prod-api.vpn.buyinagent.com 193.29.88.224	10475
	Internet	amqps://prod-api.buyinagent.com 193.29.90.184	10475

Deutsche Börse Group	Deutsche Börse AG
N7 Network Access Guide	
	Version 2.1.9

## 11. Cash T7 Interfaces

#### 11.1 Cash T7 Transaction Interfaces

### 11.1.1 Cash T7 ETI (Enhanced Trading Interface)

Cash ETI is an asynchronous message-based interface. A connection between participants and the respective T7 backend is established via a TCP/IP connection. The interface is session-oriented. A session is established between the participants' machine and a Cash ETI gateway. The gateway types available are partition specific (PS) and low frequency (LF).

The PS gateways allow routing only to a specific partition. Sessions may login to only one partition specific gateway at a time and have to specify the partition Id in their initial connection request.

Low frequency gateways allow routing to all partitions. To ensure an optimal load balancing of the LF sessions to the LF trading gateways, recommended primary and backup trading gateways are assigned to LF sessions during the ordering process. The recommended LF trading gateways for a session can be found in the "ETI Session Details" window or the configuration printout which are available in the respective member section under the "Technical Connection > Current configuration" option. A full list of the IP addresses for the active/standby PS gateways and the LF trading gateways for the respective T7 instance are provided below.

Please note that PS gateways are available for Xetra T7 (XETR) and Vienna (XVIE), whereas Börse Frankfurt T7 and all other Partner Exchanges offer access via low-frequency gateways only.

The LF trading gateways are marketplace specific and therefore gain access to the respective exchange. The specific gateway assigned to the individual markets must be used (see chapter 11.1.1.1 and 0 for more details)



Figure 17: Cash ETI session logon process

Deutsche Börse Group	Deutsche Börse AG
N7 Network Access Guide	
	Version 2.1.9

The Cash T7 gateway infrastructure is built redundantly, as indicated in the figure below. A set of gateways including low frequency trading gateways for low frequency (LF) sessions and partition specific gateways for high frequency (HF) sessions primarily attached to one line connection of a participant. A redundancy link between side A and side B ensures network failover for redundant two leased line installations.

A redundancy link between side A and side B exists to ensure network failover for redundant two leased line installations and guarantees that all gateways are reachable via a single line in case of a failure. The redundancy link introduces additional latency of more than  $50~\mu s$  and should therefore be actively used in emergency situations only.

For this reason, participants are advised to order a redundant leased line setup (connection option with two leased lines). If one leased line connection fails, the other connection gateway and the corresponding set of LF and PS gateways can still be accessed.

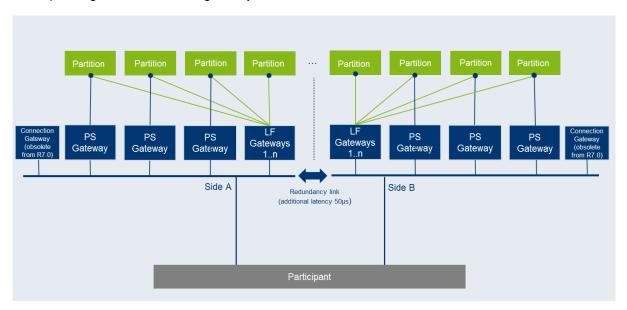


Figure 18: Cash T7 ETI gateway infrastructure

Deutsche Börse Group	Deutsche Börse AG
N7 Network Access Guide	
	Version 2.1.9

# 11.1.1.1 Cash T7 ETI - Details for Xetra T7

Env.	Gateway	IP subn	Ports	Protocol	
	type	Side A	Side B		
Production	LF Trading Gateways*1	185.102.253.0/27	185.102.253.32/27	19006	TCP/IP
Produ	PS Trading Gateways	185.102.253.64/27	185.102.253.96/27	19043	TCP/IP
Simulation	LF Trading Gateways*1	193.29.94.64/27	193.29.94.96/27	19506	TCP/IP
Simul	PS Trading Gateways	193.29.94.128/27	193.29.94.160/27	19543	TCP/IP

<sup>\*1 =</sup> Access to Partner Exchanges (except for XVIE, see below) is provided via low-frequency gateways only. The low-frequency gateways are marketplace specific and therefore only offer access to the Deutsche Börse Cash Market (MIC:XETR)

IP addresses of the Xetra T7 ETI gateways are listed in the table below:

Env.	Gateway #	Gateway type	Participant connection	IP address
	L52X	LF trading Gateway	Side A	185.102.253.1
	L54X	LF Trading Gateway	Side A	185.102.253.2
	Partition 50 (active)	PS Trading Gateway	Side A	185.102.253.70
	Partition 51 (standby)	PS Trading Gateway	Side A	185.102.253.71
	Partition 52 (active)	PS Trading Gateway	Side A	185.102.253.72
tion	Partition 53 (standby)	PS Trading Gateway	Side A	185.102.253.73
Production	Partition 54 (active)	PS Trading Gateway	Side A	185.102.253.74
Pro	Partition 55 (standby)	PS Trading Gateway	Side A	185.102.253.75
	Partition 56 (active)	PS Trading Gateway	Side A	185.102.253.76
	Partition 57 (standby)	PS Trading Gateway	Side A	185.102.253.77
	Partition 58 (active)	PS Trading Gateway	Side A	185.102.253.78
	Partition 59 (standby)	PS Trading Gateway	Side A	185.102.253.79
	Partition 60 (active)	PS Trading Gateway	Side A	185.102.253.80

Deutsche Börse Group	Deutsche Börse AG
N7 Network Access Guide	
	Version 2.1.9

	L51X	LF Trading Gateway	Side B	185.102.253.033
	L53X	LF Trading Gateway	Side B	185.102.253.034
	Partition 50 (standby)	PS Trading Gateway	Side B	185.102.253.110
	Partition 51 (active)	PS Trading Gateway	Side B	185.102.253.111
	Partition 52 (standby)	PS Trading Gateway	Side B	185.102.253.112
ion	Partition 53 (active)	PS Trading Gateway	Side B	185.102.253.113
Production	Partition 54 (standby)	PS Trading Gateway	Side B	185.102.253.114
Proc	Partition 55 (active)	PS Trading Gateway	Side B	185.102.253.115
	Partition 56 (standby)	PS Trading Gateway	Side B	185.102.253.116
	Partition 57 (active)	PS Trading Gateway	Side B	185.102.253.117
	Partition 58 (standby)	PS Trading Gateway	Side B	185.102.253.118
	Partition 59 (active)	PS Trading Gateway	Side B	185.102.253.119
	Partition 60 (standby)	PS Trading Gateway	Side B	185.102.253.120

	Partition 30 (active)	PS Trading Gateway	Side A	193.29.94.130
	Partition 31 (active)	PS Trading Gateway	Side A	193.29.94.129
	Partition 32 (active)	PS Trading Gateway	Side A	193.29.94.131
	Partition 33 (active)	PS Trading Gateway	Side A	193.29.94.132
<u> </u>	Partition 34 (active)	PS Trading Gateway	Side A	193.29.94.133
Simulation	L32X	LF Trading Gateway	Side A	193.29.94.65
<u>ii</u>	Partition 30 (standby)	PS Trading Gateway	Side B	193.29.94.162
S	Partition 31 (standby)	PS Trading Gateway	Side B	193.29.94.161
	Partition 32 (standby)	PS Trading Gateway	Side B	193.29.94.163
	Partition 33 (standby)	PS Trading Gateway	Side B	193.29.94.164
	Partition 34 (standby)	PS Trading Gateway	Side B	193.29.94.165
	L31X	LF Trading Gateway	Side B	193.29.94.97

Please Note: "active" / "standby" represents the normal mode of operation for the individual partition specific gateways. In the case of a gateway failure, the operation mode of the individual gateways may change.

Deutsche Börse Group	Deutsche Börse AG	
N7 Network Access Guide		
	Version 2.1.9	

## 11.1.1.2 Cash T7 ETI - Details for Partner Exchanges

Partition Specific Gateways are available for the XVIE partner exchange only.

Env.	Gateway	IP subn	Ports	Protocol	
	type	Side A Side B			
Production	PS Trading Gateways	193.29.92.144/29	193.29.92.152/29	19043	TCP/IP
Simulation	PS Trading Gateways	193.29.92.192/29	193.29.92.200/29	19543	TCP/IP

IP addresses of the Partition Specific Gateways for XVIE are listed in the table below:

Env.	Gateway #	Gateway type	Participant connection	IP address
Draduation	Partition 80* (active)	PS Trading Gateway	Side B	193.29.92.153
Production	Partition 80* (standby)	PS Trading Gateway	Side A	193.29.92.145
Simulation	Partition 81 (active)	PS Trading Gateway	Side A	193.29.92.193
	Partition 81 (standby	PS Trading Gateway	Side B	193.29.92.201

<sup>\* -</sup> Partition 80 will be renamed to Partition 81. The exact date will be announced separately

The LF trading gateways are marketplace specific and therefore to gain access to the respective partner exchanges for Vienna (XVIE), Budapest (XBUD), Ljubljana (XLJU), Prague (XPRA), Zagreb (XZAG), Bulgaria (XBUL) and Malta (XMAL), the gateway assigned to the individual markets must be used e.g. is not possible to access the Vienna exchange (XVIE) via those ETI LF gateways which have been assigned to the Malta (XMAL) exchange.

Env.	Gateway	Markets	IP st	IP subnets		Proto
	type		Side A	Side B		col
Production	LF Trading Gateways	XVIE, XBUD, XLJU, XPRA, XZAG	193.29.92.160/29	193.29.92.168/29	19006	TCP/IP
Proc	LF Trading Gateways	XBUL, XMAL	193.29.92.160/29	193.29.92.168/29	19006	TCP/IP
Simulation	LF Trading Gateways	XVIE, XBUD, XLJU, XPRA, XZAG	193.29.92.208/29	193.29.92.216/29	19506	TCP/IP
Sim	LF Trading Gateways	XBUL, XMAL	193.29.92.208/29	193.29.92.216/29	19506	TCP/IP

Deutsche Börse Group	Deutsche Börse AG
N7 Network Access Guide	
	Version 2.1.9

IP addresses of the T7 ETI gateways for Partner Exchanges are listed in the table below:

Env.	Gateway	Markets	Gateway type	Participant connection	IP address
	L70X	XBUL, XMAL	LF Trading Gateway	Side A	193.29.92.161
	L71X	XBUL, XMAL	LF Trading Gateway	Side B	193.29.92.169
Production	L80X	XVIE, XBUD, XLJU, XPRA, XZAG	LF Trading Gateway	Side A	193.29.92.162
	L81X	XVIE, XBUD, XLJU, XPRA, XZAG	LF Trading Gateway	Side B	193.29.92.170
	L50X	XVIE, XBUD, XLJU, XPRA, XZAG	LF Trading Gateway	Side A	193.29.92.209
Simulation	L51X	XVIE, XBUD, XLJU, XPRA, XZAG	LF Trading Gateway	Side B	193.29.92.217
	L60X	XBUL, XMAL	LF Trading Gateway	Side A	193.29.92.210
	L61X	XBUL, XMAL	LF Trading Gateway	Side B	193.29.92.218

Please note: the use of the Market Place specific gateways will be mandatory with T7 Release 10.1

# 11.1.1.3 Cash T7 ETI - Details for Börse Frankfurt T7

Env.	Gateway	IP subnets		Ports	Protocol	
	type	Side A	Side B			
Production	LF Trading Gateways	185.102.253.0/27	185.102.253.32/27	16006	TCP/IP	
Simulation	LF Trading Gateways	193.29.94.64/27	193.29.94.96/27	16506	TCP/IP	

IP addresses of the Börse Frankfurt T7 ETI gateways are listed in the table below:

Env.	Gateway #	Gateway type	Participant connection	IP address
	L02X	LF Trading Gateway	Side A	185.102.253.3
Production	L04X	LF Trading Gateway	Side A	185.102.253.4
Production	L01X	LF Trading Gateway	Side B	185.102.253.35
	L03X	LF Trading Gateway	Side B	185.102.253.36
Simulation	L06X	LF Trading Gateway	Side A	193.29.94.66
Simulation	L05X	LF Trading Gateway	Side B	193.29.94.98

Partition Specific Gateways are not available for Börse Frankfurt T7

Deutsche Börse Group	Deutsche Börse AG
N7 Network Access Guide	
	Version 2.1.9

### 11.1.2 Cash T7 Admin GUI, Cash T7 Trader GUI and Cash T7 Clearer GUI

There are three graphical user interfaces available for Xetra T7 and Börse Frankfurt T7:

- The Cash T7 Trader GUI for on-exchange trading.
- The Cash T7 Admin GUI for user maintenance, maintenance of entitlements and Transaction Size Limits (TSL) on user/trader level. The Cash T7 Admin GUI is always provided within a MIC, even if a GUI Channel is configured on the same line.
- The Cash T7 Clearer GUI is used by Clearing Members to monitor and to control trading activities of their customers.

All Cash T7 GUIs can be accessed via leased line connections or alternatively through the Internet (Native Internet connection).

All T7 GUIs can be started via designated landing pages using a Java Web Start mechanism, which is included (only) in the Oracle Java Runtime.

Customers who decide to us a different implementation of the Java 8 Runtime Environment, i.e. the Azul Zulu JRE provided by Deutsche Börse, can start all Cash T7 GUIs using a different mechanism: the T7 GUI Launcher. For further details on how to download and install the T7 GUI Launcher please refer to the document "T7 GUI Launcher – Installation manual for T7 Trader GUI, T7 Admin GUI and T7 Clearer GUI" which is available in the System Documentation areas of eurex.com and xetra.com.

The new T7 GUI Launcher uses the same servers used by the traditional Landing Page and Web Start mechanism.

Once launched by either one of the two mechanisms, the GUI applications encrypt the data sent over the Internet. Although port 80 is used, firewalls will not be able to read the content (payload) of the TCP/IP packets sent on this port.

For encryption and authentication, a SSH-2 key pair has to be created and the public key has to be uploaded via the web portal in the Member Section under <a href="https://member.deutsche-boerse.com/">https://member.deutsche-boerse.com/</a>. Please consult the GUI manual for further details on SSH-2 key pair creation and upload.

If traffic of the participant is sent through local proxy servers, the proxy server's details need to be configured within the login screen of the GUI. Please consult the GUI manual for further details on how to configure the GUI for Internet usage via local proxy servers.

For leased lines connections the local IP-address for GUI connections is expected to be within the assigned participant LAN.

Technical implementation can be done by placing a proxy server in the participant LAN, taking on one side the connections to the trading desks, and on the other side residing in the assigned participant LAN. Alternatively, Network Address Translation (NAT) protocols can be implemented in the trading participant's network to shield the in-house networks and translate them to addresses in the assigned participant LAN.

Access to the following servers is necessary to access the T7 GUI solution. This affects the setup of the network firewall from a customer point of view:

1. Access to the dedicated GUI webpage and the Java WebStart server behind is required to download the Java applet (JAR file).

Deutsche Börse Group	Deutsche Börse AG
N7 Network Access Guide	
	Version 2.1.9

2. Access to the T7 crypto proxy server (for Internet) or the T7 proxy server (for leased lines) is required to access T7 via the Cash T7 Trader GUI, Cash T7 Clearer GUI and Cash T7 Admin GUI.

#### Access to the GUI webpages

To initiate the Java WebStart process a state-of-the-art web browser needs to be started to access the dedicated GUI webpage, hich can be reached by the URL addresses provided in the tables below.

Clicking on the link "T7 Trader GUI" initiates the Java WebStart mechanism to download the GUI Java applet (JAR file) from the WebStart server. Java WebStart verifies if the current version of the GUI is already present in the local cache of the participant's client computer.

If the latest version has already been downloaded during a previous launch, the cached version is used with no download being necessary. If a newer version is available on the WebStart server, then it will be downloaded automatically and stored in the cache to be used in the future.

Browsing to the GUI webpage is based on TCP/IP on port 80 or 443 (SSL). The following addresses are used for Internet or leased line connections:

## **GUI webpage / T7 GUI Launcher**

Connection option	Landing Page URL	IP Address	Port	Protocol	
X	Xetra T7				
Internet	https://t7gui.production.xetra.com/xetr https://t7gui.simulation.xetra.com/xetr https://t7gui.emergency.xetra.com/xetr	193.29.90.179 193.29.90.180 193.29.90.178	443	TCP/IP	
Leased line	https://t7gui.production.vpn.xetra.com/xetr https://t7gui.simulation.vpn.xetra.com/xetr https://t7gui.emergency.vpn.xetra.com/xetr	193.29.93.163 193.29.93.167 193.29.93.162	443	TCP/IP	
X	Cetra Budapest T7				
Internet	https://t7gui.production.xetra.com/xbud https://t7gui.simulation.xetra.com/xbud https://t7gui.emergency.xetra.com/xbud	193.29.90.179 193.29.90.180 193.29.90.178	443	TCP/IP	
Leased line	https://t7gui.production.vpn.xetra.com/xbud https://t7gui.simulation.vpn.xetra.com/xbud https://t7gui.emergency.vpn.xetra.com/xbud	193.29.93.163 193.29.93.167 193.29.93.162	443	TCP/IP	
X	etra Bulgaria T7				
Internet	https://t7gui.production.xetra.com/xbul https://t7gui.simulation.xetra.com/xbul https://t7gui.emergency.xetra.com/xbul	193.29.90.179 193.29.90.180 193.29.90.178	443	TCP/IP	
Leased line	https://t7gui.production.vpn.xetra.com/xbul https://t7gui.simulation.vpn.xetra.com/xbul https://t7gui.emergency.vpn.xetra.com/xbul	193.29.93.163 193.29.93.167 193.29.93.162	443	TCP/IP	

Deutsche Börse Group	Deutsche Börse AG
N7 Network Access Guide	
	Version 2.1.9

	Xetra Ljubljana T7			
Internet	https://t7gui.production.xetra.com/xlju https://t7gui.simulation.xetra.com/xlju https://t7gui.emergency.xetra.com/xlju	193.29.90.179 193.29.90.180 193.29.90.178	443	TCP/IP
Leased	https://t7gui.production.vpn.xetra.com/xlju https://t7gui.simulation.vpn.xetra.com/xlju https://t7gui.emergency.vpn.xetra.com/xlju	193.29.93.163 193.29.93.167 193.29.93.162	443	TCP/IP
	Xetra Malta T7			
Internet	Xetra Malta T7 https://t7gui.production.xetra.com/xmal https://t7gui.simulation.xetra.com/xmal https://t7gui.emergency.xetra.com/xmal	193.29.90.179 193.29.90.180 193.29.90.178	443	TCP/IP

	Xetra Prague T7			
Internet	https://t7gui.production.xetra.com/xprg https://t7gui.simulation.xetra.com/xprg https://t7gui.emergency.xetra.com/xprg	193.29.90.179 193.29.90.180 193.29.90.178	443	TCP/IP
Leased line	https://t7gui.production.vpn.xetra.com/xprg https://t7gui.simulation.vpn.xetra.com/xprg https://t7gui.emergency.vpn.xetra.com/xprg	193.29.93.163 193.29.93.167 193.29.93.162	443	TCP/IP
	Xetra Vienna T7			
Internet	https://t7gui.production.xetra.com/xvie https://t7gui.simulation.xetra.com/xvie https://t7gui.emergency.xetra.com/xvie	193.29.90.179 193.29.90.180 193.29.90.178	443	TCP/IP
Leased line	https://t7gui.production.vpn.xetra.com/xvie https://t7gui.simulation.vpn.xetra.com/xvie https://t7gui.emergency.vpn.xetra.com/xvie	193.29.93.163 193.29.93.167 193.29.93.162	443	TCP/IP
	Xetra Zagreb T7			
Internet	https://t7gui.production.xetra.com/xzag https://t7gui.simulation.xetra.com/xzag https://t7gui.emergency.xetra.com/xzag	193.29.90.179 193.29.90.180 193.29.90.178	443	TCP/IP
Leased line	https://t7gui.production.vpn.xetra.com/xzag https://t7gui.simulation.vpn.xetra.com/xzag https://t7gui.emergency.vpn.xetra.com/xzag	193.29.93.163 193.29.93.167 193.29.93.162	443	TCP/IP

Deutsche Börse Group	Deutsche Börse AG	
N7 Network Access Guide		
	Version 2.1.9	

	Börse Frankfurt T7			
Internet	https://t7gui.production.xetra.com/xfra https://t7gui.simulation.xetra.com/xfra https://t7gui.emergency.xetra.com/xfra	193.29.90.179 193.29.90.180 193.29.90.178	443	TCP/IP
Leased	https://t7gui.production.vpn.xetra.com/xfra https://t7gui.simulation.vpn.xetra.com/xfra https://t7gui.emergency.vpn.xetra.com/xfra	193.29.93.163 193.29.93.167 193.29.93.162	443	TCP/IP

Transferring the JAR file via Java Web Start is based on TCP/IP on port 80 or port 443 (SSL). To serve that purpose, two sets of Java Web Start servers are used: one for Internet and one for leased line connections.

The new T7 GUI Launcher uses the same servers to download the GUI JARs, but accesses these only via https (443) and by fully qualified domain names (fqdn).

#### Java Web Start Server

Connection option		Java Web Start Server	IP	Ports	Protocol
All T7 cash markets					
Internet		t7gui.production.xetra.com t7gui.simulation.xetra.com t7gui.emergency.xetra.com	193.29.90.179 193.29.90.180 193.29.90.178	443	TCP/IP
Leased Line		t7gui.production.vpn.xetra.com t7gui.simulation.vpn.xetra.com t7gui.emergency.vpn.xetra.com	193.29.93.163 193.29.93.167 193.29.93.162	443	TCP/IP

As the T7 Java Web Start server only has one common source IP subnet for both sides (lines), customers with dual connectivity to T7 should consider the use of a redundant gateway protocol such as Cisco's HSRP or VRRP functionality in the participant LAN for the IP gateway address to the above network, to ensure connectivity in the case of a participant router failure.

Deutsche Börse Group	Deutsche Börse AG	
N7 Network Access Guide		
	Version 2.1.9	

# Access to the T7 proxy servers

Once the GUI application has been started within the local Java Virtual Machine, the following network communication between the client computer and the receiving Cash market proxy servers will be used for further communication:

## Xetra T7

Env.	Connection option	IP addresses	IP subnets	Ports: Trader GUI	Ports: Admin GUI	Ports: Clearer GUI	Protocol
ڃ	Internet	193.29.90.217	193.29.90.192/27	80	80 80	80	TCP/IP
ctio	internet	193.29.90.218	193.29.90.192/27   60	80			
Production	Leased line - side A	185.102.253.161	185.102.253.160/28	9090	80	8089	TCP/IP
<u>a</u>	Leased line - side B	185.102.253.177	185.102.253.176/28	8089			
ے	Internet	193.29.90.233	193,29,90,224/27	80 80	90	80	TCP/IP
atio	miemei	193.29.90.234	193.29.90.224/27	80	00	80	
Simulation	Leased line - side A	193.29.94.225	193.29.94.224/29	0000	80	9090	TCD/ID
Si	Leased line - side B	193.29.94.233	193.29.94.232/29	8089	00	8089	TCP/IP

The following hostnames (fully qualified domain names, FQDN) must be resolvable to the IP addresses listed in the table:

Connection option	CryptoProxy FQDN	IP Addresses
Internet	guiproxyp1.xetra.com guiproxyp2.xetra.com guiproxys1.xetra.com guiproxys2.xetra.com	193.29.90.217 193.29.90.218 193.29.90.233 193.29.90.234
Leased line	guiproxyp1.vpn.xetra.com guiproxyp2.vpn.xetra.com guiproxys1.vpn.xetra.com guiproxys2.vpn.xetra.com	185.102.253.161 185.102.253.177 193.29.94.225 193.29.94.233

Deutsche Börse Group	Deutsche Börse AG	
N7 Network Access Guide		
	Version 2.1.9	

# Börse Frankfurt T7

Env.	Connection option	IP addresses	IP subnets	Ports: Trader GUI	Ports: Admin GUI	Ports: Clearer GUI	Protocol
Ē	Internet	193.29.90.215	102 20 00 102/27	82	82	82	TCP/IP
ıctio	Internet	193.29.90.216	193.29.90.192/27 82	02			
Production	Leased line - side A	185.102.253.162	185.102.253.160/28	9004	82	8091	TCP/IP
Ē	Leased line - side B	185.102.253.178	185.102.253.176/28	8091			
	Internet	193.29.90.253	193.29.90.224/27	82	82	82	TCP/IP
atio		193.29.90.254	193.29.90.224/27	3.29.90.224/27 82	52 62		
Simulation	Leased line - side A	193.29.94.227	193.29.94.224/29	0004	82	9004	TCD/ID
	Leased line - side B	193.29.94.235	193.29.94.232/29	8091	02	8091	TCP/IP

If a firewall is used, the ports above must be configured. For load balancing reasons the subnets with possible proxy IP addresses are listed. Potential firewalls should allow traffic to the specified subnets.

The following hostnames (fully qualified domain names, FQDN) must be resolvable to the IP addresses listed in the table:

Connection option	CryptoProxy FQDN	IP Addresses
Internet	guiproxyp1.boerse-frankfurt.de guiproxyp2.boerse-frankfurt.de guiproxys1.boerse-frankfurt.de guiproxys2.boerse-frankfurt.de	193.29.90.215 193.29.90.216 193.29.90.254 193.29.90.253
Leased line	guiproxyp2.vpn.boerse-frankfurt.de guiproxyp1.vpn.boerse-frankfurt.de guiproxys1.vpn.boerse-frankfurt.de guiproxys2.vpn.boerse-frankfurt.de	185.102.253.178 185.102.253.162 193.29.94.227 193.29.94.235

Deutsche Börse Group	Deutsche Börse AG		
N7 Network Access Guide			
	Version 2.1.9		

## 11.1.3 Cash T7 FIX Gateway

The FIX connection between a participant's infrastructure and a Cash T7 FIX Gateway is established via a TCP/IP connection.

The Cash T7 FIX Gateway infrastructure is built redundantly per T7 instance, as indicated in the diagram below. One set of gateways is primarily attached to one line connection of a participant. A redundancy link between side A and side B ensures network failover for redundant two leased line installations.

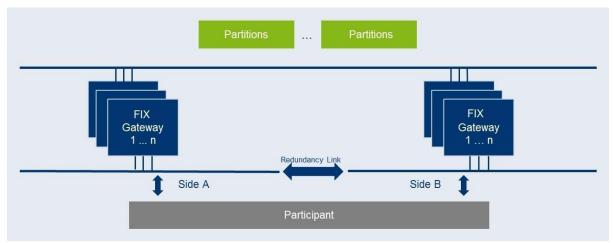


Figure 19: Cash T7 FIX Gateway infrastructure

For this reason, participants are advised to order a redundant leased line setup (connection option with two leased lines). If one leased line connection fails, the other Cash T7 FIX Gateway can still be accessed.

For each FIX session, two individual IP addresses and port numbers per environment (simulation and production) are assigned and provided during the ordering process of the FIX session, one for a primary gateway and another one for a secondary gateway. Only the assigned gateways accept connection requests from clients using the assigned unique identifier of the FIX session in the field SenderCompID (49).

Participants may choose any of the two assigned IP address and port number combinations. However, it is suggested to use the primary gateway IP address as the primary connection and the secondary gateway IP address as the backup connection. The participant is free to use any source address from its assigned member LAN.

Please note that a simultaneous logon with the same SenderCompID (49) to both gateways is not possible.

Deutsche Börse Group	Deutsche Börse AG	
N7 Network Access Guide		
	Version 2.1.9	

# 11.1.3.1 Cash T7 FIX Gateway - Details for Xetra T7

The following IP addresses in the respective IP subnets are assigned for the Xetra T7 FIX gateways:

Env.	Connection option	IP addresses	IP subnets	Ports	Protocol
Production	Leased line - side A	90.152.253.41	90.152.253.0/24	individually	TCP/IP
Produ	Leased line - side B	90.153.253.41	90.153.253.0/24	assigned	TGP/IP
ation	Leased line - side A	90.152.253.42	90.152.253.0/24	individually	T00/10
Simulation	Leased line - side B	90.153.253.42	90.153.253.0/24	assigned	TCP/IP

## 11.1.3.2 Cash T7 FIX Gateway - Details for Partner Exchanges

The FIX gateways listed in the tables above are also the FIX gateways that are to be used for the Vienna (XVIE), Budapest (XBUD), Ljubljana (XLUJ), Prague (XPRA), Zagreb (XZAG), Bulgaria (XBUL) and Malta (XMAL) partner exchanges

## 11.1.3.3 Cash T7 FIX Gateway - Details for Börse Frankfurt T7

The following IP addresses in the respective IP subnets are assigned for the Börse Frankfurt T7 FIX gateways:

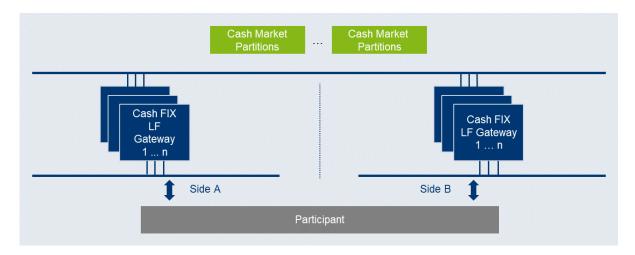
Env.	Connection option	IP addresses	IP subnets	Ports	Protocol
Production	Leased line - side A	90.152.253.196	90.152.253.0/24	individually	TCP/IP
Produ	Leased line - side B	90.153.253.197	90.153.253.0/24	assigned	TOP/IP
lation	Leased line - side A	90.152.253.197	90.152.253.0/24	individually	TCD/ID
Simulation	Leased line - side B	90.153.253.198	90.153.253.0/24	assigned	TCP/IP

Deutsche Börse Group	Deutsche Börse AG	
N7 Network Access Guide		
	Version 2.1.9	

#### 11.1.4 Cash T7 FIX LF Interface

The network connection between a participant's infrastructure and the T7 Cash FIX LF interface gateway is established via a TCP/IP connection.

The FIX LF interface gateway infrastructure is built redundantly, as indicated in the diagram below. One set of gateways is primarily attached to one line connection of a participant. A redundancy link between side A and side B ensures network failover for redundant two leased line installations.



Unlike the sessions for the FIX gateway, all FIX LF sessions use the same target FIX LF gateway IP address and port number per environment (simulation and production). At any one point of time only one of the FIX LF gateways will be active and accept requests. Under normal circumstances, the gateway labelled as "active" in the table below is the one to which participants should initially attempt their session logins. The standby gateway will only become active in the event of a gateway failover.

Both active and standby FIX LF gateways will undergo the same startup stage:

- At startup, listen ports will be created and activated. If a connection attempt to the listen port is refused, then the gateway is either not available or in an early phase of the startup process.
- Once the gateways have been completely started both gateways will accept TCP connections
  on the respective IP address and port but will drop the client after 25 seconds of inactivity or if
  the client sends a request (at least one byte).

Following the startup, only the active FIX LF gateway will recover the states of the individual markets (e.g.) XETR, XEUR. Active and standby FIX LF gateways are indistinguishable from customer perspective until the first market has been recovered by the active gateway:

- During the recovery process of the first market, the active gateway will terminate all existing TCP connections before new TCP connections will be accepted.
- Once the recovery process for a market has been completed, the active gateway will switch to the normal operation mode for the market which has been completely recovered and a session logon for that market will be possible.
- If a connection request is accepted but the logon to a specific market is still rejected (error text "login not yet enabled for market [MIC]"), this indicates that at least one market has been completely recovered but the market for which the logon request was sent is still in the recovery process.

Deutsche Börse Group	Deutsche Börse AG
N7 Network Access Guide	
	Version 2.1.9

- In the event of a gateway failover, the standby gateway will behave in exactly the same way as previously the active gateway during its transition phase to the normal operating mode.

The best practice for making a connecting to the currently active FIX LF gateway is as follows:

- 1. Attempt connection and login on the "active" FIX LF gateway ("active" as indicated in the table below).
- 2. If unsuccessful, attempt a connection and login to the "standby" FIX LF gateway.
- 3. If unsuccessful, revert to the "active" FIX LF gateway.
- 4. Repeat the process until a session login has become successful.
- 5. On connection loss restart at step 1) using the "standby" FIX LF gateway first.

The FIX LF interface neither supports load balancing nor any kind of failover triggered by FIX LF clients.

### 11.1.4.1 Cash T7 FIX LF Interface - Transport Layer Security

From T7 Release 10.1 onwards, the FIX LF Gateways provide an additional connection option and provide transport layer security (payload encryption) via a separate listen port. The payload encryption is implemented via OpenSSL using TLS 1.2 (with restricted cipher-suites) ensuring that the non-fully controlled connections to the FIX LF Gateway cannot be compromised by a third party.

The following cypher suites are supported by the FIX LF Gateway:

- TLS\_ECDHE\_RSA\_WITH\_AES\_256\_GCM\_SHA384
- TLS\_ECDHE\_RSA\_WITH\_AES\_256\_CBC\_SHA384
- TLS\_ECDHE\_RSA\_WITH\_AES\_128\_GCM\_SHA256
- TLS\_ECDHE\_RSA\_WITH\_AES\_128\_CBC\_SHA256

#### 11.1.4.2 Cash T7 FIX LF Interface - Details for Xetra

The following IP addresses in the respective IP subnets are assigned for gateways which are used for the Cash FIX LF interface (MIC: XETR) only. The FQDNs are to be used to access the gateways on encrypted ports. The designated active and standby gateways are also indicated.

Env.	Connection option	IP addresses / FQDN	IP subnets	Ports	Ports - encrypted
ıction	Side A (Standby)	185.102.253.1 / fixlf01a.production.vpn.xetra.com	185.102.253.0/27	40004	
Production	Side B (Active)	185.102.253.33 / fixlf01b.production.vpn.xetra.com	185.102.253.32/27	19024	19017
ation	Side A (Standby)	193.29.94.65 / fixlf01a.simulation.vpn.xetra.com	193.29.94.64/27		
Simulation	Side B (Active)	193.29.94.97 / fixlf01b.simulation.vpn.xetra.com	193.29.94.96/27	19524	19517

FQDNs to be used to access the gateways on encrypted ports:

Deutsche Börse Group	Deutsche Börse AG
N7 Network Access Guide	
	Version 2.1.9

#### 11.1.4.3 Cash T7 FIX LF Interface - Details for Xetra Vienna (incl. Partner Exchanges)

The FIX LF trading gateways are marketplace specific and therefore to gain access to the respective partner exchanges for Vienna (XVIE), Budapest (XBUD), Ljubljana (XLJU), Prague (XPRA), Zagreb (XZAG), Bulgaria (XBUL) and Malta (XMAL), the gateway assigned to the individual markets must be used e.g., is not possible to access the Vienna exchange (XVIE) via those FIX LF gateways which have been assigned to the Malta (XMAL) exchange.

IP addresses of the FIX LF gateways for the Partner Exchanges are listed in the table below. The FQDNs are to be used to access the gateways on encrypted ports.

Env.	Markets	Connection	IP addresses / FQDN	IP subnets	Ports	Ports –
		option				encrypted
	V5. II	Side A (Standby)	193.29.92.161 / fixlf21a.production.vpn.xetra.com	193.29.92.160/29		
	XBUL, XMAL		,		19024	19017
5	AIVIAL	Side B	193.29.92.169 /	193.29.92.168/29		
ıctic	(Active) fixlf21b.production.vpn.xetra.com					
Production	XVIE,	Side A	193.29.92.162 /			
ā	XBUD,	(Standby)	fixlf31a.production.vpn.xetra.com	193.29.92.160/29	19024	19017
	XLJU, XPRA,	Side B	193.29.92.170 /	193.29.92.168/29		
	XZAG	(Active)	fixlf31b.production.vpn.xetra.com			
		Side A	193.29.92.210 /	402.00.00.000/00		
	XBUL,	(Standby)	fixlf21a.simulation.vpn.xetra.com	193.29.92.208/29	19524	19517
_	XMAL	Side B	193.29.92.218 /	400 00 00 040/00	19524	
Simulation		(Active)	fixlf21b.simulation.vpn.xetra.com	193.29.92.216/29		
imu	XVIE,	Side A	193.29.92.209 /	102 20 02 208/20		
S	XBUD, XLJU,	(Active)	fixlf31a.emergency.vpn.xetra.com	193.29.92.208/29	19524	19517
	XPRA,	Side B	193.29.92.217 /	193.29.92.216/29	19024	19317
	XZAG	(Standby)	fixlf31b.simulation.vpn.xetra.com	193.29.92.210/29		

Please note: the use of the Market Place specific gateways will be mandatory with T7 Release 10.1

Deutsche Börse Group	Deutsche Börse AG
N7 Network Access Guide	
	Version 2.1.9

#### 11.1.4.4 Cash T7 FIX LF Interface - Details for Börse Frankfurt T7

The following IP addresses in the respective IP subnets are assigned for gateways which are used for the Börse Frankfurt T7 FIX LF interface. The FQDNs are to be used to access the gateways on encrypted ports. The designated active and standby gateways are also indicated.

Env.	Connection option	IP Addresses / FQDN	IP subnets	Ports	Ports – encrypted
ıction	Side A (Standby)	185.102.253.3 / fixlf11a.production.vpn.xetra.com	185.102.253.0/27	40004	40047
Production	Side B (Active)	185.102.253.35 / fixlf11b.production.vpn.xetra.com	185.102.253.32/27	16024	16017
ation	Side A (Active)	193.29.94.66 / fixlf11a.simulation.vpn.xetra.com	193.29.94.64/27		
Simulation	Side B (Standby)	193.29.94.98 / fixlf11b.simulation.vpn.xetra.com	193.29.94.96/27	16524	16517

#### 11.2 Cash T7 Broadcast Interfaces

Due to the use of PIM Sparse Mode and any source multicast using IGMPv2 a rendezvous point for each multicast feed is required. The rendezvous points are as follows:

Environment	Rendezvous point Service A	Rendezvous point Service B
Production	185.102.253.252	185.102.253.253
Simulation	193.29.94.252	193.29.94.253

In addition to messages containing functional content, technical heartbeat messages (also called technical beacon messages) are sent out periodically on every multicast address. The purpose of the technical heartbeat message is to keep routing trees alive, i.e. this message prevents routers from dropping multicast packages. Cash T7 RDI, Cash T7 MDI, Xetra T7 EMDI, and Cash T7 EOBI send the technical heartbeat messages on specific ports. The ports are listed in the table below.

Environment	Service A (Technical heartbeat)	Service B (Technical heartbeat)
Production (Xetra T7)	59086	59087
Production (Börse Frankfurt T7	56086	56087
Simulation (Xetra T7)	59586	59587
Simulation (Börse Frankfurt T7)	56586	56587

Deutsche Börse Group	Deutsche Börse AG
N7 Network Access Guide	
	Version 2.1.9

## 11.2.1 Cash T7 MDI (Market Data Interface)

Cash T7 MDI provides netted price-level aggregated market data. It is a flexible, transparent, UDP based interface which disseminates market data from Xetra T7 and Börse Frankfurt T7 to participants over a multicast network. The messaging protocol used by Cash T7 MDI is fully compliant to the FIX protocol version 5.0 SP2 and the interface conforms to the FAST (FIX Adapted for Streaming) protocol version 1.2 principles for efficient bandwidth utilization.

The interface provides participants with the information in form of data feeds. The data feeds match to multicast groups, participants can join to receive market data for certain product groups.

Cash T7 MDI data feeds are distributed in a "live-live" concept by disseminating two services, A and B. Both services are identical in terms of the information provided, but utilize different multicast groups. Only one service (A or B) is transmitted per leased line connection. Each service (A or B) is linked to the transmitting leased line. Service A is available on side A and service B is available on side B. An automatic failover of the respective service in case of a line failure is not possible.

Due to the inherent unreliable nature of the delivery mechanism of the UDP protocol, packets may be lost in transmission, arrive out of order or may be duplicated. Participants are advised to subscribe to both services simultaneously on different leased lines to reduce the possibility of data loss.

Deutsche Börse Group	Deutsche Börse AG
N7 Network Access Guide	
	Version 2.1.9

# 11.2.1.1 Cash T7 MDI - Details for Xetra T7

The following multicast group ranges and ports are used:

Env.	Description	Service A	Service B	Ports
.pc	Multicast groups	<b>XETR</b> 224.0.161.16 - 22	<b>XETR</b> 224.0.163.16 - 22	59000
Prod.	Source networks	185.102.253.128/28	185.102.253.144/28	
.υr	Multicast groups	<b>XETR</b> 224.0.164.80 - 87	<b>XETR</b> 224.0.165.80 - 87	59500
Simu.	Source networks	193.29.94.192/28	193.29.94.208/28	

# 11.2.1.2 Cash T7 MDI - Details for Partner Exchanges

Env.	Description	Service A	Service B	Ports
	Multicast groups	XBUL 224.0.161.48	XBUL 224.0.163.48	59000
		XMAL 224.0.161.50 - 51	XMAL 224.0.163.50 - 51	
		<b>XVIE</b> 224.0.161.32 - 36	<b>XVIE</b> 224.0.163.32 - 36	
<del>Ö</del>		XPRA 224.0.161.52 - 53	XPRA 224.0.163.52 - 53	
Prod.		<b>XBUD</b> 224.0.161.54 - 55	<b>XBUD</b> 224.0.163.54 - 55	
		<b>XLJU</b> 224.0.161.56 - 57	XLJU 224.0.163.56 - 57	
		<b>XZAG</b> 224.0.161.58 - 59	<b>XZAG</b> 224.0.163.58 - 59	
	Source networks	193.29.92.128/29	193.29.92.136/29	
	Multicast groups	XBUL 224.0.164.88	XBUL 224.0.165.88	59500
		XMAL 224.0.164.89	XMAL 224.0.165.89	
		XVIE 224.0.164.96 - 102	<b>XVIE</b> 224.0.165.96 - 102	
ä		XPRA 224.0.164.103 - 104	XPRA 224.0.165.103 - 104	
Simu.		<b>XBUD</b> 224.0.164.105 - 106	<b>XBUD</b> 224.0.165.105 - 106	
		<b>XLJU</b> 224.0.164.107	XLJU 224.0.165.107	
		XZAG 224.0.164.108	XZAG 224.0.165.108	
	Source networks	193.29.92.176/29	193.29.92.184/29	

Deutsche Börse Group	Deutsche Börse AG
N7 Network Access Guide	
	Version 2.1.9

#### 11.2.1.3 Cash T7 MDI - Details for Börse Frankfurt T7

The following multicast group ranges and ports are used:

En	ıv.	Description	Service A	Service B	Ports
3	Prod.	Multicast groups	XFRA 224.0.161.40 to 47	XFRA 224.0.163.40 to 47	56000
à	Ĭ	Source networks	185.102.253.128/28	185.102.253.144/28	
	nd.	Multicast groups	XFRA 224.0.164.112 - 119	XFRA 224.0.165.112 - 119	56500
i.	E N	Source networks	193.29.94.192/28	193.29.94.208/28	

## 11.2.2 Cash T7 EMDI (Enhanced Market Data Interface)

The Cash T7 EMDI provides un-netted price-level aggregated market data. Similar to Cash T7 MDI, it is UDP based and disseminates market data to participants over a multicast network for Xetra T7 only.

As the un-netted market data consumes considerably more bandwidth, the bandwidth requirements for Cash T7 EMDI are much higher than for Cash T7 MDI. The required bandwidth depends primarily on the products market data must be delivered for.

Similar to Cash T7 MDI, Cash T7 EMDI provides data feeds in a "live-live" concept by disseminating two services, A and B. Therefore, the same rules apply, as for Cash T7 MDI. Please note that in contrast to Cash T7 MDI, Cash T7 EMDI disseminates market data via service A for products configured on even partitions first and market data via service B for products on odd partitions first.

Cash T7 EMDI sends out technical heartbeat messages periodically on every multicast address to keep routing trees alive, similar to Cash T7 MDI. For details see there.

Deutsche Börse Group	Deutsche Börse AG	
N7 Network Access Guide		
	Version 2.1.9	

# 11.2.2.1 Cash T7 EMDI - Details for Xetra T7

The following multicast group ranges and ports are used:

Env.	Description	Service A	Service B	Ports
	Multicast groups	XETR 224.0.160.0 - 63	XETR 224.0.162.0 - 63	Snapshot:
ion				59000
luct				Incremental:
Production				59001
	Source networks	185.102.252.0/26	185.102.252.64/26	
	Multicast groups	XETR 224.0.164.0 - 27	XETR 224.0.165.0 - 27	Snapshot:
u				59500
Simulation				Incremental:
Sim				59501
<b>3</b> ,	Source networks	193.29.94.0/27	193.29.94.32/27	

# 11.2.2.2 Cash T7 EMDI - Details Partner Exchanges

Env.	Description	Service A	Service B	Ports
Production	Multicast groups	XBUL 224.0.160.112 - 113 XMAL 224.0.160.114 - 115 XVIE 224.0.160.64 - 95 XPRA 224.0.160.116 - 119 XBUD 224.0.160.120 - 123 XLJU 224.0.160.124 - 125 XZAG 224.0.160.126 - 127	XBUL 224.0.162.112 - 113 XMAL 224.0.162.114 - 115 XVIE 224.0.162.64 - 95 XPRA 224.0.162.116 - 119 XBUD 224.0.162.120 - 123 XLJU 224.0.162.124 - 125 XZAG 224.0.162.126 - 127	Snapshot: 59000 Incremental: 59001
Simulation	Source networks  Multicast groups	193.29.92.0/27  XBUL 224.0.164.28 – 29  XMAL 224.0.164.30 – 31  XVIE 224.0.164.32 - 45  XPRA 224.0.164.46 - 49  XBUD 224.0.164.50 - 53  XLJU 224.0.164.54 - 55  XZAG 224.0.164.56 - 57	193.29.92.32/27  XBUL 224.0.165.28 - 29  XMAL 224.0.165.30 - 31  XVIE 224.0.165.32 - 45  XPRA 224.0.165.46 - 49  XBUD 224.0.165.50 - 53  XLJU 224.0.165.54 - 55  XZAG 224.0.165.56 - 57	Snapshot: 59500 Incremental: 59501
	Source networks	193.29.92.64/27	193.29.92.96/27	

Deutsche Börse Group	Deutsche Börse AG	
N7 Network Access Guide		
	Version 2.1.9	

# 11.2.2.3 Cash T7 EMDI - Details for Börse Frankfurt T7

The Cash T7 EMDI interface is not provided for Börse Frankfurt T7

### 11.2.3 Cash T7 EOBI (Enhanced Order Book Interface)

Cash T7 EOBI provides the entire visible order book, by publishing information on each individual order and quote side, along with executions and state information in real-time and in an un-netted manner. The Cash T7 EOBI interface provides a high-detail, high-bandwidth alternative to recipients of the Xetra T7 EMDI interface.

In production, the Cash T7 EOBI interface is available exclusively via 10 Gbit/s connections.

In simulation, Cash T7 EOBI will be offered not only via 10 Gbit/s connections but can additionally be ordered on smaller leased line from non-proximity sites for testing and development purposes.

Similar to Cash T7 MDI, Cash T7 EOBI provides data feeds in a "live-live" concept by disseminating two services, A and B. Therefore, the same rules apply, as for Cash T7 MDI. Please note that in contrast to Cash T7 MDI, Cash T7 EOBI disseminates market data via service A for products configured on even partitions first and market data via service B for products on odd partitions first.

Cash T7 EOBI sends out technical heartbeat messages periodically on every multicast address to keep routing trees alive, similar to MDI. For details see there.

#### 11.2.3.1 Cash T7 EOBI - Details Xetra T7

Env.	Description	Service A	Service B	Ports
Production	Multicast groups	<b>XETR</b> 224.0.160.128 - 191	<b>XETR</b> 224.0.162.128 - 191	Snapshot: 59000 Incremental: 59001
	Source networks	185.102.252.0/26	185.102.252.64/26	
Simulation	Multicast groups	<b>XETR</b> 224.0.164.128 - 155	<b>XETR</b> 224.0.165.128 - 155	Snapshot: 59500 Incremental: 59501
S	Source networks	193.29.94.0/27	193.29.94.32/27	

Deutsche Börse Group	Deutsche Börse AG
N7 Network Access Guide	
	Version 2.1.9

# 11.2.3.2 Cash T7 EOBI - Details for Partner Exchanges

Env.	Description	Service A	Service B	Ports
Production	Multicast groups	XBUL 224.0.160.240 - 241 XMAL 224.0.160.242 - 243 XVIE 224.0.160.192 - 223 XPRA 224.0.160.244 - 247 XBUD 224.0.160.248 - 251 XLJU 224.0.160.252 - 253 XZAG 224.0.160.254 - 255	XBUL 224.0.162.240 - 241  XMAL 224.0.162.242 - 243  XVIE 224.0.162.192 - 223  XPRA 224.0.162.244 - 247  XBUD 224.0.162.248 - 251  XLJU 224.0.162. 252 - 253  XZAG 224.0.162.254 - 255	Snapshot: 59000 Incremental: 59001
	Source networks	193.29.92.0/27	193.29.92.32/27	
Simulation	Multicast groups	XBUL 224.0.164.156 - 157 XMAL 224.0.164.158 - 159 XVIE 224.0.164.160 - 173 XPRA 224.0.164.174 - 177 XBUD 224.0.164.178 - 181 XLJU 224.0.164.182 - 183 XZAG 224.0.164.184 - 185	XBUL 224.0.165.156 - 157 XMAL 224.0.165.158 - 159 XVIE 224.0.165.160 - 173 XPRA 224.0.165.174 - 177 XBUD 224.0.165.178 - 181 XLJU 224.0.165.182 - 183 XZAG 224.0.165.184 - 185	Snapshot: 59500 Incremental: 59501
	Source networks	193.29.92.64/27	193.29.92.96/27	

Deutsche Börse Group	Deutsche Börse AG	
N7 Network Access Guide		
	Version 2.1.9	

#### 11.2.3.3 Cash T7 EOBI - Details for Börse Frankfurt T7

The following multicast group ranges and ports are used:

Env.	Description	Service A	Service B	Ports
Production	Multicast groups	<b>XFRA</b> 224.0.160.224 - 239	<b>XFRA</b> 224.0.162.224 - 239	Snapshot: 56000 Incremental: 56001
_	Source networks	185.102.252.0/26	185.102.252.64/26	
Simulation	Multicast groups	<b>XFRA</b> 224.0.164.192 - 207	XFRA 224.0.165.192 - 207	Snapshot: 56500 Incremental: 56501
Ω	Source networks	193.29.94.0/27	193.29.94.32/27	

# 11.2.4 Cash T7 EMDS (Extended Market Data Service)

For the cash markets, the Cash T7 EMDS interface provides Ticker data and an All Trade Price (ATP) stream, which disseminates in real time all trade prices for the T7 cash markets (comparable to the ATP stream offered in Xetra EnBS).

Like Xetra T7 EMDI and Cash T7 MDI, it is UDP based and disseminates the respective data to participants over a multicast network.

Like Cash T7 MDI and Xetra T7 EMDI, the Cash T7 EMDS interface provides data feeds in a "live-live" concept by disseminating two services, A and B. Therefore, the same rules apply, as for Cash T7 MDI and Xetra T7 EMDI.

Deutsche Börse Group	Deutsche Börse AG	
N7 Network Access Guide		
	Version 2.1.9	

# 11.2.4.1 Cash T7 EMDS Details for Xetra T7

Env.	Description	Service A	Service B	Ports
ction	All Trade Prices (ATP)	<b>XETR</b> 224.0.161.64	<b>XETR</b> 224.0.163.64	59000 Replay: 59001
Production	Ticker feed	<b>XETR</b> 224.0.161.31	<b>XETR</b> 224.0.163.31	59000
	Source networks	185.102.253.128/28	185.102.253.144/28	
ation	All Trade Prices (ATP)	<b>XETR</b> 224.0.164.120	<b>XETR</b> 224.0.165.120	59500 (XETR) Replay: 59501 (XETR)
Simulation	Ticker feed	<b>XETR</b> 224.0.164.95	<b>XETR</b> 224.0.165.95	59500
	Source networks	193.29.94.192/28	193.29.94.208/28	

Deutsche Börse Group	Deutsche Börse AG	
N7 Network Access Guide		
	Version 2.1.9	

# 11.2.4.2 Cash T7 EMDS Details for Partner Exchanges

The following multicast groups and ports are used:

Env.	Description	Service A	Service B	Ports
Production	All Trade Prices (ATP)  Ticker feed	XBUL 224.0.161.76 XMAL 224.0.161.77 XVIE 224.0.161.68 XBUL 224.0.161.49 XVIE 224.0.161.39	XBUL 224.0.163.76 XMAL 224.0.163.77 XVIE 224.0.163.68 XBUL 224.0.163.49 XVIE 224.0.163.39	59000 Replay: 59001 59000
	Source networks	193.29.92.128/29	193.29.92.136/29	
Simulation	All Trade Prices (ATP)	XBUL 224.0.164.120 XMAL 224.0.164.120 XVIE 224.0.164.121	XBUL 224.0.165.120 XMAL 224.0.165.120 XVIE 224.0.165.121	59500 (XVIE) 59510 (XMAL) 59520 (XBUL) Replay: 59501 (XVIE) 59511 (XMAL) 59521 (XBUL)
	Ticker feed	XBUL 224.0.164.94 XVIE 224.0.164.111	<b>XBUL</b> 224.0.165.94 <b>XVIE</b> 224.0.165.111	59500
	Source networks	193.29.92.176/29	193.29.92.184/29	

# 11.2.4.3 Cash T7 EMDS Details for Börse Frankfurt T7

Env.	Description	Service A	Service B	Ports
Production	All Trade Prices (ATP)	XFRA 224.0.161.72-75	XFRA 224.0.163.72-75	56000 Replay: 56001
Pro	Source networks	185.102.253.128/28	185.102.253.144/28	
Simulation	All Trade Prices (ATP)	XFRA 224.0.164.122	XFRA 224.0.165.122	56500 Replay: 56501
Sin	Source networks	193.29.94.0/27	193.29.94.32/27	

Deutsche Börse Group	Deutsche Börse AG	
N7 Network Access Guide		
	Version 2.1.9	

### 11.2.5 Cash T7 RDI (Reference Data Interface)

T7 offers an interface dedicated to reference data, the Cash T7 RDI. Cash T7 RDI provides reference data for instruments that are available for trading on T7 and delivers data on a product and instrument level. Every tradable object is referenced by a unique identifier. In addition, the data delivered contains the technical configuration, e.g. multicast group and port combinations for both market data interfaces for all products and instruments.

Please note: The multicast group (address) and port combinations per product must be processed every day, as this assignment is subject to change on a daily basis.

Cash T7 RDI delivers reference data in message format. Similar to Xetra T7 EMDI, the interface is multicast based. As Cash T7 MDI and Xetra T7 EMDI, Cash T7 RDI provides data feeds in a "live-live" concept by disseminating two services, A and B. Therefore, the same rules apply, as for Cash T7 MDI and Xetra T7 EMDI.

Multicast groups and ports for the reference data feeds do not change during trading hours.

Cash T7 RDI sends out technical heartbeat messages periodically on every multicast address to keep routing trees alive, similar to Cash T7 MDI. For details see there.

Please note that the rendezvous points for the Cash T7 RDI multicast feeds are identical to those for the Cash T7 MDI, as listed in there.

#### 11.2.5.1 Cash T7 RDI Details for Xetra

Env.	Description	Service A	Service B	Ports
Production	Multicast groups	<b>XETR</b> 224.0.161.0	<b>XETR</b> 224.0.163.0	Snapshot: 59098 Incremental: 59099
	Source networks	185.102.253.128/28	185.102.253.144/28	
Simulation	Multicast groups	XETR 224.0.164.224	<b>XETR</b> 224.0.165.224	Snapshot: 59598 Incremental: 59599
U)	Source networks	193.29.94.192/28	193.29.94.208/28	

Deutsche Börse Group	Deutsche Börse AG	
N7 Network Access Guide		
	Version 2.1.9	

# 11.2.5.2 Cash T7 RDI Details for Partner Exchanges

The following multicast groups and ports are used:

Env.	Description	Service A	Service B	Ports
		XBUL 224.0.161.7	XBUL 224.0.163.7	
		XMAL 224.0.161.8	XMAL 224.0.163.8	
_		<b>XVIE</b> 224.0.161.1	XVIE 224.0.163.1	Snapshot:
Production	Multicast groups	XPRA 224.0.161.3	XPRA 224.0.163.3	59098
npc		<b>XBUD</b> 224.0.161.4	<b>XBUD</b> 224.0.163.4	Incremental:
Pre		<b>XLJU</b> 224.0.161.5	XLJU 224.0.163.5	59099
		<b>XZAG</b> 224.0.161.6	<b>XZAG</b> 224.0.163.6	
	Source networks	193.29.92.128/29	193.29.92.136/29	
	Multicast groups	XBUL 224.0.164.231	XBUL 224.0.165.231	
		XMAL 224.0.164.232	XMAL 224.0.165.232	
_		<b>XVIE</b> 224.0.164.225	XVIE 224.0.165.225	Snapshot:
tior		XPRA 224.0.164.227	XPRA 224.0.165.227	59598
Simulation		<b>XBUD</b> 224.0.164.228	<b>XBUD</b> 224.0.165.228	Incremental:
		XLJU 224.0.164.229	XLJU 224.0.165.229	59599
		<b>XZAG</b> 224.0.164.230	<b>XZAG</b> 224.0.165.230	
	Source networks	193.29.92.176/29	193.29.92.184/29	

# 11.2.5.3 Cash T7 RDI Details for Börse Frankfurt T7

Env.	Description	Service A	Service B	Ports
Production	Multicast groups	<b>XFRA</b> 224.0.161.9	XFRA 224.0.163.9	Snapshot: 56098 Incremental: 56099
Pro	Source networks	185.102.253.128/28	185.102.253.144/28	
Simulation	Multicast groups	XFRA 224.0.164.233	XFRA 224.0.165.233	Snapshot: 56598 Incremental: 56599
Sin	Source networks	193.29.94.192/28	193.29.94.208/28	

Deutsche Börse Group	Deutsche Börse AG
N7 Network Access Guide	
	Version 2.1.9

# 12. Network Usage Guidelines and List of IP Prefixes

# 12.1 Network Usage Guidelines

The guidelines provided in this section are examples for demonstration only and do not comprise an exhaustive list. Deutsche Börse monitors the correct usage of its network and will take appropriate measures where necessary if violations of the usage guidelines are detected.

#### 12.1.1 General considerations

To guarantee an orderly operation of the exchanges access network, the following usage guidelines are given and must be adhered to.

- Use network protocols in an orderly fashion, that do not for example systematically:
  - send corrupted ethernet frames
     (e.g. shortened packets, padded packets for packet length > 64 bytes),
  - use invalid checksums (Ethernet, tcp...),
  - fragment ip traffic or
  - send out of order or fragmented TCP packets
  - do not add ethernet trailers to ethernet frames on 10 Gbit access circuits like
     Metamako / Arista timestamp trailers.

### 12.1.2 Guidelines related to transaction data channels/order entry lines

- Only send messages necessary for orderly trading, that do not for example systematically:
  - Send packets not reaching the gateway (low ttl, wrong mac addresses etc.)
  - Send unnecessary packets (e.g. non ETI traffic on order entry lines not commanded by underlying network protocols on order entry lines)
- Only use the subnets that are assigned to the respective line, e.g. do not use same source IP addresses on different lines.
- Do not use vlan-tagging on 10 Gbit access circuits like 802.1Q, 802.1P or 802.1AD.
- There are two limits of how many Ethernet frames are allowed over any 10 Gbit/s order entry co-location cross connect. Those limits include all Ethernet frames irrespective of content and whether they are sent to the discard IP addresses (see chapter 12.3) or not.

Number of Ethernet Frames	Period
25000	Per second
300000	Per minute

Deutsche Börse Group	Deutsche Börse AG	
N7 Network Access Guide		
	Version 2.1.9	

#### 12.1.3 Guidelines related to market data

On market data lines only incoming IGMP traffic is expected and otherwise only link layer traffic which is mandatory for the connected device in the lowest required frequency.

To ensure the stability of the co-location infrastructure, the following generic limits are defined per 10 Gbit/s market data co-location cross connect:

- 60 unicast packets per minute and cross-connect
- 120 broadcast packets per minute and cross-connect
- 1800 multicast packets per minute and cross-connect out of which a maximum of 1500 packets are allowed for IGMP membership report (join) and 300 for any other packet which is sent as multicast

# **IGMP** Recommendations

The multicast services use IGMPv2 as defined in RFC2236. Our routers send general IGMP membership queries approximately every 120 seconds. Multicast receivers are expected to respond to those queries within the maximum response time sent in the membership query. If receivers do not respond, our routers will stop sending after 180 seconds.

Per market data line, multicast clients should not exceed message rates of:

- a) one IGMP membership report (join) every 120 seconds per multicast group; and physical port
- b) an overall limit of 250 IGMP membership reports (joins) per second

Deutsche Börse Group	Deutsche Börse AG
N7 Network Access Guide	
	Version 2.1.9

# 12.2 Market-data packet classification in the IP protocol layer

The EOBI market data feed utilizes packet classification in the IP protocol layer.

For this the DSCP (Differentiated Services) field in the IP header is used to signal that a market data packet contains potential trigger information. The DSCP based market-data packet classification is only available on 10 Gbit/s co-location connections.

The actual values for the DSCP field will be chosen from "Pool 2" of 16 codepoints reserved for experimental or local use (EXP/LU) as defined in RFC 2474, see also

https://www.iana.org/assignments/dscp-registry/dscp-registry.xhtml

Note, that there is still no true QoS (compare 3.2.6), but customers may choose to evaluate the DSCP flags set by Eurex and Xetra.

Deutsche Börse Group	Deutsche Börse AG	
N7 Network Access Guide		
	Version 2.1.9	

### 12.3 Discard IP addresses

All packets sent to the 172.16.0.0/16 network will be discarded by the first device in the T7 network. Packets sent to this network will therefore not reach any T7 gateway and do not count against any ETI session limit. They do count against the Ethernet frame limit by co-location line.

All packets, including packets sent to the discard IP address, shall be well-formed IP packets, i.e. all applicable protocols must be adhered to, checksums must be correct, and so on. See section 12.1.

Packets sent to the discard IP network may contain an arbitrary payload under those conditions There is one discard IP address per T7 PS gateway that will lead to the same IP header checksum as the gateway's actual IP address.

The list of IP header checksum neutral discard addresses is below.

#### Derivatives / Eurex (Production) - Side A

Partition-ID	Side	Role	Actual IP	Discard IP
1	Α	standby	193.29.91.141	172.16.112.154
2	Α	active	193.29.91.142	172.16.112.155
3	Α	standby	193.29.91.143	172.16.112.156
4	Α	active	193.29.91.144	172.16.112.157
5	Α	standby	193.29.91.145	172.16.112.158
6	Α	active	193.29.91.146	172.16.112.159
7	Α	standby	193.29.91.147	172.16.112.160
8	Α	active	193.29.91.148	172.16.112.161
9	Α	standby	193.29.91.149	172.16.112.162
10	Α	active	193.29.91.150	172.16.112.163
11	Α	standby	193.29.91.154	172.16.112.167
12	Α	active	193.29.91.153	172.16.112.166

Deutsche Börse Group	Deutsche Börse AG
N7 Network Access Guide	
	Version 2.1.9

## Derivatives / Eurex (Production) - Side B

Partition-ID	Side	Role	Actual IP	Discard IP
1	В	active	193.29.91.171	172.16.112.184
2	В	standby	193.29.91.172	172.16.112.185
3	В	active	193.29.91.173	172.16.112.186
4	В	standby	193.29.91.174	172.16.112.187
5	В	active	193.29.91.175	172.16.112.188
6	В	standby	193.29.91.176	172.16.112.189
7	В	active	193.29.91.177	172.16.112.190
8	В	standby	193.29.91.178	172.16.112.191
9	В	active	193.29.91.179	172.16.112.192
10	В	standby	193.29.91.180	172.16.112.193
11	В	active	193.29.91.184	172.16.112.197
12	В	standby	193.29.91.187	172.16.112.200

## Derivatives / Eurex (Simulation) - Side A

Partition-ID	Side	Role	Actual IP	Discard IP
1	Α	active	193.29.89.129	172.16.110.142
2	Α	active	193.29.89.130	172.16.110.143
3	Α	active	193.29.89.154	172.16.110.167
4	Α	active	193.29.89.155	172.16.110.168
5	Α	active	193.29.89.153	172.16.110.166

# Derivatives / Eurex (Simulation) - Side B

Partition-ID	Side	Role	Actual IP	Discard IP
1	В	standby	193.29.89.161	172.16.110.174
2	В	standby	193.29.89.162	172.16.110.175
3	В	standby	193.29.89.187	172.16.110.200
4	В	standby	193.29.89.186	172.16.110.199
5	В	standby	193.29.89.185	172.16.110.198

Deutsche Börse Group	Deutsche Börse AG
N7 Network Access Guide	
	Version 2.1.9

## Cash / Xetra (Production) - Side A

Partition-ID	Side	Role	Actual IP	Discard IP
50	Α	active	185.102.253.70	172.16.10.157
51	Α	standby	185.102.253.71	172.16.10.158
52	Α	active	185.102.253.72	172.16.10.159
53	Α	standby	185.102.253.73	172.16.10.160
54	Α	active	185.102.253.74	172.16.10.161
55	Α	standby	185.102.253.75	172.16.10.162
56	Α	active	185.102.253.76	172.16.10.163
57	Α	standby	185.102.253.77	172.16.10.164
58	Α	active	185.102.253.78	172.16.10.165
59	Α	standby	185.102.253.79	172.16.10.166
60	Α	active	185.102.253.80	172.16.10.167

## Cash / Xetra (Production) - Side B

Partition-ID	Side	Role	Actual IP	Discard IP
50	В	standby	185.102.253.110	172.16.10.197
51	В	active	185.102.253.111	172.16.10.198
52	В	standby	185.102.253.112	172.16.10.199
53	В	active	185.102.253.113	172.16.10.200
54	В	standby	185.102.253.114	172.16.10.201
55	В	active	185.102.253.115	172.16.10.202
56	В	standby	185.102.253.116	172.16.10.203
57	В	active	185.102.253.117	172.16.10.204
58	В	standby	185.102.253.118	172.16.10.205
59	В	active	185.102.253.119	172.16.10.206
60	В	standby	185.102.253.120	172.16.10.207

Deutsche Börse Group	
N7 Network Access Guide	

Deutsche	Börse	AG
Deutsche	DOISE	$\neg$

Version 2.1.9

## Cash / Xetra (Simulation) - Side A

Partition-ID	Side	Role	Actual IP	Discard IP
30	А	active	193.29.94.130	172.16.115.143
31	А	active	193.29.94.129	172.16.115.142
32	А	active	193.29.94.131	172.16.115.144
33	Α	active	193.29.94.132	172.16.115.145
34	Α	active	193.29.94.133	172.16.115.146

## Cash / Xetra (Simulation) - Side B

Partition-ID	Side	Role	Actual IP	Discard IP
30	В	standby	193.29.89.162	172.16.110.175
31	В	standby	193.29.89.161	172.16.110.174
32	В	standby	193.29.89.163	172.16.110.176
33	В	standby	193.29.89.164	172.16.110.177
34	В	standby	193.29.89.165	172.16.110.178

# Vienna (Production)

Partition-ID	Side	Role	Actual IP	Discard IP
80	В	active	193.29.92.153	172.16.113.166
80	А	standby	193.29.92.145	172.16.113.158

## Vienna (Simulation)

Partition-ID	Side	Role	Actual IP	Discard IP
81	Α	active	193.29.92.193	172.16.113.206
81	В	standby	193.29.92.201	172.16.113.214

Deutsche Börse Group	Deutsche Börse AG	
N7 Network Access Guide		
	Version 2.1.9	

## 12.4 List of IP prefixes

IP prefixes (source IP networks, rendezvous points, etc.) are described in this document within the chapters of the respective interfaces. The following list merges all the IP prefixes relevant for leased line connections and advertised over both sides.

IP prefix	Description	
Eurex ETI		
193.29.91.128/27	IP subnet of Eurex ETI PS trading gateways, production, side A	
193.29.91.64/27	IP subnet of Eurex ETI trading gateways, production, side A	
193.29.89.128/27	IP subnet of Eurex ETI PS trading gateways, simulation, side A	
193.29.89.64/27	IP subnet of Eurex ETI trading gateways, simulation, side A	
193.29.91.160/27	IP subnet of Eurex ETI PS trading gateways, production, side B	
193.29.91.96/27	IP subnet of Eurex ETI trading gateways, production, side B	
193.29.89.160/27	IP subnet of Eurex ETI PS trading gateways, simulation, side B	
193.29.89.96/27	IP subnet of Eurex ETI trading and gateways, simulation, side B	
Eurex FIX Gateway	y	
90.150.253.0/24	IP subnet of Eurex FIX Gateways, production and simulation, side A	
90.151.253.0/24	IP subnet of Eurex FIX Gateways, production and simulation, side B	
Rendezvous point	s for Eurex MDI, Eurex EMDI, EUREX EOBI and Eurex RDI	
193.29.91.252/32	Rendezvous point for service A, production	
193.29.91.253/32	Rendezvous point for service B, production	
193.29.89.252/32	Rendezvous point for service A, simulation	
193.29.89.253/32	Rendezvous point for service B, simulation	
Eurex MDI, Eurex Extended Market Data Service and Eurex RDI		
193.29.91.192/28	IP source network for service A, production	
193.29.91.208/28	IP source network for service B, production	
193.29.89.192/28	IP source network for service A, simulation	
193.29.89.208/28	IP source network for service B, simulation	

Deutsche Börse Group	Deutsche Börse AG	
N7 Network Access Guide		
	Version 2.1.9	

IP prefix	Description	
Eurex EMDI		
193.29.91.0/27	IP source network for service A, production	
193.29.91.32/27	IP source network for service B, production	
193.29.89.0/27	IP source network for service A, simulation	
193.29.89.32/27	IP source network for service B, simulation	
Eurex EOBI		
193.29.88.64/27	IP source network for service A, production	
193.29.88.96/27	IP source network for service B, production	
193.29.89.0/27	IP source network for service A, simulation	
193.29.89.32/27	IP source network for service B, simulation	
Eurex Trader GUI	and Eurex Admin GUI	
193.29.93.160/28	IP subnet of Java Web Start server, production and simulation	
193.29.91.224/28	IP subnet of Eurex proxy servers, production, side A	
193.29.93.224/28	IP subnet of Eurex proxy servers, production, side B	
193.29.89.224/28	IP subnet of Eurex proxy servers, simulation, side A	
193.29.95.224/28	IP subnet of Eurex proxy servers, simulation, side B	
Eurex Clearing GU	Jis	
193.29.93.160/28	C7 Derivatives Clearing GUI, EurexOTC Clear GUI, EurexOTC Clear Margin Calculator and Securities Clearing GUI via leased line	
Eurex Clearing FpML Interface		
90.162.253.0/24	IP subnet, production and simulation	
Eurex Clearing FIXML Interface		
90.162.253.0/24	IP subnet, production and simulation	
EurexOTC Clear Margin Calculator API		

Deutsche Börse Group	Deutsche Börse AG	
N7 Network Access Guide		
	Version 2.1.9	

IP prefix	Description	
90.164.253.0/24	IP subnet, production and simulation	
Enhanced Risk Solution		
90.164.253.0/24	IP subnet, production and simulation	
Common Report Engine		
193.29.90.64/27	IP subnet, side A	
193.29.90.96/27	IP subnet, side B	
Eurex Repo's F7 Trading GUI		
193.29.95.208/28	IP subnet, production and simulation	
Eurex Repo's F7 API		
193.29.95.208/28	IP subnet, production and simulation	

IP prefix	Description	
Cash Market ETI (XETR)		
185.102.253.64/27	IP subnet of Xetra ETI PS trading gateways, production, side A	
185.102.253.0/27	IP subnet of Xetra ETI trading gateways, production, side A	
193.29.94.128/27	IP subnet of Xetra ETI PS trading gateways, simulation, side A	
193.29.94.64/27	IP subnet of Xetra ETI trading and gateways, simulation, side A	
185.102.253.96/27	IP subnet of Xetra ETI PS trading gateways, production, side B	
185.102.253.32/27	IP subnet of Xetra ETI trading and gateways, production, side B	
193.29.94.160/27	IP subnet of Xetra ETI PS trading gateways, simulation, side B	
193.29.94.96/27	IP subnet of Xetra ETI trading and gateways, simulation, side B	
Cash Market FIX Gateway (XETR)		
90.152.253.0/24	IP subnet of Xetra FIX Gateways, production and simulation, side A	
90.153.253.0/24	IP subnet of Xetra FIX Gateways, production and simulation, side B	
Rendezvous points for Cash Market MDI, EMDI, EOBI and RDI (XETR)		

Deutsche Börse Group	Deutsche Börse AG	
N7 Network Access Guide		
	Version 2.1.9	

IP prefix	Description	
185.102.253.252	Rendezvous point for service A, production	
185.102.253.253	Rendezvous point for service B, production	
193.29.94.252	Rendezvous point for service A, simulation	
193.29.94.253	Rendezvous point for service B, simulation	
Cash Market MDI, E	xtended Market Data Service and RDI (XETR)	
185.102.253.128/28	IP source network for service A, production	
185.102.253.144/28	IP source network for service B, production	
193.29.94.192/28	IP source network for service A, simulation	
193.29.94.208/28	IP source network for service B, simulation	
Cash Market EMDI (	XETR)	
185.102.252.0/26	IP source network for service A, production	
185.102.252.64/26	IP source network for service B, production	
193.29.94.0/27	IP source network for service A, simulation	
193.29.94.32/27	IP source network for service B, simulation	
Cash Market EOBI (XETR)		
185.102.252.0/26	IP source network for service A, production	
185.102.252.64/26	IP source network for service B, production	
193.29.94.0/27	IP source network for service A, simulation	
193.29.94.32/27	IP source network for service B, simulation	

Cash Market Trader GUI, Admin GUI and Clearer GUI (XETR)		
193.29.93.160/28	IP subnet of Java Web Start server, production and simulation	
185.102.253.160/28	IP subnet of Xetra proxy servers, production, side A	
185.102.253.176/28	IP subnet of Xetra proxy servers, production, side B	
193.29.94.224/29	IP subnet of Xetra proxy servers, simulation, side A	

Deutsche Börse Group	Deutsche Börse AG
N7 Network Access Guide	
	Version 2.1.9

IP prefix	Description		
Cash Market ETI (Börse Frankfurt)			
185.102.253.0/27	IP subnet of Xetra ETI trading gateways, production, side A		
193.29.94.64/27	IP subnet of Xetra ETI trading gateways, simulation, side A		
185.102.253.32/27	IP subnet of Börse Frankfurt ETI trading gateways, production, side B		
193.29.94.96/27	IP subnet of Börse Frankfurt ETI trading gateways, simulation, side B		
Börse Frankfurt FIX Gateway (Börse Frankfurt)			
90.152.253.0/24	IP subnet of FIX Gateways, production and simulation, side A		
90.153.253.0/24	IP subnet of FIX Gateways, production and simulation, side B		
Cash Market Rendezvous points for MDI, EOBI and RDI (Börse Frankfurt)			
185.102.253.252	Rendezvous point for service A, production		
185.102.253.253	Rendezvous point for service B, production		
193.29.94.252	Rendezvous point for service A, simulation		
193.29.94.253	Rendezvous point for service B, simulation		
Cash Market MDI, E	xtended Market Data Service and RDI (Börse Frankfurt)		
185.102.253.128/28	IP source network for service A, production		
185.102.253.144/28	IP source network for service B, production		
193.29.94.192/28	IP source network for service A, simulation		
193.29.94.208/28	IP source network for service B, simulation		
Cash Market EOBI (Börse Frankfurt)			
185.102.252.0/26	IP source network for service A, production		
185.102.252.64/26	IP source network for service B, production		
193.29.94.0/27	IP source network for service A, simulation		
193.29.94.32/27	IP source network for service B, simulation		

Deutsche Börse Group	Deutsche Börse AG
N7 Network Access Guide	
	Version 2.1.9

IP prefix	Description		
Cash Market Trader GUI, Admin GUI and Clearer GUI (Börse Frankfurt)			
193.29.93.160/28	IP subnet of Java Web Start server, production and simulation		
185.102.253.160/28	IP subnet of proxy servers, production, side A		
185.102.253.176/28	IP subnet of proxy servers, production, side B		
193.29.94.224/29	IP subnet of proxy servers, simulation, side A		
193.29.94.232/29	IP subnet of proxy servers, simulation, side B		

Deutsche Börse Group	Deutsche Börse AG
N7 Network Access Guide	
	Version 2.1.9

# 13. Change log

The change log serves as a record of the latest major changes.

No	Date	Chapter, page	Change
1.0	18 July 2012	-	Creation of document
2.0.0	27.08.2013	General	Changed new trading architecture to T7
		General	Added C7
		General	Addition of EOBI
		General	Updated for T7 release 2.0
2.0.31	13.03.2018	Title only	Adjusted for T7 6.1
		6.1.1.1	Removal of the HF gateways for Eurex T7
		6.1.1.2	Removal of the HF gateways for Eurex T7/FX
		6.2.3.2	Correction of the Service B multicast addresses for simulation.
		9.1.1	Removal of the HF gateways for Xetra T7
2.0.32	25.05.2018	1.5.2	With the introduction of PS gateways, last mile redundancy exists for 10Gb CoLo connections. Last mile redundancy also exists for iAccess. Adjusted chapter 1.5.2 to reflect this.
		6.1.1.2	Corrected the port for the PS Gateways and the IP addresses for the LF & CGW (Prod)
		6.2.3.1	Added additional address ranges for T7 EOBI production
		7	Updated IP addresses of the Common Report Engine (as of Circular 3/2018)
		10.4	Corrected subnet for Eurex T7 GUI, leased line, B-side
2.0.33	25.06.2018	6.1.1.2	Added "active" and "standby" PS GWs for Prod.
		6.2	Corrected technical heartbeat port for T7/FX simulation (Side B)
		6.2.2.1	Corrected the ranges for EMDI production
		6.2.3.1	Modified boundaries to reflect the FX Options on T7/FX
		6.2.3.2	Modified boundaries to reflect the FX Options on T7/FX
		6.2.4.1	Updated the table for simulation

Deutsche Börse Group	Deutsche Börse AG
N7 Network Access Guide	
	Version 2.1.9

(changed from 80 to 8089)  2.0.35 02.10.2018 6.1.1.2 Corrected T7/FX gateway IPs for Prod.  2.0.36 08.10.2018 6.1.1, Updated ETI session connection procedure for removal of 9.1.1 the Connection Gateways with T7 7.0  2.0.37 28.10.2018 6.1.1.2 Corrected T7/FX gateway IPs for Prod.  2.0.38 01.12.2018 6.1.1.1 Removed Low Frequency Gateways L05 and L06 with T7 7.0  2.0.39 04.01.2019 6.1.1.1 Corrected active/standby PS gateways for simulation and added the IP addresses for Partition 3 6.2.3.1 Extended the range of the potential EOBI multicast				
Gateways L05/L06 in Q4/2018  9.1.2 Corrected the port for T7 Clearer GUI, leased line access (changed from 80 to 8089)  2.0.35 02.10.2018 6.1.1.2 Corrected T7/FX gateway IPs for Prod.  2.0.36 08.10.2018 6.1.1, Updated ETI session connection procedure for removal of 9.1.1 the Connection Gateways with T7 7 .0  2.0.37 28.10.2018 6.1.1.2 Corrected T7/FX gateway IPs for Prod.  2.0.38 01.12.2018 6.1.1.1 Removed Low Frequency Gateways L05 and L06 with T7 7.0  2.0.39 04.01.2019 6.1.1.1 Corrected active/standby PS gateways for simulation and added the IP addresses for Partition 3 6.2.3.1 Extended the range of the potential EOBI multicast	2.0.34	04.09.2018	2.6	Addition of a chapter on 'Network Usage Guidelines'
(changed from 80 to 8089)  2.0.35 02.10.2018 6.1.1.2 Corrected T7/FX gateway IPs for Prod.  2.0.36 08.10.2018 6.1.1, Updated ETI session connection procedure for removal of 9.1.1 the Connection Gateways with T7 7.0  2.0.37 28.10.2018 6.1.1.2 Corrected T7/FX gateway IPs for Prod.  2.0.38 01.12.2018 6.1.1.1 Removed Low Frequency Gateways L05 and L06 with T7 7.0  2.0.39 04.01.2019 6.1.1.1 Corrected active/standby PS gateways for simulation and added the IP addresses for Partition 3 6.2.3.1 Extended the range of the potential EOBI multicast			6.1.1	
2.0.36 08.10.2018 6.1.1, Updated ETI session connection procedure for removal of 9.1.1 the Connection Gateways with T7 7.0  2.0.37 28.10.2018 6.1.1.2 Corrected T7/FX gateway IPs for Prod.  2.0.38 01.12.2018 6.1.1.1 Removed Low Frequency Gateways L05 and L06 with T7 7.0  2.0.39 04.01.2019 6.1.1.1 Corrected active/standby PS gateways for simulation and added the IP addresses for Partition 3 6.2.3.1 Extended the range of the potential EOBI multicast			9.1.2	Corrected the port for T7 Clearer GUI, leased line access (changed from 80 to 8089)
9.1.1 the Connection Gateways with T7 7.0  2.0.37 28.10.2018 6.1.1.2 Corrected T7/FX gateway IPs for Prod.  2.0.38 01.12.2018 6.1.1.1 Removed Low Frequency Gateways L05 and L06 with T7 7.0  2.0.39 04.01.2019 6.1.1.1 Corrected active/standby PS gateways for simulation and added the IP addresses for Partition 3 6.2.3.1 Extended the range of the potential EOBI multicast	2.0.35	02.10.2018	6.1.1.2	Corrected T7/FX gateway IPs for Prod.
2.0.38 01.12.2018 6.1.1.1 Removed Low Frequency Gateways L05 and L06 with T7 7.0  2.0.39 04.01.2019 6.1.1.1 Corrected active/standby PS gateways for simulation and added the IP addresses for Partition 3 6.2.3.1 Extended the range of the potential EOBI multicast	2.0.36	08.10.2018		Updated ETI session connection procedure for removal of the Connection Gateways with T7 7 .0
7.0  2.0.39 04.01.2019  6.1.1.1 Corrected active/standby PS gateways for simulation and added the IP addresses for Partition 3  6.2.3.1 Extended the range of the potential EOBI multicast	2.0.37	28.10.2018	6.1.1.2	Corrected T7/FX gateway IPs for Prod.
added the IP addresses for Partition 3  6.2.3.1 Extended the range of the potential EOBI multicast	2.0.38	01.12.2018	6.1.1.1	Removed Low Frequency Gateways L05 and L06 with T7 7.0
	2.0.39	04.01.2019	6.1.1.1	Corrected active/standby PS gateways for simulation and added the IP addresses for Partition 3
addlesses for 224.0.23.X / 224.0.30.X			6.2.3.1	Extended the range of the potential EOBI multicast addresses for 224.0.29.x / 224.0.30.x
2.0.40 22.01.2019 6.2.3 Corrected multicast address for T7/FX EOBI, FX Options Incremental on side B	2.0.40	22.01.2019	6.2.3	
2.6 Update to the Network Usage Guidelines			2.6	Update to the Network Usage Guidelines
2.0.41 14.02.2019 9.1.2 Deleted entries for Xetra Dublin T7	2.0.41	14.02.2019	9.1.2	Deleted entries for Xetra Dublin T7
9.2. Update of Xetra T7 broadcast interfaces due to new Partner Exchanges			9.2.	
2.0.42 20.03.2019 6.1.1 Updated for release 7.1 (Connection Gateways no longer available in backward compatibility mode)	2.0.42	20.03.2019		Updated for release 7.1 (Connection Gateways no longer available in backward compatibility mode)
9.1.2 Inclusion of the GUI links for Partner Exchanges			9.1.2	Inclusion of the GUI links for Partner Exchanges
2.0.43 19.06.2019 6.1.1 Deletion of multicast addresses of Connection Gateways	2.0.43	19.06.2019	6.1.1	Deletion of multicast addresses of Connection Gateways
9.1.1			9.1.1	
2.0.44 15.07.2019 6.1.2 Removal of outdated GUI Crypto Proxies	2.0.44	15.07.2019	6.1.2	Removal of outdated GUI Crypto Proxies
9.1.1 Addition of new PS Gateway for Xetra partitions 30/31			9.1.1	••
2.0.45 16.07.2019 All Updated for T7 8.0.	2.0.45	16.07.2019	All	Updated for T7 8.0.
3.2.4 Updated iAccess description for BGP WAN			3.2.4	Updated iAccess description for BGP WAN
6.1.3 Added FIX Gateway for T7/FX Simu.			6.1.3	Added FIX Gateway for T7/FX Simu.

Deutsche Börse Group	Deutsche Börse AG
N7 Network Access Guide	
	Version 2.1.9

ral Update of the document to include additional information relating to the T7 instance for Börse Frankfurt (XFRA)
Added information about the new alternative way to launch T7 GUIs: T7 GUI Launcher
Updated multicast range for Börse Frankfurt (XFRA)     Simulation
Updated TCP/IP ports for Börse Frankfurt (XFRA) GUIs
Added FIX Gateway for T7/FX Prod.
Updated PKI IP address for pkiclient.exe tool
3 Updated Cash T7 EMDS Details for Börse Frankfurt T7
.2 Added Börse Frankfurt Simulation GW IPs and Simu multicast address ranges
Addition of the IP prefixes for Börse Frankfurt
Correction of the Side A/B for the L05X and L06X ETI Gateways
<ul><li>3, Extend address ranges for T7 Börse Frankfurt simulation</li></ul>
Added details for DSCP field usage, discard IP addresses and Ethernet frame limit per line.
Moved chapter 2.6 to 10.1.
Re-organized Appendix chapter
Formatting error fixed in table
Corrected T7 Börse Frankfurt Simulation Crypto Proxy IP addresses
.3, 8 Added a more detailed description of asymmetrical routing on dual leased line installations
Removed a duplicated paragraph.
2 Inclusion of EOBI for EEX
Addition of Buy-In Agent Service
Undeted for T7 Delegae 0.0
Updated for T7 Release 9.0
Added CRE area definition (A & B)

Deutsche Börse Group	Deutsche Börse AG	
N7 Network Access Guide		
	Version 2.1.9	

22.09.2020	6.1.1.1	Removal of the Simulation derivatives LF Gateways L05, L06, L07, L08
	10.2.4.3	Correct of source networks for XFRA EMDS simulation
	11.1.5	Inclusion of IGMP Guidelines
05.02.2021	4.1, 5.1	Clean up of MIC channel diagrams
	6.1.4, 10.1.3.1, 10.1.3.2, 10.1.3.3	Added T7 FIX LF Interface IP addresses / ports
27.04.2021	All	Removal of the T7/FX environments
	6.1.1.1	Added ETI IP addresses for Eurex Partition 11
	6.1.4	Enhanced the description of the Eurex FIX LF interface
	6.2.2.1	Updated MC addresses ranges for EMDI
	6.2.3.1	Updated MC addresses ranges for EOBI
	6.3	Updated the website links / interface descriptions
	10.1.4	Enhanced the description of the Cash FIX LF interface
08.10.2021	.1, 1.4, 1.5	Update of the interface Landscape diagrams to include FIX LF
	6.1.4	Enhanced the description of the Eurex FIX LF interface to reflect the changed startup behavior introduced with T7 Release 10.0
	8	Added Chapter 8 – Common Upload Engine
	11.1.4	Enhanced the description of the Cash FIX LF interface to reflect the changed startup behavior introduced with T7 Release 10.0
	11.1.1.2	Addition of PS Gateways details for XVIE
	11.2.1.2	Updated source networks details for Partner Exchanges
	11.2.2.2	Updated source networks details for Partner Exchanges
	11.2.3.2	Updated source networks details for Partner Exchanges
	11.2.4.2	Updated source networks details for Partner Exchanges
	11.2.5.2	Updated source networks details for Partner Exchanges
29.11.2021	6.1.1	Addition of the PS gateway IP addresses for partition 4&5
		A 1 191
	11.1.1	Addition of the PS gateway IP addresses for partition 32, 33 & 34
	27.04.2021	11.1.5  05.02.2021 4.1, 5.1 6.1.4, 10.1.3.2, 10.1.3.3  27.04.2021 All 6.1.1.1 6.1.4 6.2.2.1 6.2.3.1 6.3 10.1.4  08.10.2021 .1, 1.4, 1.5 6.1.4  8 11.1.4  11.1.2 11.2.1.2 11.2.2.2 11.2.3.2 11.2.4.2 11.2.5.2

Deutsche Börse Group	Deutsche Börse AG	
N7 Network Access Guide		
	Version 2.1.9	

2.1.2	02.12.2021	12.1.3	Addition of Vienna discard IP addresses
2.1.3	07.12.2021	6.1.1	Addition of the PS gateway IP addresses for partition 12
		11.1.1	Addition of the PS gateway IP addresses for partition 60
		11.1.1.2	Corrected IP subnets / network sides for active & standby PS Trading Gateways for XVIE (Production)
2.1.4 15.02.2022	11.1.1.2	Updated the Partition IDs for XVIE Simulation and Production	
		Added Market Place specific gateways for Partner Exchanges	
	11.1.4.1	Made changes to reflect marketplace specific FIX LF gateways for XETR	
	11.1.4.2	Added details of FIX LF Gateways for marketplace specific gateways for partner exchanges	
	12.1.1	Update of General Considerations	
	12.1.3	Swap the "A" and "B" side of the active/standby PS gateways for Vienna Production	
		Updated Discard-IPs for the new partitions in Simulation and Production	
2.1.5	23.02.2022	6.1.2.1 11.1.2	Updated T7 GUI Landing Page URLs, FQDNs and IPs
2.1.6	15.03.2022	6.1.4.1	Inclusion of the FIX LF payload encryption information
		6.1.4.2	Added FIX LF encrypted listen port numbers
		11.1.4.1	Inclusion of the FIX LF payload encryption information
	11.1.4.2	Added FIX LF encrypted listen port numbers	
	11.1.4.3	Added FIX LF encrypted listen port numbers	
		11.1.4.4	Added FIX LF encrypted listen port numbers
2.1.7 27	27.04.2022	6.1.2.1 6.1.2.2 11.1.2	Added FQDN (hostname) / IP address pairs for T7 GUI CryptoProxies
		11.1.4.3	Corrected Active/Standby Gateways
2.1.8	05.05.2022	11.1.4.3	Updated encrypted port numbers
2.1.9	09.06.2022	12	Restructuring of the information in Chapter 12